

Men's Basketball Game Notes

Contact: AARON LEAVITT Aaron.Leavitt@valpo.edu

Office: 219.464.6953 Cell: 219.476.6680 www.valpoathletics.com

Valpo Sports Media Relations Athletics-Recreation Center 1009 Union Street Valparaiso IN 46383

2012-13 Schedule and Results

2012-	13 Schedule allu r	veanira
Date	- FP	Time/Result
Oct. 27	St. Joseph's (Ind.) [exhibition]	W 90-62
Nov. 3	Robert Morris (Ill.) [exhibition	n] W 92-64
Nov. 9	Georgia Southern	W 85-54
Nov. 13	Northern Illinois	W 69-46
Nov. 15	at Nebraska!	L 50-48
Nov. 18	at Kent State!	W 88-83 (ot)
Nov. 23	Chicago State!	W 67-46
Nov. 24	Bethune-Cookman!	W 77-64
Dec. 2	at Saint Louis	L 62-49
Dec. 5	IPFW	W 63-52
Dec. 8	at #18/20 New Mexico	L 65-52
Dec. 15	at Missouri State	W 62-54
Dec. 17	at Oakland	L 70-68
Dec. 20	IUPUI	W 89-69
Dec. 22	Purdue Calumet	W 79-51
Dec. 29	at Murray State	W 66-64
Jan. 2	Loyola *	L 63-54
Jan. 4	Cleveland State *	W 74-50
Jan. 9	at UIC *	W 75-70
Jan. 12	at Milwaukee *	1 p.m.
Jan. 17	at Detroit *	6 p.m.
Jan. 19	Wright State *	7:05 p.m.
Jan. 23	Green Bay *	7:05 p.m.
Jan. 30	at Youngstown State *	6:05 p.m.
Feb. 1	Milwaukee *	TBD
Feb. 5	UIC *	7:05 p.m.
Feb. 9	at Cleveland State *	TBD
Feb. 12	at Wright State *	6 p.m.
Feb. 16	Detroit *	5 p.m.
Feb. 19	at Loyola *	7 p.m.
Feb. 23	TBA (Sears BracketBusters)	TBD
Feb. 26	Youngstown State *	7:05 p.m.
Mar. 2	at Green Bay *	2 p.m.
Mar. 5-12	Horizon League Championship	
	(campus sites)	

All times Central.

Home games in bold and played at Athletics-Recreation Center.

! – Joe Cipriano Nebraska Classic (campus sites) * - indicates Horizon League game

Valparaiso (12-5, 2-1 Horizon)

Game #18: Saturday, Jan. 12 - 1 p.m. at Milwaukee (4-12, 0-2 Horizon) Klotsche Center (3,400) - Milwaukee, Wis.

Next Up in Crusader Basketball: Winners of five of its last six games, the Valparaiso men's basketball team continues a three-game stretch of road contests Saturday afternoon at Milwaukee in the Horizon League Network Game of the Week.

Last Time Out: In a game of runs Wednesday night in Chicago, Ill., it was Valparaiso which came up with the biggest spurt, scoring six straight points in a 90-second stretch late to take a six-point lead, enough to propel the Crusaders to a 75-70 victory over UIC. Ryan Broekhoff made it two straight doubledoubles, leading Valpo with a 21-point, 10-rebound effort.

Following the Crusaders: *Radio* - Valpo Sports Radio Network - WAKE (1500 AM, Valparaiso), WEFM (95.9 FM, Michigan City), WJOB (1230 AM, Hammond) - Todd Ickow (PxP) and Travis Lucian (Color)

Television/Video - The HLN Game of the Week, with Will Haskett (PxP) and Joel Cornette (Color), will be tape-delayed locally on Comcast SportsNet Chicago at 3 p.m. It can be seen live on satellite on Sports Time Ohio. It will also be available online, both through the Horizon League Network and ESPN3.com.

Links for the live audio and video, as well as live stats, will be available through ValpoAthletics.com.

Head Coach Bryce Drew: Bryce Drew returns for his second season at the helm of the Valparaiso men's basketball program in 2012-2013 after leading the Crusaders to the Horizon League regular season title in his first year as head coach. Drew was named the Horizon League Coach of the Year after guiding Valpo to a 22-win campaign, including a 14-4 mark within the league to capture the title by two games. Drew ascended to the head coaching position on May 17, 2011 after spending six seasons as an assistant and associate head coach with the Crusaders.

Series Notes: The Crusaders hold a slight 12-11 advantage in the all-time series against Milwaukee, but the Panthers are 6-5 against Valpo since the Crusaders joined the Horizon League. The two squads each won on the road last year in the season series. In all, six of the teams' 11 meetings since Valpo joined the league have been decided by three points or fewer.



@ValpoBasketball
#ValpoGameday
#GoValpo



Valpo Men's Basketball



Men's Basketball Game Notes

Contact: AARON LEAVITT Aaron.Leavitt@valpo.edu Office: 219.464.6953 Cell: 219.476.6680 www.valpoathletics.com

Valpo Sports Media Relations Athletics-Recreation Center 1009 Union Street Valparaiso IN 46383

@ValpoBasketball...

...and the @HorizonLeague

- @ValpoBasketball has been picked to win the @HorizonLeague regular season title.
- The Crusaders received 40 of the 44 first-place votes in the #HLMBB preseason poll.
- This marks the first season since 2002-03 (Mid-Con) that @ValpoBasketball has been preseason league favorites.
- The Crusaders were the only team to place two players on the #HLMBB preseason First Team All-League as well.

...nationally

- @ValpoBasketball has also been tabbed the preseason @HorizonLeague favorite by @CBSSports and @AthlonSports, among others.
- The Crusaders were ranked seventh in the preseason Mid-Major Power Rankings by NBC Sports College Basketball Talk (@CBTonNBC).
- @ValpoBasketball is currently ranked 14th in the Mid-Major Top 25 poll, voted on by mid-major coaches and produced by @CollegeInsider.
- @ValpoBasketball earned 3 points in the preseason @AP_Top25 poll.
- The Crusaders had not received votes in a national poll since a 4-week stretch near the end of the 2010-11 season in the coaches poll.

...looking back at last year

- @ValpoBasketball claimed its first @HorizonLeague regular season title in 2011-12, winning the crown by two games.
- The Crusaders earned the right to host the #HLMBB postseason tournament by winning the regular season and advanced to the championship game.
- @ValpoBasketball played at Miami in the first round of the postseason NIT, the Crusaders' 11th postseason trip in the last 17 years.
- The Crusaders won 22 games overall in 2011-12, their 12th 20win season in the last 19 years.
- @ValpoBasketball boasted the #HLMBB Coach of the Year (Drew), Player of the Year (Broekhoff) and a second First Team selection (Van Wijk).

...looking ahead

- @ValpoBasketball closes out its three-game road swing on Thursday, Jan. 17 at Detroit, a game which will be live on ESPNU.
- The Crusaders then turn around for a home game at the ARC against Wright State on Saturday evening, Jan. 19.

Winning on the Road

- The Crusaders' win at UIC on Wednesday marked their second straight road win, following a victory at Murray State on Dec. 29.
- @ValpoBasketball is now 4-4 on the road this year the Crusaders have not finished .500 or better in road games since the 2001-02 campaign.
- Valpo won back-to-back road games for the first time since defeating Loyola (Jan. 19) and UIC (Jan. 21) last season.
- The Crusaders are looking for wins in three straight true road games for the first time since Dec. 20-Jan. 14, 2005-06.

Taking Advantage of Charity

- @ValpoBasketball went 25-of-30 from the foul line in Wednesday night's win over the Flames.
- It marked the fifth time this year Valpo has hit at least 20 FTs in a game (5-0 record) and the fifth time they hit at least 80% (4-1).
- The Crusaders won despite UIC hitting 100% of its FTA, the second time this year a Valpo opponent has been perfect from the line (IUPUI).

That Doesn't Happen Here Often

- @ValpoBasketball fell in its Horizon League home opener to Loyola, 63-54.
- The Crusaders lost their first home game of 2013 after going 15-1 at home in 2012 the only loss coming in the HL title game.
- Valpo also lost its first HL home game last season (Milwaukee) before going 8-0 in league home games the rest of the way.

Overcoming a Deficit

- @ValpoBasketball overcame an 11-point first half deficit to earn the win over Murray State Dec. 29.
- It was the Crusaders' first win this year in a game in which they've trailed by double digits after winning five such games last year.
- Valpo has won 19 consecutive games in which it has held a double-figure lead at any point in the contest.

Change in the Lineup

- Head coach Bryce Drew changed the starting lineup for @ValpoBasketball for the first time this season on Dec. 20 vs. IUPUI.
- LaVonte Dority and Matt Kenney started for the Crusaders in place of Will Bogan and Erik Buggs.
- It marked Dority's first start in a Valpo uniform and snapped a streak of 70 straight starts for Buggs.
- Then, vs. Purdue Calumet, Bobby Capobianco earned his first start as a Crusader as Ryan Broekhoff did not play.
- It snapped a streak of 50 straight starts for Broekhoff and was his first career DNP (113 games).
- Both Bogan and Buggs were back in the starting lineup Jan. 4 vs. CSU, in place of Dority and Ben Boggs.
- Boggs snapped a streak of 35 straight starts and 39 straight games played.



Men's Basketball Game Notes

Contact: AARON LEAVITT Aaron.Leavitt@valpo.edu Office: 219.464.6953 Cell: 219.476.6680 www.valpoathletics.com Valpo Sports Media Relations Athletics-Recreation Center 1009 Union Street Valparaiso IN 46383

Horizon League Standings

(through games of Jan. 10)

`	Overall		Horizon	
Team	W-L	Pct.	W-L	Pct.
Detroit	11-5	.688	3-0	1.000
Wright State	12-4	.750	3-0	1.000
Valparaiso	12-5	.706	2-1	.667
Cleveland State	9-8	.529	1-2	.333
Green Bay	7-9	.438	1-2	.333
Loyola	10-5	.667	1-2	.333
UIC	10-6	.625	1-2	.333
Youngstown State	9-7	.562	1-2	.333
Milwaukee	4-12	.250	0-2	.000

Around the Horizon League

Thursday, January 10

*Detroit at Youngstown State, 6:05 p.m.

Friday, January 11

*Wright State at Loyola, 8 p.m.

Saturday, January 12

- *Valparaiso at Milwaukee, 1 p.m.
- *Detroit at Cleveland State, 3:30 p.m.
- *UIC at Green Bay, 7 p.m.

Wednesday, January 16

*Loyola at UIC, 7 p.m.

Thursday, January 17

- *Valparaiso at Detroit, 6 p.m.
- *Cleveland State at Milwaukee, 7 p.m.
- *Youngstown State at Green Bay, 7 p.m.

Saturday, January 19

- *Cleveland State at Green Bay, 1 p.m.
- *UIC at Detroit, 5:30 p.m.
- *Youngstown State at Milwaukee, 7 p.m.
- *Wright State at Valparaiso, 7:05 p.m.

Sunday, January 20

Loyola at Chicago State, 7:05 p.m.

Monday, January 21

- *Wright State at Detroit, 6 p.m.
- *- indicates Horizon League game

Hitting the Boards

- Valpo enjoyed a 41-21 advantage on the boards against IUPUI, a season-best +20 rebounding margin.
- The +20 advantage on the glass was the highest for @ValpoBasketball since a 47-24 edge in a win vs. Youngstown St. on Jan. 7, 2011.
- The Crusaders have been +16 or better on the glass in four of their last eight games, including a 43-27 edge against Cleveland State.
- Valpo currently leads the Horizon League with a +6.5 rebounding margin and was +5 (31-26) last time out at UIC.

Gallimaufry

- The Crusaders have not lost two straight games this season and haven't dropped back-to-back league games since Feb. 21/24, 2011.
- @ValpoBasketball tallied 16 steals in the win over Purdue Calumet, its most in a single game in over 10 years.
- The Crusaders placed five players in double figures in the win over IUPUI, the first time since doing so at Butler on Dec. 3, 2011.
- The Crusaders' 52 points in the paint vs. IUPUI are the most they've had in a single Division I game since at least 2005.
- The Crusaders won the Valparaiso Division of the Joe Cipriano Nebraska Classic with their victories Thanksgiving weekend over CSU and B-CU.
- @ValpoBasketball has now claimed three in-season tournament titles over the last three seasons.
- With the win over Kent State, Valpo has now won three straight OT games and is 6-2 in extra time since the start of the 2010-2011 season.
- The Crusaders went 34-for-41 from the free throw line in the win over Kent State.
- Valpo had not hit 34 free throws in a single game since a Feb. 8, 1997 win over Northeastern Illinois.
- Valpo allowed 50 points or less in back-to-back games for the first time since Jan. 2003 (NIU 46, Nebraska 50).
- The 50 points scored by Nebraska was the fewest @ValpoBasketball has given up in a loss since Jan. 16, 1984 vs. Western Illinois (41-40).
- Valpo hit 13-of-24 from behind the 3-point line in each of its first two games of the season.
- Valpo hit over 50% from behind the arc in consecutive games for the first time since Jan. 2007 (11-20 vs. IUPUI, 12-16 at WIU).

Media Relations Information

Requests to cover home men's basketball games should be made through Aaron Leavitt, Interim Assistant Director of Athletics for Media Relations, by contacting 219.464.6953 or Aaron.Leavitt@valpo.edu . Press row seating is available at the ARC for working media only. Updated statistics and notes from both schools will be available in the media room.

During the week, all player and coach interview requests should be directed to Aaron Leavitt. Media planning to attend practice should call ahead to confirm practice time. Game-day interviews prior to the contest are not permitted. Coach Drew and requested players will be available following the game in the media room.



Men's Basketball Game Notes

Contact: AARON LEAVITT Aaron.Leavitt@valpo.edu

Office: 219.464.6953 Cell: 219.476.6680 www.valpoathletics.com

Valpo Sports Media Relations Athletics-Recreation Center 1009 Union Street Valparaiso IN 46383

Valpo All-Time Versus Milwaukee

Site	W/L	Score
Valparaiso, Ind.	W	70-61
Milwaukee, Wis.	L	102-58
Valparaiso, Ind.	L	63-62
Milwaukee, Wis.	W	73-65
Valparaiso, Ind.	W	62-53
Milwaukee, Wis.	W(ot)	82-77
Valparaiso, Ind.	W	71-46
Milwaukee, Wis.	L	61-59
Valparaiso, Ind.	W	82-69
Milwaukee, Wis.	L	75-61
Valparaiso, Ind.	L	86-82
Valparaiso, Ind.	W	72-71
Valparaiso, Ind.	L	71-69
Milwaukee, Wis.	W	66-57
Milwaukee, Wis.	L	61-47
Valparaiso, Ind.	W	63-51
Valparaiso, Ind.	W	55-54
Milwaukee, Wis.	L	85-82
Valparaiso, Ind.	W	60-43
Milwaukee, Wis.	L	79-76
Milwaukee, Wis.	L	70-63
Valparaiso, Ind.	L	57-55
Milwaukee, Wis.	W	55-52
	Valparaiso, Ind. Milwaukee, Wis. Valparaiso, Ind. Valparaiso, Ind. Valparaiso, Ind. Valparaiso, Ind. Wilwaukee, Wis. Milwaukee, Wis. Valparaiso, Ind.	Valparaiso, Ind. W Milwaukee, Wis. L Valparaiso, Ind. M Milwaukee, Wis. W Valparaiso, Ind. W Milwaukee, Wis. W(ot) Valparaiso, Ind. W Milwaukee, Wis. L Valparaiso, Ind. W Milwaukee, Wis. L Valparaiso, Ind. L Valparaiso, Ind. W Walparaiso, Ind. W Valparaiso, Ind. W Valparaiso, Ind. W Valparaiso, Ind. L Milwaukee, Wis. W Milwaukee, Wis. L Valparaiso, Ind. W Valparaiso, Ind. W Milwaukee, Wis. L Milwaukee, Wis. L Valparaiso, Ind. L

All-time series: Valpo leads 12-11 At Valparaiso: Valpo leads 8-4 At Milwaukee: Milwaukee leads 7-4

- Valpo defeated Georgia Southern by 31 points in its opener, its largest season-opening win over a D-I school since moving to D-I.
- @ValpoBasketball has ranked among the top-5 in the nation in 2-point pct. each of the last 2 years, both years hitting above 55%.
- The Crusaders have ranked in the top-5 in the nation in 2-point pct. despite not having a regular taller than 6'8" either season.

@MKEPanthers

- Milwaukee enters Saturday's game at 4-12 overall and 0-2 in Horizon League play, having lost its last six Division I games.
- The Panthers had a possible game-tying shot at the buzzer in their most recent loss at Wright State, 53-51.
- Paris Gulley leads the Panthers with 15.6 points per game, while Jordan Aaron contributes 15.0 points and 3.9 assists per game.

Bryce Drew

- Bryce Drew is in his second season as head coach of @ValpoBasketball and is in his eighth season overall on the coaching staff.
- Drew was named #HLMBB Coach of the Year in 2011-12 in his first season as head coach.
- Drew was the first Crusader men's basketball Coach of the Year since 2001-02, when dad Homer won the honor in the Mid-Con.
- Drew led the Crusaders to 22 wins and the @HorizonLeague regular season title in his first year at the helm.
- Prior to coaching, Drew spent seven seasons playing professionally, including six seasons in the NBA.
- Drew was a two-time Mid-Con MVP in his playing days with @ValpoBasketball, helping the team to three NCAA tournament appearances.
- Drew hit "The Shot", a buzzer-beating 3-pointer in the first round of the 1998 NCAA tournament, to lift the Crusaders over @OleMissMBB.
- "The Shot" was just named one of the top-35 All-Time Madness Moments by the NCAA as part of the celebration of 75 Years of March Madness.

#DrewFamilyDynasty

- Bryce is the third member of the Drew family to serve as head coach of @ValpoBasketball.
- Father Homer was head coach from 1988-2002, and then returned to lead Valpo from 2003-11.
- Brother Scott (current head coach of @BaylorMBB) led the Crusaders during the 2002-03 season after nine seasons as an assistant under Homer.
- A Drew has been at the helm of the Crusaders for the last 24+ years. #DrewFamilyDynasty
- The Drew family has combined to lead @ValpoBasketball to 425 victories and 11 postseason appearances. #DrewFamilyDynasty
- Overall, the trio of Drews owns 861 collegiate victories over a combined 43+ seasons of head coaching. #DrewFamilyDynasty



Men's Basketball Game Notes

Contact: AARON LEAVITT Aaron.Leavitt@valpo.edu Office: 219.464.6953 Cell: 219.476.6680 www.valpoathletics.com

Valpo Sports Media Relations Athletics-Recreation Center 1009 Union Street Valparaiso IN 46383

#CoachesWhoCanPlay

- @ValpoBasketball boasts one of the nation's highest-scoring staffs, as a trio of coaches combined for 4,146 points during their D-I careers.
- Head coach Bryce Drew scored 2,142 points during his fouryear career with the Crusaders.
- Assistant coach Jake Diebler also suited up for four years with @ValpoBasketball, scoring 826 points.
- Assistant coach Roger Powell Jr. tallied 1,178 points during his four-year career with @IlliniHoops.
- Assistant coach Luke Gore also played collegiately at NAIA Bethel [Tenn.] College.

Ryan Broekhoff

Honors

- Ryan Broekhoff was named the #HLMBB Player of the Year in 2011-12 after helping guide @ValpoBasketball to the regular season title.
- Broekhoff was also named an Honorable Mention All-American by the @AP.
- Broekhoff has been picked as a Preseason First Team All-@HorizonLeague member entering his senior season.
- Broekhoff earned Lou Henson Award mid-season award honors from College Insider.
- Broekhoff was chosen as a preseason Third Team Mid Major All-American by NBC Sports College Basketball Talk (@CBTonNBC).
- Broekhoff appeared on @CBSSports lists by @jeffborzello of the nation's top-30 under-the-radar players (#6) and top-50 wings (#43).
- Broekhoff also was picked as the nation's #28 shooter by @goodman_CBS on his list of top-50 shooters.

Playing Overseas

- Broekhoff was selected to the Australian Boomers squad, Australia's senior national team, in the summer of 2012.
- Broekhoff was one of 25 players called into the 2012 @aussieboomers squad to try out for the Olympic team.
- Broekhoff was on the 12-man roster for the @aussieboomers YouYi Games series against China, making his senior international debut.
- Broekhoff saw 23 minutes of action for @aussieboomers in the three-game series, scoring four points and grabbing a pair of rebounds.
- Broekhoff was one of 15 finalists for Australia's 12-man Olympic squad.
- Broekhoff previously represented Australia in the World University Games (2011) and the @FIBA U19 World Championships (2009).

This Season

- Broekhoff has twice been named @HorizonLeague Player of the Week this season.
- Broekhoff picked up his second straight double-double and fourth of the year last time out at UIC, leading Valpo with 21 pts/10 reb.
- Broekhoff DNP for the first time in his career Dec. 22 vs. Purdue Calumet, snapping streaks of 113 straight games and 50 straight starts.
- Broekhoff led all players in both scoring and rebounding in both games the first week of Dec. (21/9 vs. IPFW; 24/7 at #18/20 New Mexico).
- Broekhoff matched his career high in the first half alone in the win over Bethune-Cookman, scoring 26 points (7-8 FG, 3-3 3PT, 9-9 FT).
- Broekhoff ended the win over the Wildcats with 30 points and seven rebounds.
- Broekhoff scored 16 of Valpo's 23 first-half points in the win over Northern Illinois, ending the game with 20 points and 13 rebounds.
- Broekhoff leads the Horizon League in rebounding (8.2 rpg), ranks second in scoring (16.4 ppg) and third in FT% (.917).
- Broekhoff moved into @ValpoBasketball's all-time top-20 in career points at Saint Louis and now ranks 15th with 1,337 career points.
- Broekhoff also ranks 5th in rebounds (732), 7th in blocks (80), 3rd in 3-pointers (209), 7th in 3PT% (.410) and 7th in FT% (.810).

Last Season

- Broekhoff led @ValpoBasketball, averaging 14.9 points and 8.5 rebounds per game in 2011-12.
- Broekhoff led the @HorizonLeague in rebounding and finished fourth in the league in scoring.
- Broekhoff's total of 290 rebounds on the year was sixth-highest in a single season in program history.
- Broekhoff became the 31st player in @ValpoBasketball history to score 1,000 career points, surpassing the milestone Feb. 17 at @LMULions.

Kevin Van Wijk

- Van Wijk was named a Preseason First Team All @HorizonLeague choice entering the 2012-13 season.
- Van Wijk has scored in double figures in 12 of Valpo's 17 games, including 16 last time out at UIC, 14 of which came in the 1st half.
- Van Wijk currently leads the Horizon League with a .58 field goal percentage.
- Van Wijk set a career high with 25 points (6-8 FG, 13-14 FT) in the OT win over Kent State, including the game-tying putback.
- Van Wijk's 13 free throw makes against the Flashes also were a new career high.
- Van Wijk combined for 31 points and 16 rebounds in the Crusaders' pair of victories Thanksgiving weekend.



Men's Basketball Game Notes

Contact: AARON LEAVITT Aaron.Leavitt@valpo.edu Office: 219.464.6953 Cell: 219.476.6680 www.valpoathletics.com

Valpo Sports Media Relations Athletics-Recreation Center 1009 Union Street Valparaiso IN 46383

- Van Wijk has led Valpo in four games this year 10 points at Saint Louis, 16 points vs. Georgia Southern, 20 points at Nebraska.
- Van Wijk is coming off a junior season where he was named a First Team All-League selection.
- Van Wijk ranked second on @ValpoBasketball in scoring (14.1 ppg) in 2011-12 and also averaged 5.2 rebounds per game.
- Van Wijk led all #HLMBB players with a 61.7% FG pct, good for fifth in the nation and third-best in a single season in Crusader history.
- Van Wijk was twice named @HorizonLeague Player of the Week (Jan. 16 and Nov. 21).

Erik Buggs

- Buggs returned to the starting five Jan. 4 vs. Cleveland St., matching a career high with four steals.
- Buggs came off the bench in the win over IUPUI Dec. 20, snapping a streak of 70 consecutive starts.
- Buggs opened the season with a career-high nine assists to go with six points in the Crusaders' win over Georgia Southern.
- Buggs tallied seven more assists in Valpo's win over Northern Illinois, and added six assists vs. Chicago State and at #18/20 New Mexico.
- Buggs came up just one point shy of his career high with 15 points in the OT win at Kent State.
- Buggs currently is ninth in @ValpoBasketball history with 358 career assists.
- Buggs led the Crusaders last year with 103 assists, ranking tenth in the @HorizonLeague.
- Buggs also ranked among the top-10 of #HLMBB players in ast/turnover ratio (1.4, 7th) and steals/gm (1.2, 10th).

Matt Kenney

- Kenney led the Crusaders for the second time this year, scoring 14 points in the win Jan. 4 over Cleveland State.
- Kenney made his first start in nearly a year Dec. 20 against IUPUI
- Kenney responded with 15 points and six assists in the victory over the Jaguars, one off his season high in both categories.
- Kenney scored all 16 of his points in the win over Northern Illinois in the second half.
- Kenney was a perfect 6-for-6 from the floor (3-for-3 from 3-point range) over a span of 9:31 against the Huskies.
- Kenney filled up the stat sheet in the OT win at Kent State, finishing with 16 points, six rebounds and five assists.
- Kenney matched his career high with seven assists while not committing a turnover in the Crusaders' win vs. Chicago State.
- Kenney currently is ranked 16th in @ValpoBasketball history with 282 career assists.
- Kenney averaged 7.3 points and 4.5 rebounds per game as a junior for the Crusaders in 2011-12.

- Kenney came off the bench for his final 19 games of the season, but still finished second on the team with 27.8 minutes/gm.

Will Bogan

- Bogan returned to the starting lineup Jan. 4 against CSU, scoring 13 points on 5-of-6 shooting from the floor, including three 3's.
- Bogan scored a season-high 14 points, hitting four 3-pointers, in Valpo's win over Purdue Calumet Dec. 22.
- Bogan connected on three 3-pointers for 11 points in Valpo's win over Bethune-Cookman to cap the Nebraska Classic.
- Bogan started 32 games in his first season with @ValpoBasketball in 2011-12, averaging 7.2 points per game.
- Bogan ranked second among Crusaders with 61 3-pointers and hit from downtown at a 40.9% clip.
- Bogan's 3-point percentage ranked seventh in the Horizon League and is tied for ninth-best in a single season in @ValpoBasketball history.
- Bogan was named @ValpoAthletics male newcomer of the year by Valpo's Student-Athlete Advisory Committee.
- Bogan made a career-high seven 3-pointers and scored 24 points in the Crusaders' win at Detroit Jan. 6, 2012.

Ben Boggs

- Boggs played seven key second-half minutes in the win at UIC last time out after sitting out the first half.
- Boggs missed the Cleveland State game, snapping streaks of 35 straight starts and 39 straight games played.
- Boggs scored five straight points to give Valpo the lead for good late in the win at Murray State Dec. 29.
- Boggs scored a season-best 12 points in both of Valpo's pre-Christmas wins over IUPUI and Purdue Calumet.
- Boggs was a perfect 5-of-5 from the floor for 11 points at Oakland.
- Boggs posted nine points and tied a career high with eight rebounds in the Crusaders' win over Chicago State.
- Boggs became eligible after the end of the first semester last year for @ValpoBasketball and appeared in 24 games, starting 20.
- Boggs averaged 4.5 points and 3.2 rebounds per game for the Crusaders, who were 14-6 in his starts.
- Boggs shot better than 80% from the free throw line in his first season with Valpo, second-best on the team.

Bobby Capobianco

- Capobianco debuted for Valpo against Chicago State after missing the Crusaders' first four regular season games due to injury.
- Capobianco doubled up in his debut, posting 10 points and grabbing 11 rebounds, including six offensive, against the Cougars.
- Capobianco's double-double was the first in a Valpo debut since Mohamed Kone vs. IPFW on Nov. 23, 2005 (15 pts, 11 reb).



Men's Basketball Game Notes

Contact: AARON LEAVITT Aaron.Leavitt@valpo.edu

Office: 219.464.6953 Cell: 219.476.6680 www.valpoathletics.com Valpo Sports Media Relations Athletics-Recreation Center 1009 Union Street Valparaiso IN 46383

- Capobianco made his first Crusader start Dec. 22 vs. Purdue Calumet.
- Capobianco scored 10 points and grabbed seven rebounds, including five offensive, in the win Dec. 20 against IUPUI.
- Capobianco led @ValpoBasketball in scoring in both exhibitions, scoring 19 points against St. Joe's and 21 points against Robert Morris.
- Capobianco played his first two seasons at @IndianaMBB and sat out last season after transferring to @ValpoBasketball.
- Capobianco has two seasons of eligibility remaining with the Crusaders.

LaVonte Dority

- Dority returned to his hometown of Chicago with an 18-point, four-assist performance in the win over UIC last time out.
- Dority made his Crusader debut with a game-high 20 points in Valpo's win at Missouri State.
- Dority became the first Crusader to debut with a 20+ point effort since Brandon Wood dropped 25 at Ball State in Nov. of 2009.
- Dority again led Valpo in the loss at Oakland, scoring 14 points.
- Dority led the Crusaders for the third time in his first four games with a 19-point effort versus Purdue Calumet.
- Dority transferred to Valpo from South Florida at the semester break last year.
- Dority appeared in 35 games over his one and a half seasons with the Bulls.
- Dority has two seasons of eligibility remaining with the Crusaders.

Jordan Coleman

- Coleman approached a double-double with nine points and a season-best eight rebounds Jan. 4 in the win over Cleveland State.
- Coleman tallied 10 points Dec. 29 in the Crusaders' win at Murray State.
- Coleman led the Crusaders with four steals in their win Dec. 22 against Purdue Calumet.
- Coleman made his Crusader debut against Georgia Southern, scoring 15 points and grabbing five rebounds off the bench.
- Coleman knocked down the first five 3-point attempts of his Crusader career before missing his only try from deep at Nebraska.
- Coleman had three dunks against Chicago State and leads the Crusaders with six dunks on the season.
- Coleman is eligible to play for @ValpoBasketball immediately after transferring from Southwestern Illinois College.
- Coleman was an All-Conference selection for SWIC last season, finishing second on the team with 10.2 ppg.
- Coleman started his collegiate career as a freshman at @HawaiiAthletics.

Vashil Fernandez

- Fernandez pulled down a season-high six rebounds Dec. 22 in the win verus Purdue Calumet.

- Fernandez recorded a team-high four blocked shots in the Crusaders' win over Northern Illinois.
- Fernandez debuted with a pair of dunks in the regular season opening win over Georgia Southern.
- Fernandez is eligible to play for @ValpoBasketball this season after sitting out the 2011-12 season and has 3 years of eligibility left.
- Fernandez made his senior international debut this past summer for Jamaica (@goteamja) at the FIBA Centrobasket tournament.
- Fernandez helped @goteamja to a 3rd place finish, its best ever at Centrobasket.
- Fernandez debuted in a win over the USVI and also played in the bronze-medal win over Panama.

Alex Rossi

- Rossi connected on the first five field goals of his Valpo career before missing his only attempt from the floor at Nebraska.
- Rossi debuted with 11 minutes of play in the season opener against Georgia Southern, hitting all three of his 3-point attempts for 9 points.
- Rossi scored five points and grabbed two rebounds in 14 minutes Dec. 22 against Purdue Calumet.
- Rossi handed out six assists without committing a turnover in the first exhibition win for Valpo over St. Joe's.
- Rossi is eligible to play for @ValpoBasketball immediately after spending his first two years at @calmensbball.
- Rossi has three seasons of eligibility remaining with the Crusaders.

Among the Horizon League Leaders

(Through Games of Jan. 10)				
	Individual Le	eaders		
Rebounding	Ryan Broekhoff	1st	8.2	
FG Pct.	Kevin Van Wijk	1st	.581	
Scoring	Ryan Broekhoff	2nd	16.4	
FT Pct.	Ryan Broekhoff	3rd	.917	
3-Pt. Pct.	Ryan Broekhoff	3rd	.440	
3-Pt/Game	Ryan Broekhoff	3rd	2.5	
FG Pct.	Ryan Broekhoff	5th	.488	
	Team Lead	lers		
Field Goal Po	1st	.461		
Rebounding I	1st	28.0		
Rebounding I	1st	+6.5		
Scoring Marg	2nd	+8.9		
3-Point Pct.	2nd	.355		
Scoring Offer	3rd	68.5		
3-Point FGs	3rd	6.8		
Rebounding (3rd	34.5		



Men's Basketball Game Notes

Contact: AARON LEAVITT Aaron.Leavitt@valpo.edu Office: 219.464.6953 Cell: 219.476.6680 www.valpoathletics.com

Valpo Sports Media Relations Athletics-Recreation Center 1009 Union Street Valparaiso IN 46383

2012-2013 Valparaiso Men's Basketball Roster

#	Name	Pos.	Ht.	Wt.	Yr.	Hometown/High School [Prev. School]
2	Jordan Coleman	G	6-4	185	Jr.	North Hollywood, Calif/Calabasas [Southwestern Illinois College/Hawai'i]
3	Will Bogan	G	6-1	175	$5^{th}/Sr$.	Boise, Idaho/Vallivue [Ole Miss]
4	LaVonte Dority	G	6-1	200	Jr.	Chicago, Ill./Foreman [South Florida]
5	Bobby Capobianco	F	6-10	245	Sr./Jr.	Loveland, Ohio/Loveland [Indiana]
10	Alex Rossi	G	6-5	200	Jr./So.	Winnetka, Ill./New Trier [California]
12	Ben Boggs	G	6-4	185	Sr.	Roanoke, Va./Hidden Valley [Virginia Tech]
14	Vashil Fernandez	F	6-10	240	So.	Kingston, Jamaica/Princeton Day [Md.] Academy
15	Erik Buggs	G	5-11	160	$5^{th}/Sr$.	Memphis, Tenn./Mitchell
23	Matt Kenney	G	6-4	205	Sr.	Mooresville, Ind./Mooresville
32	David Chadwick	F	6-9	220	Jr.^	Charlotte, N.C./Hargrave Military Academy [Rice]
45	Ryan Broekhoff	F	6-7	215	Sr.	Frankston, Victoria, Australia/Australian Institute of Sport
55	Kevin Van Wijk	F	6-8	240	Sr.	Hoofddorp, Netherlands/Katholieke Scholengemeenschap Hoofddorp
	^ - must sit out entire 2012-2013 season due to NCAA transfer regulations; will have two seasons of eligibility remaining					

Head Coach: **Bryce Drew** (Valparaiso, 1998) – 2nd season

Assistant Coaches: Roger Powell Jr. – 2nd season; Luke Gore – 11th season; Jake Diebler – 3rd season Director of Basketball Operations: Will Phipps – 2nd season

Pronunciation Guide

Ryan Broekhoff: bro-KOFF LaVonte Dority: la-VON-tay Vashil Fernandez: va-SHEEL Kevin Van Wijk: VAN VIKE

Va	alpo \	When	
Playing at home	8-1	Outrebounding opponents	9-2
Playing on the road	4-4	Outrebounded by opponents	3-3
Playing at a neutral site	0-0		
, ,		Better FG% than opponents	11-2
Playing at night (5 p.m. or later local)	8-4	Worse FG% than opponents	1-3
Playing during the day (noon-5 p.m.)	3-1	······································	
Playing in the morning (before noon)	1-0	Better FT% than opponents	7-3
		Worse FT% than opponents	5-2
Leading at halftime	10-0	11	
Tied at halftime	0-0	Fewer turnovers than opponents	5-2
Trailing at halftime	2-5	More turnovers than opponents	7-2
Playing overtime	1-0	**	
		Scoring 80 or more points	3-0
Playing in November	5-1	Scoring 70-79 points	4-0
Playing in December	5-3	Scoring 60-69 points	5-1
Playing in January	2-1	Scoring less than 60 points	0-4
Playing in February	0-0		
Playing in March	0-0	Opponents score 80 or more points	1-0
		Opponents score 70-79 points	1-1
Playing on Sunday	1-1	Opponents score 60-69 points	3-3
Playing on Monday	0-1	Opponents score less than 60 points	7-1
Playing on Tuesday	1-0		
Playing on Wednesday	2-1	Game decided by 5 points or less	3-2
Playing on Thursday	1-1	Game decided by 6-10 points	1-1
Playing on Friday	3-0	Game decided by 11-15 points	2-2
Playing on Saturday	4-1	Game decided by more than 15 points	6-0

Double Digit Performers Scoring: Valpo - 50. (Broekhoff 15, Van Wijk 13, Dority 5, Kenney 5, Boggs 4, Capobianco 3, Bogan 2, Coleman 2, Buggs 1) Opponents - 44. Rebounding: Valpo - 6. (Broekhoff 5, Capobianco 1) Opponents - 0. **Assists:** Valpo - 0. Opponents - 0. **Double Doubles:** Valpo - 5. (Broekhoff 4, Capobianco 1) Opponents - 0.



Men's Basketball Game Notes

Contact: AARON LEAVITT Aaron.Leavitt@valpo.edu

Office: 219.464.6953 Cell: 219.476.6680 www.valpoathletics.com Valpo Sports Media Relations Athletics-Recreation Center 1009 Union Street Valparaiso IN 46383



Bryce Drew

Head Coach 2nd Season 34-17 overall and at Valpo Valparaiso, 1998

Head coach Bryce Drew returns for his second season at the helm of the Valparaiso men's basketball program in 2012-2013 after leading the Crusaders to the Horizon League regular season title in his first year as head coach.

Drew led Valpo to 22 victories in his rookie season at the reins, including a 14-4 mark in Horizon League play to capture the league regular season title by two games. He also guided the Crusaders to the Postseason NIT as the program earned a postseason berth for the 11th time in the last 17 seasons. Drew was honored as the Horizon

League Coach of the Year for his efforts on the bench, while he coached two First Team All-League selections in Kevin Van Wijk and Ryan Broekhoff, the latter of whom was named the league Player of the Year and an Honorable Mention All-American.

Valparaiso University director of athletics Mark LaBarbera announced at a press conference on the Valparaiso campus on May 17, 2011 that Drew had been hired as the 21st head coach in the history of the Crusader men's basketball program. Drew, the most decorated player in Crusader men's basketball history, spent the six seasons prior to his hiring as head coach as a member of the Valparaiso coaching staff, including the previous five years as associate head coach. Drew, who helped guide Valpo through their transition into a top-ten league in the Horizon League, became just the fourth new head coach of the Crusader men's basketball program in the last 31 years.

Drew joined the Valparaiso coaching staff prior to the 2005-2006 season, and over his six seasons on the bench as an assistant/associate helped lead the Crusaders to 102 victories. With Drew on the staff, Valpo moved into the Horizon League in 2007-2008 and returned to the postseason with a trip to the College Basketball Invitational, where it won its first-round game at Washington. In his final season as associate head coach, he helped guide the Crusaders to 23 wins and a postseason berth in the College Insider.com Tournament while receiving votes in the ESPN/USA Today Top 25 Coaches Poll for four consecutive weeks.

Over his tenure as a member of the Crusader coaching staff, Drew has coached 13 players who have gone on to play professional basketball overseas. He has helped coach Valparaiso as it has led the Horizon League in scoring twice, while the Crusaders paced the conference this past season in defensive field goal percentage in league play. Valparaiso also set the Horizon League single-season record for 3-pointers made (330) during the 2007-2008 season. Drew was recognized among the league's and nation's top assistant coaches by Hoop Scoop and Jeff Goodman of FoxSports.com and also has been named among the Top Recruiters of Chicago by the Chicago Sun-Times.

As a student-athlete, Drew cemented himself as the best player in Valparaiso men's basketball history. Drew, who arrived at Valpo after earning Indiana Mr. Basketball honors and being named Indiana Gatorade Player of the Year in 1994, began his career by garnering Mid-Continent Conference Newcomer of the Year and Mid-Con Tournament MVP honors as a freshman. Drew, a four time All-Conference honoree, shined during the conference tournaments, earning All-Tournament Team honors each of his four seasons and picking up three Mid-Continent Conference Tournament MVP awards. He was also twice decorated as Mid-Con Most Valuable Player, one of only four players to be so honored twice in their career. Drew's career culminated as a senior by being named a Third Team All-American by the Basketball Times.

In addition to his individual accolades, Drew led the Crusaders to four Mid-Continent Conference regular season championships, four tournament titles and three trips to the NCAA Tournament. Drew, the career leader in points (2,142), three-point field goals (364) and assists (626) at Valpo, etched his name into the American consciousness in 1998 when he hit "The Shot" in the Opening Round of the NCAA Tournament to beat Ole Miss. The play, in which Drew caught a tip pass from teammate Bill Jenkins off a full-court feed from Jamie Skyes, won Drew an ESPY award and gave Valpo its first NCAA Tournament win in school history, propelling the Crusaders to the Sweet Sixteen.

Drew also excelled internationally during his time on the court with the Crusaders, playing for the gold-medal winning Team USA at the World University Games in 1997. Following his collegiate career, Drew again made school history when the Houston Rockets drafted him with the 16th pick in the 1998 NBA Draft, the first time a Crusader had been chosen in the first round. Drew's NBA career lasted six seasons with the Rockets, Chicago Bulls, and Charlotte and New Orleans Hornets, with his best season coming in 2000-2001 when he started 41 games for the Bulls, averaging 6.3 points and 3.9 assists per game. A prolific shooter, Drew set a Hornet record when he connected on nine consecutive three-point attempts. Twice as a pro, he competed in the postseason, with Houston in 1999 and again in 2002 as a member of the Charlotte Hornets.

Over the course of his NBA career, Drew scored over 1,000 points and made 37% of his three-point attempts. In 1999, he was honored by the NBA with the Henry P. Iba Citizen Athlete Award for sportsmanship. Drew played alongside 12 NBA All-Stars during his time in the NBA, including three players who were named among the Top 50 NBA Players of All Time. He also played under a quintet of head coaches who have combined for five NBA Championship rings. Following his six seasons in the NBA, Drew played professionally overseas for a season, playing for Reggio Calabria (Italian Serie A) and Pamesa Valencia (Spanish Liga ACB) before returning to the States to join the Crusader coaching staff.

Drew is twice a member of the Valparaiso University Hall of Fame, as he was inducted as an individual in 2003 and as part of the 1997-1998 Sweet Sixteen team in 2009. He also has been honored as one of the 150 most influential people in Valparaiso University's 150 years.

Drew graduated from Valparaiso in 1998 with a degree in sports management and a minor in business. He and his wife Tara currently reside in Valparaiso.



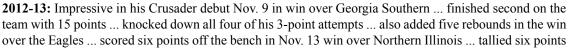



Contact: AARON LEAVITT Aaron.Leavitt@valpo.edu

Office: 219.464.6953 Cell: 219.476.6680 www.valpoathletics.com Valpo Sports Media Relations Athletics-Recreation Center 1009 Union Street Valparaiso IN 46383

#2 Jordan Coleman

Guard * 6'4" * 185 lbs. * Junior North Hollywood, Calif. * Calabasas [Southwestern Illinois College/Hawai'i]





in six rebounds Nov. 15 at Nebraska ... threw down a trio of dunks en route to eight points on 4-of-6 shooting in Nov. 23 win over Chicago State ... scored four points, grabbed three rebounds and blocked a pair of shots in Dec. 5 win over IPFW ... posted six points, four rebounds and a pair of assists Dec. 17 at Oakland ... registered season-high four steals while also scoring eight points and grabbing three rebounds in win over Purdue Calumet Dec. 22 ... scored ten points off the bench to help in Dec. 29 win at Murray State ... tallied nine points and career-high eight rebounds in win over Cleveland State Jan. 4.

Southwestern Illinois College: Played in 27 games as a sophomore at Southwestern Illinois Junior College last year ... an All-Conference honoree ... helped team to 21 victories ... finished second on the team with 10.2 points per game ... also averaged three rebounds and three assists per game.

Hawai'i: Appeared in two games off the bench for the Warriors in the 2010-2011 season.

Prep: Played at Calabasas High School (Calif.) ... averaged 19.8 points and 5.5 rebounds per game during senior season ... first-team All-California Interscholastic Federation honoree ... named Player of the Year by the Ventura County Coaches Association ... also named league MVP, as well as team MVP.

Personal: Jordan is the son of Jennifer Duren Coleman and Hugh and Tanya Coleman ... major is education ... born September 19, 1992.

CAREER HIGHS (at Valpo)			
Points	15, Georgia Southern (11/9/12)		
Rebounds	6, at Nebraska (11/15/12)		
Assists	2, twice (M.R. 12/17/12)		
Steals	4, Purdue Calumet (12/22/12)		
Blocks	2, IPFW (12/5/12)		
FG Made	4, twice (M.R. 11/23/12)		
3PT Made	4, Georgia Southern (11/9/12)		
FT Made	4, at Kent State (11/18/12)		

2012-2013 SEASON HIGHS				
Points	15, Georgia Southern (11/9/12)			
Rebounds	8, Cleveland State (1/4/13)			
Assists	2, twice (M.R. 12/17/12)			
Steals	4, Purdue Calumet (12/22/12)			
Blocks	2, IPFW (12/5/12)			
FG Made	4, twice (M.R. 11/23/12)			
3PT Made	4, Georgia Southern (11/9/12)			
FT Made	4, at Kent State (11/18/12)			

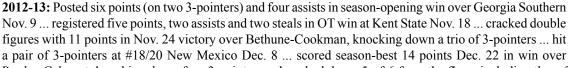


Men's Basketball Game Notes

Contact: AARON LEAVITT Aaron.Leavitt@valpo.edu Office: 219.464.6953 Cell: 219.476.6680 www.valpoathletics.com Valpo Sports Media Relations Athletics-Recreation Center 1009 Union Street Valparaiso IN 46383

#3 Will Bogan

Guard * 6'1" * 175 lbs. * 5th/Senior Boise, Idaho * Vallivue [Ole Miss]





Purdue Calumet, knocking down four 3-pointers ... knocked down 5-of-6 from the floor, including three 3-pointers, in Jan. 4 win over Cleveland State.

2011-12: Played in 34 games, including 32 starting assignments ... averaged 7.2 points per game ... hit the second most three-point field goals (61) among Crusaders while boasting the team's top three-point field goal percentage (40.9) ... three-point percentage good for seventh in the Horizon League ... added 49 assists and 23 steals ... scored five points against Arizona in first career regular season game as a Crusader (Nov. 7) ... contributed a career-high 19 points to go along with a season-high four assists at Georgia Southern (Nov. 11) ... scored 12 points and grabbed four rebounds against IU Kokomo (Nov. 19) ... opened Horizon League play with an 11-point performance in a win against Butler ... (Dec. 3) ... scored 15 points to go along with four rebounds and four steals against IPFW (Dec. 7) ... posted 11 points in loss to Oakland (Dec. 17) ... scored 18 points, including 4-of-8 from three, against Northern Illinois (Dec. 20) ... registered 15 points in game with IUPUI (Dec. 23) ... scored a season-high and career-high 23 points at Detroit ... made a career-high seven three-pointers (Jan. 6) ... 11 points on 4-of-6 shooting against Youngstown State (Jan. 13) ... recorded nine points at home against Detroit (Feb. 2) ... nine points and three assists versus UIC (Feb. 14) ... 16-point effort against Loyola (Feb. 21) ... scored 14 points in regular season finale against Butler (Feb. 24) ... played all 40 minutes and scored six points in loss to Miami in the opening round of the NIT (March 14) ... named Valparaiso athletic department's Male Newcomer of the Year by SAAC.

Ole Miss: Appeared in 48 games over his three years ... made seven starts as a freshman in 2008-2009 ... averaged 2.3 points per game, including a career-high 16 points at Arkansas, and tied for third on the team with 44 assists as a freshman ... played in four games in 2009-2010 before suffering injury, for which he was granted a medical redshirt ... saw action in 14 games in 2010-11 for the Rebels ... was a member of the SEC Academic Honor Roll throughout his tenure.

Prep: A four-year letterwinner for the Falcons ... earned 5A State Player of the Year honors from the Idaho Statesman after averaging 16.7 points, 3.8 assists and 3.7 steals per game in his final season ... led Vallivue to Idaho 5A State championship as a senior ... set school record in 2007-2009 for most steals in a season ... named 5A South Idaho Player of the Year and an All-State First Team selection after helping Vallivue to the state consolation championship as a junior ... named team's Most Valuable Player and also served as team captain ... also earned two letters in tennis ... a member of National Honor Society ... played AAU basketball for Boise Elite ... made the Top 20 "Best of the Best" All-Star Game at the Double Pump Elite Camp in 2006-2007.

CAREER HIGHS	(at	Val∣	po))
--------------	-----	------	-----	---

Points	23, at Detroit (1/6/12)
Rebounds	4, five times (M.R. 11/13/12)
Assists	4, twice (M.R. 11/9/12)
Steals	4, at IPFW (12/7/11)
Blocks	1, twice (M.R. 2/9/12)
FG Made	8, twice (M.R. 1/6/12)
3PT Made	7, at Detroit (1/6/12)
FT Made	5, Butler (2/24/12)

Personal: Will is the son of Bill and Janelle Bogan ... working towards his MBA at Valpo after graduating from Ole Miss in three years with a bachelor's degree in managerial finance ... born September 6, 1989.

2012-2013 SEASON HIGHS				
Points	14, Purdue Calumet (12/22/12)			
Rebounds	4, Northern Illinois (11/13/12)			
Assists	4, Georgia Southern (11/9/12)			
Steals	2, four times (M.R. 12/22/12)			
Blocks	None			
FG Made	5, twice (M.R. 1/4/13)			
3PT Made	4, Purdue Calumet (12/22/12)			
FT Made	2 three times (M.R. 12/20/12)			





Contact: AARON LEAVITT Aaron.Leavitt@valpo.edu

Office: 219.464.6953 Cell: 219.476.6680 www.valpoathletics.com

Valpo Sports Media Relations Athletics-Recreation Center 1009 Union Street Valparaiso IN 46383

#4 LaVonte Dority

Guard * 6'1" * 200 lbs. * Junior Chicago, III. * Foreman [South Florida]

Valpo: Made his Crusader debut Dec. 15 at Missouri State after sitting out the first semester due to NCAA transfer regulations ... led all players in his Valpo debut, scoring 20 points (4-7 FG, 3-6 3PT, 9-10 FT) ... scored 12 of his points against the Bears, including 7-8 from the free throw line, after starting the second half ... led Crusaders in his second Valpo game as well, scoring 14 points Dec. 17 at Oakland ... earned first



Crusader start Dec. 20 against IUPUI ... posted seven points and four assists in the win over the Jaguars ... paced all players with 19 points in Dec. 22 win over Purdue Calumet ... hit season-best 10 free throws on 12 attempts against the Peregrines ... also led all players with four assists versus PUC ... perfect 8-for-8 from foul line en route to 10 points Jan. 2 against Loyola ... scored nine points off the bench in Jan. 4 win over Cleveland State. ... returned to hometown of Chicago with 18-point, four-assist performance in win at UIC Jan. 9.

South Florida: Played in nine games, including seven starting assignments, in 2011-2012 before deciding to transfer ... averaged three points per game ... shot 45.5 percent from three-point range ... six-point, three-rebound effort against Florida Southern (Nov. 16) ... scored career-high eight points in 16 minutes against Georgia Southern (Nov. 23) ... appeared in 26 games off the bench for the Bulls as a freshman ... tallied season-high seven points against Liberty (Nov. 23) ... hauled in three rebounds against Texas Tech (Nov. 27) ... handed out four assists against Notre Dame (Feb. 12).

Prep: A product of Edwin G. Foreman High School in Chicago ... averaged 20 points, six assists and 4.8 rebounds ... earned First Team All-City honors, as well as All-Conference and All-State accolades ... helped the Hornets finish 19-7 in the Chicago Public League ... rated by ESPN as one of the top 50 point guards in the country ... played AAU with Illinois Heat and Chicago Elite.

Personal: LaVonte is the son of Lorenzo James and Toya Dority ... major is communication ... born October 28, 1991.

CAREER HIGHS (at Valpo)			
Points	20, at Missouri State (12/15/12)		
Rebounds	3, Purdue Calumet (12/22/12)		
Assists	4, three times (M.R. 1/9/13)		
Steals	2, four times (M.R. 12/29/12)		
Blocks	1, twice (M.R. 1/2/13)		
FG Made	6, at UIC (1/9/13)		
3PT Made	3, twice (M.R. 1/9/13)		
FT Made	10, Purdue Calumet (12/22/12)		

2012-2013 SEASON HIGHS		
Points	20, at Missouri State (12/15/12)	
Rebounds	3, Purdue Calumet (12/22/12)	
Assists	4, three times (M.R. 1/9/13)	
Steals	2, four times (M.R. 12/29/12)	
Blocks	1, twice (M.R. 1/2/13)	
FG Made	6, at UIC (1/9/13)	
3PT Made	3, twice (M.R. 1/9/13)	
FT Made	10, Purdue Calumet (12/22/12)	



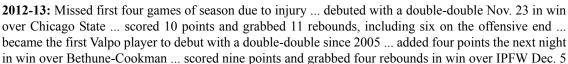
Men's Basketball Game Notes

Contact: AARON LEAVITT Aaron.Leavitt@valpo.edu Office: 219.464.6953 Cell: 219.476.6680 www.valpoathletics.com

Valpo Sports Media Relations Athletics-Recreation Center 1009 Union Street Valparaiso IN 46383

#5 Bobby Capobianco

Forward * 6'10" * 245 lbs. * Senior/Junior Loveland, Ohio * Loveland [Indiana]





... matched career high with 10 points in win at Missouri State Dec. 15 ... started the second half against the Bears ... narrowly missed a double-double Dec. 17 at Oakland, posting nine points and nine rebounds ... hit the first two 3-pointers of his Valpo career against the Grizzlies ... went 4-6 from the floor for 10 points Dec. 20 in win over IUPUI ... also grabbed seven rebounds, including five on the offensive glass, against the Jaguars ... made first start in a Crusader uniform Dec. 22 against Purdue Calumet ... tallied four points and seven rebounds in the win over the Peregrines ... came off bench with seven points and six rebounds in Dec. 29 win at Murray State ... scored six points in Jan. 4 win over Cleveland State ... tallied six points and six rebounds in win at UIC Jan. 9.

2011-12: Sat out last season in accordance with NCAA transfer regulations ... has two years of eligibility remaining ... spent summer of 2012 traveling with U.S. Eagles men's basketball team on a tour of East Asia, averaging 17 points and nine rebounds per game.

Indiana: Appeared in 57 games over two seasons with the Hoosiers ... made five starts for IU as a freshman ... totaled 96 points and 112 rebounds over his two years ... set a career high as a freshman with eight points against Northwestern ... pulled down 10 rebounds in win over George Mason ... an All-Big Ten Academic Team selection

Prep: A four-year letterwinner with the Tigers ... earned a top-100 ranking in the Class of 2009 from ESPN.com ... finished prep career as Loveland's all-time leading scorer, rebounder and shot blocker ... named league Player of the Year as a senior ... averaged a double-double in each of his final three seasons ... played in the Ohio North/South All-Star game ... also chosen to participate in the NBA Players Association camp ... played AAU for prestigious Indiana Elite program, which was the national runner-up in 2008.

Personal: Bobby is the son of Bob and Barbara Capobianco ... major is communication ... born October 22, 1990.

CAREER HIGHS (at Valpo)	
Points	10, twice (M.R. 12/15/12)
Rebounds	11, Chicago State (11/23/12)
Assists	2, at Missouri State (12/15/12)
Steals	1, five times (M.R. 1/9/13)
Blocks	2, Purdue Calumet (12/22/12)
FG Made	4, three times (M.R. 12/20/12)
3PT Made	2, at Oakland (12/17/12)
FT Made	3, IPFW (12/5/12)

2012-2013 SEASON HIGHS		
Points	10, twice (M.R. 12/15/12)	
Rebounds	11, Chicago State (11/23/12)	
Assists	2, at Missouri State (12/15/12)	
Steals	1, five times (M.R. 1/9/13)	
Blocks	2, Purdue Calumet (12/22/12)	
FG Made	4, three times (M.R. 12/20/12)	
3PT Made	2, at Oakland (12/17/12)	
FT Made	3, IPFW (12/5/12)	





Contact: AARON LEAVITT Aaron.Leavitt@valpo.edu

Office: 219.464.6953 Cell: 219.476.6680 www.valpoathletics.com

Valpo Sports Media Relations Athletics-Recreation Center 1009 Union Street Valparaiso IN 46383

#10 Alex Rossi

Guard * 6'5" * 200 lbs. * Junior/Soph. Winnetka, III. * New Trier [California]

2012-13: Made his Crusader debut Nov. 9 in win over Georgia Southern ... came off bench to play final 11 minutes, hitting all three of his 3-point attempts for nine points ... played final seven minutes of win over Northern Illinois Nov. 13, hitting both his shots, including a 3-pointer ... saw 14 minutes of action Dec. 22 in victory over Purdue Calumet, scoring five points, grabbing a pair of rebounds and tallying a steal.



2011-12 [California]: Came off the bench to play in three games, totaling 16 minutes ... played four minutes and scored two points against Utah (Jan. 14) ... hit a three-pointer in seven minutes against Arizona State (Feb. 4) ... played five minutes against USC (Feb. 9).

2010-11 [California]: Sat out the 2010-2011 season at Cal as a medical redshirt.

Prep: Named the Central Suburban League Player of the Year at New Trier High School ... second team all-state as a senior ... honorable mention all-state as a junior ...played football and baseball ... competed on the AAU Rising Stars club team.

Personal: Alex is the son of Bill and Lee Ann Rossi ... major is finance ... born Sept. 19, 1991.

CAREER HIGHS (at Valpo)	
Points	9, Georgia Southern (11/9/12)
Rebounds	2, Purdue Calumet (12/22/12)
Assists	1, Northern Illinois (11/13/12)
Steals	1, Purdue Calumet (12/22/12)
Blocks	None
FG Made	3, Georgia Southern (11/9/12)
3PT Made	3, Georgia Southern (11/9/12)
FT Made	None

2012-2013 SEASON HIGHS		
Points	9, Georgia Southern (11/9/12)	
Rebounds	2, Purdue Calumet (12/22/12)	
Assists	1, Northern Illinois (11/13/12)	
Steals	1, Purdue Calumet (12/22/12)	
Blocks	None	
FG Made	3, Georgia Southern (11/9/12)	
3PT Made	3, Georgia Southern (11/9/12)	
FT Made	None	

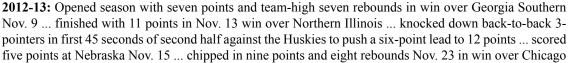


Men's Basketball Game Notes

Contact: AARON LEAVITT Aaron.Leavitt@valpo.edu Office: 219.464.6953 Cell: 219.476.6680 www.valpoathletics.com Valpo Sports Media Relations Athletics-Recreation Center 1009 Union Street Valparaiso IN 46383

#12 Ben Boggs

Guard * 6'4" * 185 lbs. * Senior Roanoke, Va. * Hidden Valley [Virginia Tech]





State ... tallied eight points in Nov. 24 victory over Bethune-Cookman ... scored six points and shut down IPFW leading scorer Frank Gaines defensively in second half of Dec. 5 win ... was a perfect 5-of-5 from the floor, including a 3-pointer, for 11 points Dec. 17 at Oakland ... scored season-high 12 points Dec. 20 in victory over IUPUI ... matched season high the next time out as well, again scoring 12 points Dec. 22 in win over Purdue Calumet ... scored five points over two possessions with under six minutes to play to give Valpo the lead for good in Dec. 29 win at Murray State ... sat out Jan. 4 game vs. Cleveland State due to injury, his first DNP since becoming eligible 10 games into the 2011-12 season ... after sitting out first half Jan. 9 at UIC, played seven second-half minutes, scoring a basket in the final 30 seconds to help secure the win.

2011-12: Sat out first semester due to NCAA transfer regulations ... debuted Dec. 17 against Oakland ... eventually played in 24 games, starting each of the Crusaders' last 20 contests ... averaged 4.5 points and 3.2 rebounds per game ... shot over 80% from the free throw line ... scored seven points in his Valpo debut against the Grizzlies ... tallied six points each in games at IUPUI (Dec. 23) and versus Green Bay (Dec. 31) ... pulled down season-best eight rebounds in win over Youngstown State (Jan. 13) ... registered first double-digit scoring game at Loyola (Jan. 19), shooting 5-of-6 from floor ... hit all three of his 3-point attempts against the Ramblers ... posted season-high 17 points to go with seven rebounds at Green Bay (Jan. 26) ... was a perfect 5-for-5 from behind the arc and 6-for-7 overall ... tallied eight points and six rebounds at Milwaukee (Jan. 28) ... pulled down six rebounds against Wright State (Feb. 4) and at Loyola Marymount (Feb. 17) ... scored 11 points, including hitting all seven of his free throw attempts, in regular season finale win over Butler (Feb. 24) ... named to the Horizon League Academic Honor Roll ... member of the NABC Honors Court.

Virginia Tech: Appeared in 25 games off the bench for the Hokies as a freshman ... played in four games last season before transferring at the semester break ... totaled 61 points and 35 rebounds for Virginia Tech ... an ACC All-Academic Team selection.

Prep: A three-year letterwinner for the Titans ... ranked as high as the No. 26 shooting guard nationally in his class by ESPN.com ... First Team All-State, All-Region and All-District selection as a sophomore and a junior ... also named Metro Player of the Year and Roanoke Times Timesland Player of the Year in 2008 as a junior ... missed senior season due to injury ... ended career as a 1,000-point scorer ... played AAU basketball for East Coast Fusion.

Personal: Ben is the son of John and Sherry Boggs ... major is sports management ... born July 12, 1990.

CAREER HIGHS (at Valpo)	
Points	17, at Green Bay (1/26/12)
Rebounds	8, twice (M.R. 11/23/12)
Assists	4, at Cleveland State (2/9/12)
Steals	2, three times (M.R. 1/2/13)
Blocks	1, twice (M.R. 2/2/12)
FG Made	6, at Green Bay (1/26/12)
3PT Made	5, at Green Bay (1/26/12)
FT Made	7, Butler (2/24/12)

2012-2013 SEASON HIGHS		
Points	12, twice (M.R. 12/22/12)	
Rebounds	8, Chicago State (11/23/12)	
Assists	2, IUPUI (12/20/12)	
Steals	2, Loyola (1/2/13)	
Blocks	None	
FG Made	5, twice (M.R. 12/20/12)	
3PT Made	3, Northern Illinois (11/13/12)	
FT Made	4, twice (M.R. 12/29/12)	



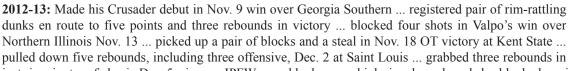
Men's Basketball Game Notes

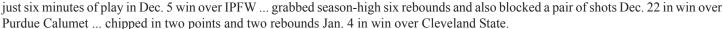
Contact: AARON LEAVITT Aaron.Leavitt@valpo.edu **Office:** 219.464.6953 **Cell:** 219.476.6680 www.valpoathletics.com

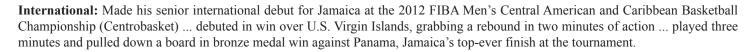
Valpo Sports Media Relations Athletics-Recreation Center 1009 Union Street Valparaiso IN 46383

#14 Vashil Fernandez

Forward * 6'10" * 240 lbs. * Sophomore Kingston, Jamaica/Princeton Day [Md.] Academy







2011-12: Sat out his first season at Valparaiso.

Prep: Concluded high school career last season at Princeton Day Academy in Maryland ... came on strong later in the season, posting a double-double over the second half of the year while also registering nearly five blocks per game ... helped Princeton Day to National Christian Schools Athletics Association (NCSAA) regional title ... previously played at Calabar H.S. in Jamaica ... averaged nearly a triple-double in points, rebounds and blocked shots ... led conference during 2009-2010 season in both rebounds and blocked shots ... one of the founding players of the Jamaica Basketball Academy ... academically, ranked first in class in both 2008-2009 and 2009-2010.

Personal: Vashil is the son of Sophia Green ... major is international business ... born January 16, 1992.

CAREER HIGHS	
Points	5, Georgia Southern (11/9/12)
Rebounds	5, at Saint Louis (12/2/12)
Assists	1, four times (M.R. 12/5/12)
Steals	1, twice (M.R. 11/18/12)
Blocks	4, Northern Illinois (11/13/12)
FG Made	2, Georgia Southern (11/9/12)
3PT Made	None
FT Made	2, IPFW (12/5/12)

2012-2013 SEASON HIGHS		
Points	5, Georgia Southern (11/9/12)	
Rebounds	6, Purdue Calumet (12/22/12)	
Assists	1, four times (M.R. 12/5/12)	
Steals	1, twice (M.R. 11/18/12)	
Blocks	4, Northern Illinois (11/13/12)	
FG Made	2, Georgia Southern (11/9/12)	
3PT Made	None	
FT Made	2. IPFW (12/5/12)	



Men's Basketball Game Notes

Contact: AARON LEAVITT Aaron.Leavitt@valpo.edu

Office: 219.464.6953 Cell: 219.476.6680 www.valpoathletics.com Valpo Sports Media Relations Athletics-Recreation Center 1009 Union Street Valparaiso IN 46383

#15 Erik Buggs

Guard * 5'11" * 160 lbs. * 5th/Senior Memphis, Tenn. * Mitchell

2012-13: Opened season with six-point, nine-assist game in Nov. 9 win over Georgia Southern ... nine assists markeda new career high ... handed out seven assists to go with four points, three rebounds and two steals in win over Northern Illinois Nov. 13 ... set career high with seven FTs and went 4-4 from the floor en route to 15 points in OT win at Kent State Nov. 18 ... 15 points marked the most since his third career game ... tallied six assists, four rebounds and four points in Nov. 23 win over Chicago State ... scored seven points and handed out three assists without a turnover in 32 minutes of action against IPFW Dec. 5 ... dished out six assists Dec. 8 at #18/20 New Mexico ... came off the bench in Dec. 20 win over IUPUI, breaking a string of 70 consecutive starts ... scored eight points in the win over the Jaguars ... tallied nine points and a pair of steals Jan. 2 versus Loyola ... matched career best with four steals to go with five points and three assists Jan. 4 in win over Cleveland State.

2011-12: One of two players to start all 34 games for the Brown and Gold ... led the Crusaders with 103 assists ... finished tenth in the Horizon League averaging three per game ... boasted seventh best assist to turnover ratio (1.4) in the Horizon League ... added 40 steals (1.2/game), placing him tenth in the Horizon League ... scored six points and snatched five rebounds in season-opening loss to Arizona (Nov. 7) ... posted nine points and two steals against Georgia Southern (Nov. 11) ... added six points and five rebounds against IU-Kokomo (Nov. 19) ... registered a season-high 13 points in overtime triumph against Butler (Dec. 3) ... contributed five rebounds, a season-high six assists and three steals versus Northern Illinois (Dec. 20) ... tallied 12 points and four assists against Milwaukee (Dec. 29) ... hit game-winning coast-to-coast layup at the buzzer to clip Detroit 73-71 (Jan. 6) ... matched a season high with six assists against Youngstown State (Jan. 13) ... posted six rebounds and five assists at Loyola (Jan. 19) ... eight points and a season-high seven rebounds at Cleveland State (Feb. 9) ... scored nine points in regular season finale against Butler (Feb. 24) ... produced 11 points and three rebounds in win against Butler in semifinal action of the Horizon League Championships (March 3).

2010-11: Appeared in all 35 games as a redshirt sophomore for the Crusaders, starting 34 times ... averaged 2.8 points, 2.4 rebounds and a team-best 3.1 assists per game ... ranked ninth in the Horizon League in assists and fifth in assist/turnover ratio (1.88) ... tied for team-high honors with six assists and grabbed four rebounds in season opener Nov. 12 against IU Northwest ... pulled down six rebounds and handed out five assists in win over PNC Nov. 18 ... hit first three field goals of season in seven-point effort in win over Texas A&M-CC Nov. 27 ... handed out 12 assists over Lou Henson Award Tournament Dec. 20-21 ... dished out five helpers in win over Eastern Michigan ... set new season high with seven assists in championship game at Oakland Dec. 21 ... also matched season high with seven points against the Grizzlies ... grabbed a career-best eight rebounds in win over Ball State Dec. 28, leading all players ... chipped in season-best seven points and four assists as well against the Cardinals ... matched season high with seven points at Youngstown State in Feb. 5 win ... also grabbed five rebounds against the Penguins while not committing a turnover ... registered six assists against no turnovers in 32 minutes Feb. 21 at Green Bay ... matched season high with seven points and handed out six assists in Feb. 26 win against UIC ... scored all seven of his points in first half of HL quarterfinal win over Detroit Mar. 4 ... added five assists while committing just one turnover against the Titans ... scored season-best eight points in HL semifinal Mar. 5 at Milwaukee while also chipping in four assists.

2009-10: Played in just six games in 2009-2010 for the Crusaders before shutting down for the season due to injury ... awarded a medical redshirt and has three years of eligibility remaining ... scored season-high five points against IU South Bend Nov. 19 ... also came up with three assists and two steals versus IUSB ... grabbed season-best three rebounds in start against Arkansas-Fort Smith Nov. 29 ... tallied four assists versus Troy Nov. 28.

2008-09: Appeared in 29 games for the Crusaders during his freshman campaign ... started 23 times, including each of the first eight games of his career ... kicked off career with three straight double-figure scoring efforts, the first Crusader to do so in over a decade ... opened season with 13-point effort on 6-of-10 shooting in win over Marian Nov. 15 ... scored 11 points, including season-best four free throws, in victory over UCF Nov. 18 ... also registered three steals in win over the Knights ... led Valpo with season-best 16 points against San Diego Nov. 21 ... hit 6-of-10 shots from the field and 3-of-4 from behind the 3-point arc against the Toreros ... posted season-high eight assists Dec. 22 at UCF ... scored ten points on 4-of-5 shooting and hit both of his 3-point attempts in victory over North Park Dec. 30 ... also dished out five assists against the Vikings ... connected on 6-of-10 shots from the field for 14 points in win over Milwaukee Jan. 22 ... also pulled down a season-high seven rebounds versus the Panthers ... handed out five assists at Detroit Feb. 7 ... came up with three steals in winning effort against Loyola Feb. 13 ... hit all three of his shots from the field, scoring ten points and also tallying three steals against Youngstown State Feb. 28.

Prep: Earned four letters in basketball, playing senior season at Mitchell after spending first three years at White Station H.S. ... a McDonald's All-American nominee ... earned All-State honors as a senior ... also was a Tennessee All-Star and Memphis All-Star selection during season at Mitchell ... helped Tigers to berth in state championship game with a 30-5 record ... named region MVP as a junior while playing for White Station ... earned All-District 16 and All-Region 16 AA honors in each of his four seasons of varsity basketball ... team captain as a senior ... also was a Tennessee All-Star and Memphis All-Star selection during season at Mitchell ... District 16 and All-Region 16 AA honors in each of his four seasons of varsity basketball ... team captain as a senior ... also was a Tennessee All-Star and Memphis All-Star selection during season at Mitchell ... District 16 and All-Region 16 AA honors in each of his four seasons of varsity basketball ... team captain as a senior ... also was a Tennessee All-Star and Memphis All-Star selection during season at Mitchell ... District 16 and All-Region 16 AA honors in each of his four seasons of varsity basketball ... team captain as a senior ... also was a Tennessee All-Star and Memphis All-Star selection during season at Mitchell ... also was a Junior while playing for White Station ... also was a Tennessee All-Star and Memphis All-Star selection during season at Mitchell ... also was a Junior while playing for White Station ... also was a Tennessee All-Star and Memphis All-Star selection during season at Mitchell ... also was a Junior while playing for White Station ... also was a Tennessee All-Star and Memphis All-Star selection during season at Mitchell ... also was a Junior while playing for White Station ... also was a Junior while playing for White Station ... also was a Junior while playing for White Station ... also was a Junior while playing for White Station ... also was a Junior while Station ... also was a Junior while Station ... also was a Juni

CAREER HIGHS	
Points	16, vs. San Diego (11/21/08)
Rebounds	8, Ball St. (12/28/10)
Assists	9, Georgia Southern (11/9/12)
Steals	4, twice (M.R. 1/4/13)
Blocks	1, 14 times (M.R. 1/4/13)
FG Made	6, four times (M.R. 12/29/11)
3PT Made	3, vs. San Diego (11/21/08)
FT Made	7, at Kent State (11/18/12)

varsity basketoaii ... team capitain as a senior ... also ran track and field and played football ... earned First Tennessee Academic All-Star accolades ... a member of National Honor Society.

Personal: Erik is the son of Steven and Katheryn Buggs ... has one daughter, Kyleigh ... major is sports management ... born January 30, 1990.

2012-2013 SEASON HIGHS	
Points	15, at Kent State (11/18/12)
Rebounds	4, three times (M.R. 12/17/12)
Assists	9, Georgia Southern (11/9/12)
Steals	4, Cleveland State (1/4/13)
Blocks	1, three times (M.R. 1/4/13)
FG Made	4, three times (M.R. 1/2/13)
3PT Made	1, twice (M.R. 1/2/13)
FT Made	7, at Kent State (11/18/12)



Men's Basketball Game Notes

Contact: AARON LEAVITT Aaron.Leavitt@valpo.edu

Office: 219.464.6953 Cell: 219.476.6680 www.valpoathletics.com

Valpo Sports Media Relations Athletics-Recreation Center 1009 Union Street Valparaiso IN 46383

#23 Matt Kenney

Guard * 6'4" * 205 lbs. * Senior Mooresville, Ind. * Mooresville

2012-13: Opened season with seven points against Georgia Southern in Nov. 9 win ... busted out with 16 second-half points in Nov. 13 victory over Northern Illinois ... hit all six of his shot attempts in the second half, all within a span of 9:31, after not scoring in the first half ... ended game 6-of-8 from the field ... tallied six rebounds and three assists Nov. 15 at Nebraska ... went for 16 points, six rebounds and five assists off the bench Nov. 18 in OT win at Kent State ... matched career high with seven assists while not committing a turnover in Nov. 23 win over Chicago State ... grabbed six rebounds in win over Bethune-Cookman Nov. 24 ... hit a pair of 3-pointers en route to tying for team-high honors with 10 points Dec. 2 at Saint Louis ... inserted into starting lineup for first time this season Dec. 20 against IUPUI ... responded with 15 points, six assists and four rebounds in the win over the Jaguars ... handed out team-high four assists in Dec. 22 win at Murray State ... led Crusaders with 14 points in Jan. 4 win over Cleveland State ... hit four late free throws to secure Jan. 9 win at UIC.





2011-12: Played in 33 games as a junior, earning 14 starting assignments ... started the first 14 games he appeared in ... led team with 27 blocks on the season ... averaged 7.3 points and 4.5 rebounds per game... shot 48.6 percent from the field ... third on the team with 35 steals, just over one per contest ... contributed 12-point, five-rebound effort against Georgia Southern (Nov. 11) ... added seven points and seven rebounds against Holy Cross (Nov. 14) ... near double-double (11 points, nine rebounds) against Akron ... also added five assists against the Zips (Nov. 18) ... turned in 10 points against IU-Kokomo (Nov. 19) ... scored nine points to go along with four rebounds and four assists against Duquesne (Nov. 20) ... tallied seven points and four rebounds to kick off Horizon League play at Butler ... connected on three-point play with 32 seconds remaining in overtime to trigger win against the Bulldogs (Dec. 3) ... scored 13 points on 5-of-10 shooting against IPFW (Dec. 7) ... produced 12 points and four boards versus Bowling Green (Dec. 10) ... added seven points, eight rebounds and matched career-high with seven assists against Oakland (Dec. 17) ... posted nine points and two steals at Northern Illinois (Dec. 20) ... balanced effort against IUPUI ... nine points, five boards, six assists and a season-high four steals (Dec. 23) ... four points and nine rebounds versus Milwaukee (Dec. 29) ... came off the bench to score a season-high 21 points against Green Bay (Dec. 31) ... near double-double with 10 points and nine rebounds against Cleveland State (Jan. 15) ... matched a career high with four blocks at UIC (Jan. 21) ... registered 11 points and four assists versus Wright State (Feb. 4) ... scored 14 points to go along with seven rebounds, five assists and two blocks against UIC (Feb. 14) ... eight-point, six-rebound effort against Loyola (Feb. 21) ... scored seven points and grabbed 10 rebounds in the Horizon League Championship title game (March 6).

2010-11: Appeared in 32 games in his sophomore year at Valpo, starting three times ... averaged 6.0 points, 3.9 rebounds and 2.4 assists per game ... increased averages to 7.6 ppg and 4.7 rpg in Horizon League play ... scored eight points and grabbed six defensive rebounds in season-opening win over IU Northwest Nov. 12 ... connected on 4-of-4 from the field en route to 11 points against PNC Nov. 18 ... matched season high with 11 points, including perfect 4-of-4 effort from the foul line, Nov. 26 against Northern Colorado ... set new season highs with 16 points and eight rebounds in 21 minutes off the bench Jan. 16 at Detroit ... took advantage of second start of the year, tallying 11 points, six rebounds and tying season high with five assists in Jan. 21 win over Milwaukee ... tied his career high with five steals against Green Bay Jan. 23 ... also posted 13 points, seven rebounds and four assists versus the Phoenix ... matched season-best with 16 points against Butler Jan. 29 ... played 30 minutes off the bench Feb. 3 at Cleveland State, going for six points, eight rebounds and six assists ... set new season high for assists and tied career best in rebounds against the Vikings ... reached double figures for fifth time in six games with 10 points in win at Youngstown State Feb. 5 ... paced the Crusaders with seven rebounds Feb. 16 at Milwaukee ... posted six boards and a career-high tying seven assists Feb. 21 at Green Bay ... scored eight points, grabbed seven rebounds and dished out four assists in win over Detroit Mar. 4 in HL quarterfinal action. 2010-11: Appeared in 32 games in his sophomore year at Valpo, starting three times ... averaged 6.0 points, 3.9 rebounds and 2.4 assists per game ...

2009-10: Saw action in all 32 games as a rookie with the Crusaders, starting on five occasions ... averaged 5.3 ppg, 2.3 rpg and 2.3 apg as a freshman ... increased averages to 13.2 ppg, 4.8 rpg and 3.0 apg in final five games of season ... scored in double figures five times during rookie campaign ... had a monster game in win over Loyola Feb. 17, hitting on 9-of-13 from the floor, including 3-of-5 from behind the 3-point line, and 6-of-7 from the free throw stripe for career-high 27 points ... also grabbed six rebounds against the Ramblers ... effort against Loyola came one game after then-season best 15 points at Youngstown State Feb. 13 ... had perhaps best all-around effort of freshman year against the Penguins, also tallying season bests of eight rebounds and five steals along with five assists ... scored 11 points Nov. 28 versus Troy, Jan. 31 at Green Bay (on 4-of-4 shooting) and Feb. 20 at Bowling Green ... registered career-high seven assists in win over Arkansas-Fort Smith Nov. 29 ... blocked season-best four shots in winning effort over Detroit Feb. 6 ... scored 10 points on 4-of-5 shooting in New Year's Eve win over Milwaukee ... grabbed six rebounds and dished out four assists in win over UIC Feb. 8.

Prep: A three-year letterwinner for the Pioneers ... named an Indiana All-Star following his senior year ... scored 19 points over the two-game series against the Kentucky All-Stars ... named conference Player of the Year as a senior while also earning All-State accolades ... received Indiana Top 40 honors ... also named the Metro-West Player of the Year ... appeared in North/South All-Star Game as well as Hickory Husker All-Star Game ... finished

CAREER HIGHS	
Points	27, Loyola (2/17/10)
Rebounds	10, Detroit (3/6/12)
Assists	7, three times (M.R. 11/23/12)
Steals	5, twice (M.R. 1/23/11)
Blocks	4, twice (M.R. 1/21/12)
FG Made	9, Loyola (2/17/10)
3PT Made	4, Green Bay (12/31/11)
FT Made	6, twice (M.R. 1/16/11)

his prep career as a member of Mooresville's 1,000 point club ... also earned two letters in football ... named to All-State and All-Conference squads on the gridiron as a junior.

Personal: Matt is the son of Kevin and Bonnie Kenney ... sister Lauren played for the Crusader women's basketball team ... major is sports management ... born January 14, 1991.

2012-20	13 SEASON HIGHS
Points	16, twice (M.R. 11/18/12)
Rebounds	6, three times (M.R. 11/24/12)
Assists	7, Chicago State (11/23/12)
Steals	2, twice (M.R. 12/22/12)
Blocks	1, four times (M.R. 1/9/13)
FG Made	6, three times (M.R. 12/20/12)
3PT Made	3, twice (M.R. 1/4/13)
FT Made	4, at UIC (1/9/13)



Men's Basketball Game Notes

Contact: AARON LEAVITT Aaron.Leavitt@valpo.edu

Office: 219.464.6953 Cell: 219.476.6680 www.valpoathletics.com Valpo Sports Media Relations Athletics-Recreation Center 1009 Union Street Valparaiso IN 46383

#45 Ryan Broekhoff

Forward * 6'7" * 215 lbs. * Senior Frankston, Victoria, Australia * Australian Institute of Sport

A preseason First Team All-Horizon League selection entering his senior year.

2012-13; Opened season with efficient performance in Nov. 9 win over Georgia Southern ... scored 14 points on 4-5 FG (2-3 3PT) and 4-4 FT ... scored 16 of Valpo's 23 first-half points in 69-46 win over Northern Illinois Nov. 13 ... ended the night with 20 points and 13 rebounds, reaching a double-double just 24:32 into the game ... led Crusaders with 10 rebounds at Nebraska Nov. 15, but scored just eight points on 2-of-10 shooting ... scored 15 points in OT win at Kent State Nov. 18 ... scored 15 points in Nov. 23 win over Chicago State ... matched career high in the first half alone Nov. 24 in win over Bethune-Cookman, scoring 26 points in the first 20 minutes ... ended the night with a career-best 30 points (8-11 FG, 3-5 3PT, 11-11 FT) to go with seven rebounds ... tied for team-high honors with 10 points and lead way with seven rebounds Dec. 2 at Saint Louis ... led Valpo with 21 points, nine rebounds and four assists in Dec. 5 win over IPFW ... paced all players with 24 points, including a season-high five 3-pointers, and seven rebounds Dec. 18 at #18/20 New Mexico ... tallied 15 points (6-6 FT) and nine rebounds Dec. 15 in win at Missouri State ... picked up second double-double of season Dec. 17 at Oakland (10 pts, 10 reb) ... led Crusaders with 17 points and nine rebounds in win over IUPUI Dec. 20 ... sat out Dec. 22 game against Purdue Calumet ... returned to action Dec. 29 at Murray State with team-high 18 points and eight rebounds in winning effort ... totaled 15 points, seven rebounds and four assists Jan. 2 versus Loyola ... picked up third double-double of the year in Jan. 4 win over Cleveland State (10 pts, 12 reb) ... followed up with another double-double Jan. 9 as Valpo downed UIC, leading the Crusaders with 21 points and 10 rebounds.

Summer 2012: One of 25 players on the 2012 Australian Boomers basketball squad... one of 12 Australian players to be named to the Australian Boomers squad which faced China in the YouYi Games series ... saw 23 minutes of action over the three games in the series, making his senior international debut while scoring four points and grabbing a pair of rebounds ... invited to the Melbourne training camp for the Farewell Series against Greece ... was one of 15 finalists for a spot on the 12-player team which represented Australia in the 2012 Olympic Games. 2011-12: Named Horizon League Player of the Year after being tabbed a preseason Second Team All-Horizon League selection ... received Honorable Mention All-American accolades from the Associated Press ... started all 34 games for the Crusaders ... led team with 14.9 points and 8.5 rebounds per game ... paced Horizon League in rebounding ... reached double figures in points in all but five games ... tallied six 20-point performances ... posted 12 double-doubles (points and rebounds) ... started junior campaign with 18 points and nine rebounds at Arizona (Nov. 7) ... earned first double-double of the season with 22 points and 13 rebounds against Georgia Southern (Nov. 11) ... registered double-double (13 points, 11 rebounds) in win against Akron (Nov. 18) ... scored a career-high 21 points and grabbed 13 rebounds in win against Duquesne in the 2K Sports Classic Benefiting Coaches vs. Cancer (Nov. 20) ... MVP of the Valparaiso Subregional of the 2K Sports Classic seven points and 11 rebounds in loss to No. 3 Ohio State (Nov. 25) ... opened Horizon League play with 13 points and 12 rebounds in overtime victory over Butler (Dec. 3) ... led all Crusaders with 20 points in loss to IPFW (Dec. 7) ... totaled 20 points, nine rebounds and four steals against Bowling Green (Dec. 10) ... contributed a double-double (18 points, 12 rebounds) in loss to Oakland (Dec. 17) ... 19-point, 11-rebound effort at Northern Illinois (Dec. 20) ... tallied double-double -18 points, 12 boards – versus Milwaukee (Dec. 29) ... 15 points, seven rebounds and a season-high five steals against Green Bay (Dec. 31) ... posted double-double at Wright State with 18 points (6-of-8 shooting) and 14 rebounds (Jan. 8) ... matched season-high with six assists versus Cleveland State (Jan. 15) ... near double-double with 14 points and nine rebounds at Green Bay (Jan. 26) ... career-high 26 points versus Detroit ... 6-for-6 from behind the arc (Feb. 2) ... totaled 24 points, including six three-pointers at Cleveland State (Feb. 9) ... turned in double-doubl

Summer 2011: Represented Australia at the 26th World University Games this past summer ... tied for team-high scoring honors for Australia, averaging 10.9 points per game ... scored in double figures on five occasions, including a personal-best 19 points in a win over Hong Kong ... ripped down at least five rebounds in each of Australia's last four games, led by an eight-rebound effort against Israel.

2010-11: Appeared in all 35 games as a sophomore, starting 34 times ... third on the team in scoring with 10.3 ppg; led squad with 5.2 rpg ... led Horizon League, hitting at a 44.8% clip from 3-point range ... led the Crusaders with 39 blocked shots on the year, ranked sixth in the HL with 1.1 blocks/game ... also ranked among the league's top-10 in 3-pointers made/game (1.8, 7th) and assist/turnover ratio (1.54, 8th) ... scored 18 points on 7-of-11 shooting in opener Nov. 12 against IU Northwest ... posted team-high totals of 18 points and nine rebounds in win over PNC Nov. 18 ... led all players with a career-high 23 points at Ohio Nov. 23 ... drilled all four of his second-half 3-point attempts en route to 15 points in comeback win over Northern Colorado Nov. 27 ... grabbed 10 rebounds in league win Jan. 7 over Youngstown State ... knocked down three triples, the last of which gave Valpo a six-point lead with 30 seconds to play, in win Jan. 9 against Cleveland State ... went 5-of-6 from behind the arc for 15 points Jan. 23 against Green Bay ... tied for team-high honors with 16 points, 14 of which came in the second half and overtime, in Jan. 29 win over Butter ... picked up first career double-double Feb. 3 at Cleveland State, going for 15 points and 11 rebounds ... followed with another double-double next time out at Youngstown State, recording 11 points and 14 rebounds ... 14 caroms marked new career high on the glass ... filled up the stat sheet in win over Detroit Feb. 10, posting 17 points, five rebounds, five assists, five steals and three blocks ... posted second-highest scoring game of career Feb. 16 at Milwaukee, tallying 21 points, including four 3-pointers ... scored 10 points and grabbed team-high seven rebounds in Feb 19 win over Missouri State ... went 5-of-6 from behind the arc in 20-point effort at Green Bay Feb. 21 ... narrowly missed a double-double in regular season finale Feb. 26 against UIC, going for nine points and nine rebounds ... broke three-game shooting slump with three triples M

2009-10: Played in all 32 games as a freshman for the Crusaders, starting six times ... averaged 6.4 ppg and 4.0 rpg on the year ... scored in double figures seven times and pulled down double-digit rebounds twice ... scored career-high 20 points in just 18 minutes of play at Loyola Jan. 23 ... connected on 6-of-8 attempts from 3-point range in the win over the Ramblers ... scored 18 points, including four trifectas, and grabbed nine rebounds Feb. 8 against UIC ... went for 17 points and eight rebounds in just 17 minutes against Concordia (Wis.) Dec. 19 ... ripped down season-best 13 rebounds, including five on the offensive end, Feb. 4 versus Wright State ... reached double figures in rebounding again just two days later, pulling down 11 total rebounds, including 10 defensive, in Feb. 6 win over Detroit ... scored in double figures for the first time Nov. 27 at Georgia Southern, connecting on three 3-pointers en route to 14 points ... registered season-best four assists at IPFW Dec. 22 ... went 6-of-8 from the floor in 13-point, eight-rebound, three-block effort in win over Cleveland State Jan. 16 ... ripped down pine boards, including five on the offensive and in just 14 minutes against Detroit March 2 down nine boards, including five on the offensive end, in just 14 minutes against Detroit March 2.

Summer 2009: Was a fixture in the starting lineup for the Australian squad at the 2009 FIBA U19 World Championships in New Zealand ... averaged 7.0 points and a team-best 7.1 rebounds per game for Australia, which finished the tournament in fourth place with a 7-2 overall record.

30, Bethune-Cookman (11/24/12) 16, Butler (3/3/12) 6, twice (M.R. 1/15/12)

5, twice (M.R. 12/31/11) Steals 4, #19/18 Purdue (12/7/10) **Blocks FG Made** 9, at Ohio (11/23/10) **3PT Made** 6, three times (M.R. 2/9/12)

CAREER HIGHS

Points

Assists

Rebounds

FT Made 13, at Georgia Southern (11/11/11)

Prep: Spent two years in the basketball program at the prestigious Australian Institute of Sport ... alums from the AIS program include Andrew Bogut, Luc Longley, Patrick Mills and A.J. Ogilvy ... named Australian Junior Male Player of the Year on July 10, 2008 ... won gold medals at U20 and U18 national Australian championships ... named MVP of the U20 Australian national championship ... previously played for The Peninsula School ... was named to the Associated Grammar Schools Victoria All-Star team in 2007.

Personal: Ryan is the son of Jo Toebelman and Kevin Toebelman (step-father) and Wilm Broekhoff (father) ... major is exercise science ... born August 23, 1990.

2012-2013 SEASON HIGHS

Points	30, Bethune-Cookman (11/24/12)
Rebounds	13, Northern Illinois (11/13/12)
Assists	4, three times (M.R. 1/2/13)
Steals	3, at Saint Louis (12/2/12)
Blocks	3, at Missouri State (12/15/12)
FG Made	8, twice (M.R. 12/8/12)
3PT Made	5, at #18/20 New Mexico (12/8/12)
FT Made	11. Bethune-Cookman (11/24/12)



Men's Basketball Game Notes

Contact: AARON LEAVITT Aaron.Leavitt@valpo.edu

Office: 219.464.6953 Cell: 219.476.6680 www.valpoathletics.com

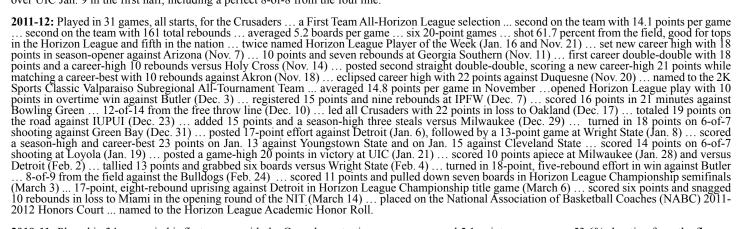
Valpo Sports Media Relations Athletics-Recreation Center 1009 Union Street Valparaiso IN 46383

#55 Kevin Van Wijk

Forward * 6'8" * 240 lbs. * Senior Hoofddorp, Netherlands Katholieke Scholengemeenschap Hoofddorp

A preseason First Team All-Horizon League selection entering his senior season.

2012-13: Opened season with team-high 16 points in Nov. 9 win over Georgia Southern ... went 5-for-8 from floor and 6-for-7 from the free throw line in just 20 minutes against the Eagles ... led Valpo with 20 points at Nebraska on Nov. 15 ... also pulled down six rebounds against the Huskers ... posted a career-high 25 points in Nov. 18 OT win at Kent State ... hit career-best 13-14 from FT line and also went 6-8 from the floor in the victory ... went for 12 points, all in the second half, and eight rebounds in Nov. 23 win over Chicago State ... scored 19 points, including 14 in the second half, and grabbed eight rebounds in victory over Bethune-Cookman Nov. 24 ... tied for team-high honors with 10 points (6-6 FT) at Saint Louis Dec. 2 ... posted 12 points and six rebounds in Dec. 5 win over IPFW ... narrowly missed double-double in Dec. 15 win at Missouri State, tallying nine points and nine rebounds ... scored 11 points on 4-of-6 shooting Dec. 17 at Oakland ... posted 15 points, going 5-5 from the floor, in just 19 minutes in win over IUPUI Dec. 20 ... tallied 10 points and seven rebounds in just 17 minutes in Dec. 22 win against Purdue Calumet ... registered eight points and nine rebounds Dec. 29 in win at Murray State ... posted 10 points and seven rebounds Jan. 2 versus Loyola ... scored 14 of his 16 points in win over UIC Jan. 9 in the first half, including a perfect 8-of-8 from the foul line.



2010-11: Played in 34 games in his first season with the Crusaders, starting once ... averaged 5.1 points per game on 53.6% shooting from the floor ... made his Crusader debut with five points in 17 minutes off the bench against IU Northwest Nov. 12 ... tied for team-high scoring honors with 10 points at #7/6 Kansas Nov. 15 ... poured in 17 points and also grabbed seven rebounds in win over PNC Nov. 18 ... hit 5-of-7 from the floor and 7-of-9 from the charity stripe against the Panthers ... grabbed four rebounds in just seven minutes of action Dec. 2 at UIC ... scored nine points and pulled down four rebounds in the first half of win at Loyola Dec. 4 ... led the Crusaders with 16 points in win over IPFW Dec. 18 ... hit 6-of-8 from the floor while being fouled on five of his six makes ... also set a new career best with four blocked shots, all in the second half ... set new career high with three assists to go alone with six points Jan. 1 at Butler ... scored nine points and grabbed four rebounds in league win Jan. 7 over Youngstown State ... tallied eight points and pulled down four rebounds, all on the offensive end, in Jan. 14 win at Wright State ... hit both his shot attempts and also came up with two steals in Jan. 29 win over Butler ... went 3-of-4 from the floor en route to eight points Feb. 21 at Green Bay ... scored all eight of his points in the first half in first round win over Youngstown State Mar. 1 ... also blocked two shots and set a season high with three steals ... scored six points, including a pair of key buckets midway through the second half, in HL quarterfinal victory against Detroit Mar. 4.

Prep: Most recently spent a season in the Post Graduate program at the Canarias Basketball Academy in the Canary Islands ... brings experience in both

	CAREER HIGHS
Points	25, at Kent State (11/18/12)
Rebounds	10, three times (M.R. 3/14/12)
Assists	3, twice (M.R. 2/2/12)
Steals	3, three times (M.R. 11/9/12)
Blocks	4, IPFW (12/18/10)
FG Made	10, Cleveland State (1/15/12)
3PT Made	None
FT Made	13, at Kent State (11/18/12)

national and continental competition to the Crusaders ... led all players at the 2007 Spanish Junior Championships with 13 rpg ... was also a member of the All-Tournament Team while playing for Gran Canaria ... led the Netherlands at the 2005 U16 European Championships, averaging 15.6 ppg and 11.7 rpg.

Personal: Kevin is the son of Henk and Lydia Van Wijk ... major is Spanish ... born April 17, 1989.

2012-2	2013 SEASON HIGHS
Points	25, at Kent State (11/18/12)
Rebounds	9, twice (M.R. 12/29/12)
Assists	2, twice (M.R. 1/4/13)
Steals	3, Georgia Southern (11/9/12)
Blocks	1, seven times (M.R. 1/2/13)
FG Made	6, twice (M.R. 11/18/12)
3PT Made	None
FT Made	13, at Kent State (11/18/12)





Contact: AARON LEAVITT Aaron.Leavitt@valpo.edu

Office: 219.464.6953 Cell: 219.476.6680 www.valpoathletics.com

Valpo Sports Media Relations Athletics-Recreation Center 1009 Union Street Valparaiso IN 46383

Exhibition #1 Valpo 90, St. Joseph's (Ind.) 62

Official Basketball Box Score – Game Totals – Final Statistics Saint Joseph's (Ind.) vs Valparaiso 10/27/12 7:05 p.m. at Valparaiso, Ind. (ARC)

Saint Joseph's (Ind.) 62

au	Player	FG-FGA	FG-FGA	FT-FTA	Off	Def	Tot	PF	TP	Α	то	Blk	Stl	Min
24	ELLISON JR, Damon f	3-9	0-2	4-5	1	2	3	2	10	0	1	0	0	20
42	MARTINEZ, D.J. f	1-2	0-0	2-2	0	0	0	4	4	0	0	0	0	9
01	SLOAN, Dayvon g	1-8	1-4	1-2	0	1	1	3	4	3	0	0	3	24
03	CLIFTON, Corey g	5-12	1-3	0-1	1	2	3	1	11	0	- 1	0	0	21
22	LIPTON, Michael g	2-8	1-1	0-0	5	3	8	2	5	3	- 1	0	0	21
04	FRANCIS, Samuel	3-6	1-1	2-2	0	2	2	2	9	4	0	0	0	24
05	GRIER, Maiscei	4-10	1-2	0-0	0	3	3	1	9	0	4	1	0	21
15	STONEWALL, Tealgil	0-1	0-0	0-0	0	2	2	1	0	0	0	0	0	9
23	GORE, Dawson	0-0	0-0	1-2	0	0	0	0	1	0	0	0	0	1
30	REBHOLZ, Ryan	2-6	1-3	0-0	1	1	2	0	5	0	0	0	0	21
31	WEISHAAR, Clayton	0-1	0-0	0-0	0	0	0	0	0	0	0	0	0	1
34	RAY IV, Will	0-0	0-0	0-0	0	0	0	0	0	0	0	0	- 1	1
40	ZEKOVIC, Danilo	0-1	0-1	0-0	0	1	1	0	0	0	2	0	0	6
45	KOJCINOVIC, Aleksa	2-8	0-2	0-0	1	1	2	1	4	- 1	- 1	0	0	21
	Team				4	0	4				1			
	Totals	23-72	6-19	10-14	13	18	31	17	62	11	11	1	4	200

FG % 1st Half: 3FG % 1st Half	35.9% 30.0%	2nd half: 2nd half:	27.3%	Game:	31.9% 31.6%
FT % 1st Half:	50.0%	2nd half:	75.0%		71.4%

Stl Min	Blk S	TO	Α	TP	PF	Tot	Def	Off	FT-FTA	FG-FGA	FG-FGA		Player	au
0 28	1	4	1	19	4	8	8	0	6-6	1-3	6-10	f	CAPOBIANCO, Bobby	05
0 23	1	- 1	2	16	0	4	3	1	5-5	1-3	5-7	f	BROEKHOFF, Ryan	45
0 26	0	2	3	9	3	2	2	0	0-0	1-3	4-6	g	BOGAN, Will	03
1 17	0	2	1	12	1	5	5	0	3-4	3-4	3-4	g	BOGGS, Ben	12
2 24	2	2	5	4	3	2	1	1	0-0	0-1	2-6	g	BUGGS, Erik	15
1 22	2	2	0	7	0	4	2	2	2-2	1-3	2-7		COLEMAN, Jordan	02
0 17	0	0	6	0	0	2	2	0	0-0	0-3	0-3		ROSSI, Alex	10
1 21	2	3	1	8	2	10	7	3	0-0	0-0	4-6		FERNANDEZ, Vashil	14
1 22	0	2	3	15	1	5	5	0	2-2	3-5	5-7		KENNEY, Matt	23
						2	1	1					Team	
6 200	8	18	22	90	14	44	36	8	18-19	10-25	31-56		Totals	
2 0 2		2 0 3 2	Ŭ	15	0 0 2 1	5	2 7 5	0 3 0	2-2 0-0 0-0 2-2	1-3 0-3 0-0 3-5	2-7 0-3 4-6 5-7	y	COLEMAN, Jordan ROSSI, Alex FERNANDEZ, Vashil KENNEY, Matt Team	02 10 14

FT % 1st Half: 8-9 88.9% 2nd half: 10-10 100.0% Game: 18-19 94.7%	FG % 1st Half: 1: 3FG % 1st Half: 5 FT % 1st Half: 5		2nd half: 2nd half: 2nd half:	5-12		Game: Game: Game:	10-25	55.4% 40.0% 94.7%	
---	--	--	-------------------------------------	------	--	-------------------------	-------	-------------------------	--

Score by periods	1st	2nd	Total
Saint Joseph's (Ind.)	32	30	62
Valparaiso	43	47	90

Exhibition #2 Valpo 92, Robert Morris (Ill.) 64

Official Basketball Box Score – Game Totals -- Final Statistics Robert Morris (III.) vs Valparaiso 11/03/12 7:05 pm at Valparaiso, Ind. (ARC)

Robert Morris (III.) 64

ı			Total	3-Ptr		Re	boun	ds							
22	Player		FG-FGA	FG-FGA	FT-FTA	Off	Def	Tot	PF	TP	Α	TO	Blk	Stl	Min
12	SANE, Dema	f	0-1	0-0	0-0	2	1	3	1	0	0	5	1	2	11
32	MONTGOMERY, Sean	f	4-8	2-3	0-0	1	7	8	3	10	5	3	0	0	33
10	ANDERSON, Joshua	g	3-10	3-7	0-1	0	0	0	2	9	1	2	0	1	27
11	DUMAS, Larry	g	8-16	1-3	2-2	1	3	4	3	19	2	3	-1	5	34
22	BRADLEY, Brian	g	3-9	2-4	3-4	0	3	3	2	11	3	2	-1	1	29
14	PLUMMER II, Charles		1-1	0-0	0-0	0	0	0	1	2	3	3	0	0	16
24	McKINNEY, Kashaune		1-4	1-2	1-2	0	1	1	5	4	0	1	-1	1	16
30	COLLINS, Jonathan		0-1	0-0	0-0	0	0	0	1	0	0	0	0	1	4
31	GREENE, Christopher		1-2	0-0	1-2	0	0	0	0	3	0	0	0	0	6
34	WOODS, Ryan		0-0	0-0	0-0	0	0	0	0	0	0	0	0	0	4
44	WILLIAMS, Maurice		2-2	0-0	0-0	0	- 1	1	2	4	2	0	0	1	10
55	SAMBA, Baye		1-2	0-0	0-0	0	1	1	4	2	0	3	0	0	10
	Team					2	0	2							
Ι –	Totals		24-56	9-19	7-11	6	17	23	24	64	16	22	4	12	200
ı															

FG % 1st Half	14-29	48.3%	2nd half	10-27	37.0%	Game	24-56	42.9%	
FG % 1st Half	6-9	66.7%	2nd half	3-10	30.0%	Game	9-19	47.4%	
FT % 1st Half	3-4	75.0%	2nd half	4-7	57.1%	Game	7-11	63.6%	

		Total	3-Ptr		Re	boun	ıds							
22	Player	FG-FGA	FG-FGA	FT-FTA	Off	Def	Tot	PF	TP	Α	TO	Blk	Stl	Min
45	BROEKHOFF, Ryan f	4-10	2-5	5-6	1	6	7	1	15	3	1	0	1	22
55	VAN WIJK, Kevin f	5-6	0-0	4-6	2	4	6	0	14	1	0	0	2	15
03	BOGAN, Will g	2-8	1-7	0-0	0	2	2	0	5	1	6	0	2	29
15	BUGGS, Erik g	6-7	0-1	2-2	1	2	3	3	14	5	2	0	4	25
23	KENNEY, Matt g	3-7	0-3	3-4	0	4	4	3	9	3	1	- 1	3	27
02	COLEMAN, Jordan	0-3	0-2	7-8	3	4	7	0	7	0	2	- 1	1	26
05	CAPOBIANCO, Bobby	8-16	0-3	5-6	6	2	8	0	21	3	2	0	1	29
10	ROSSI, Alex	0-0	0-0	0-0	0	- 1	- 1	0	0	0	0	0	0	4
14	FERNANDEZ, Vashil	3-6	0-0	1-2	2	4	6	2	7	2	2	3	1	23
	Team				2	0	2							
	Table	04.00	0.04	07.04	47	00	40	_	00	40	40		45	000

FG % 1st Half	13-30	43.3%	2nd half	18-33	54.5%	Game	31-63	49.2%	
3FG % 1st Half	1-14	7.1%	2nd half	2-7	28.6%	Game	3-21	14.3%	
FT % 1st Half	12-14	85.7%	2nd half	15-20	75.0%	Game	27-34	79.4%	

-			
Score by periods	1st	2nd	Total
Robert Morris (III.)	37	27	64
Valparaiso	39	53	92

Game #1 Valpo 85, Georgia Southern 54

Official Basketball Box Score -- Game Totals -- Final Statistics Georgia Southern vs Valparaiso 11/09/12 7:30 p.m. at Valparaiso, Ind. (ARC)

Georgia Southern 54 • 0-1

ı			Total	3-Ptr		Rebounds									
22	Player		FG-FGA	FG-FGA	FT-FTA	Off	Def	Tot	PF	TP	Α	TO	Blk	Stl	Min
03	FERGUSON, Eric	f	5-13	0-0	6-9	2	5	7	3	16	1	8	1	2	33
10	BAYNHAM, Marvin	f	2-2	0-0	2-2	4	3	7	4	6	2	- 1	0	0	18
00	ROBERTS, Cleon	g	4-7	1-3	9-12	0	0	0	3	18	0	2	1	2	25
11	BUSSEY, Tre	g	4-5	2-2	0-0	1	2	3	3	10	0	2	0	0	30
24	REED, C.J.	g	0-4	0-3	1-2	0	-1	- 1	3	- 1	2	3	0	- 1	27
01	PERNELL, Jessie		1-5	1-4	0-0	1	0	- 1	0	3	- 1	2	0	2	23
12	HOLMES, Brian		0-1	0-1	0-0	0	- 1	- 1	1	0	0	- 1	0	0	15
23	DANIELS, Chris		0-0	0-0	0-0	0	0	0	0	0	- 1	0	0	0	3
32	BASKERVILLE, Cameron		0-1	0-0	0-0	1	0	- 1	2	0	1	2	0	0	16
34	DUNNICAN, Kameron		0-1	0-0	0-0	0	- 1	- 1	1	0	0	0	0	0	10
	Team					1	0	- 1							
Ι_	Totals		16-39	4-13	18-25	10	13	23	20	54	8	21	2	7	200
;	FG % 1st Half: 7-21 33.3% FG % 1st Half: 1-5 20.0%			-18 50.0 3-8 37.5			16-39 4-13		1.0%						Deadbal Rebound

FT % 1st Half: 6-9 66.7% 2nd half: 12-16 75.0% Game: 18-25 72.0%

Valnaraiso 85 • 1-0

ı				Total	3-Ptr		Re	boun	ds							
ı	22	Player		FG-FGA	FG-FGA	FT-FTA	Off	Def	Tot	PF	TP	Α	TO	Blk	Sti	Min
ı	45	BROEKHOFF, Ryan	f	4-5	2-3	4-4	2	1	3	3	14	2	0	0	1	23
ı	55	VAN WIJK, Kevin	f	5-8	0-0	6-7	2	2	4	3	16	1	2	0	3	20
ı	63	BOGAN, Will	g	2-5	2-5	0-0	0	0	0	0	6	4	1	0	2	26
ı	12	BOGGS, Ben	g	3-8	1-3	0-0	4	3	7	0	7	0	2	0	-1	21
ı	15	BUGGS, Erik	g	2-6	0-1	2-2	2	- 1	3	3	6	9	4	0	2	30
ı	02	COLEMAN, Jordan		4-8	4-4	3-4	2	3	5	1	15	1	1	1	2	24
ı	10	ROSSI, Alex		3-3	3-3	0-0	0	1	- 1	1	9	0	1	0	0	11
ı	14	FERNANDEZ, Vashil		2-2	0-0	1-2	1	2	3	3	5	0	0	0	-1	20
ı	23	KENNEY, Matt		2-6	1-5	2-2	0	2	2	3	7	2	2	0	2	25
ı		Team					1	2	3				1			
ı		Totals		27-51	13-24	18-21	14	17	31	17	85	19	14	1	14	200
ı		FG % 1st Half: 13-28 46.4% FG % 1st Half: 6-13 46.2%			-23 60.9 -11 63.6			27-51 13-24		2.9% 4.2%						Deadball Sebounds

Score by periods	1st	2nd	Total
Georgia Southern	21	33	54
Valparaiso	40	45	85

ast FG - GSU 2nd-01:01, VALPO 2nd-01:51. argest lead - GSU None, VALPO by 42 2nd-04:40.

Points	Paint	T/O	Chance	Break	Bench
GSU	24	18	10	6	3
VALPO	24	36	11	4	36
		re tied -	0 times.		

Game #2

Valpo 69, Northern Illinois 46

Official Basketball Box Score – Game Totals – Final Statistics Northern Illinois vs Valparaiso 11/13/12 7:00 a.m. at Valparaiso, Ind. ARC)

Northern Illinois 46 • 0-2

au	Player				FG-FGA	FG-FGA	FT-FTA	Off	Def	Tot	PF	TP	Α	то	Blk	Stl	Min
13	GRAY, Kevi	n		f	0-2	0-0	0-0	1	3	4	4	0	1	1	0	0	17
21	GRAY, Keith	n		f	3-7	0-0	0-0	0	1	- 1	1	6	0	0	1	1	24
02	SPRINGS, A	Akeem		g	3-10	2-5	0-0	1	2	3	0	8	1	2	0	0	24
05	BAKER, Tra	von		g	1-7	0-3	1-3	0	0	0	1	3	3	1	0	4	24
32	BOLIN, Akse	el		g	4-8	1-2	1-2	4	5	9	3	10	0	1	1	0	27
03	CHRISTIAN	, Anton	е		0-0	0-0	0-0	0	1	- 1	2	0	0	1	0	0	4
10	BOWIE, Dar	rrell			0-4	0-0	0-0	1	2	3	1	0	0	3	0	1	14
11	BALLS, Dav	eon			4-10	1-4	0-0	2	1	3	0	9	2	2	0	2	26
14	MADER, Sa	m			2-6	0-1	0-0	2	2	4	0	4	0	2	3	1	21
15	CRAVATTA	, J.J.			1-4	0-2	0-0	2	0	2	0	2	0	0	0	0	4
24	DAVIS, Mike	e			1-7	0-1	2-2	0	2	2	0	4	0	0	0	1	15
	Team							3	1	4							
	Totals				19-65	4-18	4-7	16	20	36	12	46	7	13	5	10	200
	FG % 1st Half	6-32	18.8%				.4% Ga		19-6		29.2%						Deadball
	FG % 1st Half	2-9	22.2%				.2% Ga		4-18		22.2%					R	ebounds 1.1
	FT % 1st Half	3-4	75.0%	2n	id half	1-3 33	.3% Ga	me	4-7		57.1%						1,1

Valparaiso 69 • 2-0

						l otal	3-Ptr		, Ke	boun	as							
1	w	Player				FG-FGA	FG-FGA	FT-FTA	Off	Def	Tot	PF	TP	Α	то	Blk	Stl	Min
4	15	BROEKHOF	F, Rya	an	f	6-12	4-8	4-4	2	11	13	0	20	1	2	1	2	30
5	i5	VAN WIJK,	Kevin		f	2-4	0-0	0-0	1	- 1	2	3	4	2	1	1	1	21
0	13	BOGAN, Wi	II		g	1-4	1-3	0-0	0	4	4	2	3	0	4	0	1	26
1	2	BOGGS, Be	n		g	4-7	3-5	0-0	0	3	3	0	11	0	2	0	0	24
1	15	BUGGS, Eri	k		g	2-4	0-1	0-0	0	3	3	1	4	7	2	0	2	29
0	12	COLEMAN,	Jordar	1		2-6	1-1	1-2	0	- 1	- 1	0	6	2	1	1	1	22
1	0	ROSSI, Alex	(2-2	1-1	0-0	0	- 1	- 1	0	5	1	1	0	0	7
1	4	FERNANDE	Z, Vas	hil		0-1	0-0	0-0	0	3	3	1	0	1	2	4	0	19
2	3	KENNEY, M	latt			6-8	3-5	1-3	0	- 1	- 1	2	16	2	1	0	1	22
		Team							1	3	4				1			
		Totals				25-48	13-24	6-9	4	31	35	9	69	16	17	7	8	200
	3	FG % 1st Half FG % 1st Half	8-23 5-13	34.8% 38.5%	21	id half	3-11 7	2.7% Ga	me me	25-4 13-2	4	52.1% 54.2%						Deadball Rebounds
		FT % 1st Half	2-2	100.0%	2r	id half	4-7 5	7.1% Ga	me	6-9		6.7%						1,1

Officials Jeff Spedoske, Brad Gaston, Mike Brya Technical fouls Northern Illinois-None. Valparaiso-None Attendance 2445 ESPN College Basketball Tip-Off Marathon

Score by periods	1st	2nd	Total
Northern Illinois	17	29	46
Valparaiso	23	46	69

Last FG - NIU 2nd-00	11, VALPO	2nd-01 (00.	
Largest lead - NIU by 2	1st-19 45,	VALPO E	y 25 2nd-05	58.

Points	In Paint	Off T/O	2nd Chance	Fast Break	Bench
NIU	26	13	10	10	19
VALPO	22	15	7	12	27

Game #3 Nebraska 50, Valpo 48

Official Basketball Box Score -- Game Totals -- Final Statistics Valparaiso vs Nebraska 11/15/12 8:06 p.m. at Devaney Center Lincoln, Neb.)

uu	Player		FG-FGA	FG-FGA	FT-FTA	Off	Def	Tot	PF	TP	Α	то	Blk	Sti	Min	×
45	BROEKHOFF, Ryan	f	2-11	0-5	4-4	0	10	10	4	8	1	3	0	0	27	4
55	VAN WIJK, Kevin	f	6-12	0-0	8-12	2	4	6	1	20	0	1	0	1	27	5
03	BOGAN, Will	g	1-4	1-3	0-0	0	0	0	1	3	1	1	0	0	33	0
12	BOGGS, Ben	g	2-5	0-3	1-2	0	0	0	5	5	1	1	0	1	24	1
15	BUGGS, Erik	g	1-2	0-0	1-3	0	1	- 1	2	3	0	0	0	0	20	1
02	COLEMAN, Jordan		3-7	0-1	0-0	2	4	6	1	6	0	0	0	0	27	0
10	ROSSI, Alex		0-1	0-1	0-0	0	0	0	0	0	0	1	0	0	4	1
14	FERNANDEZ, Vashil		0-0	0-0	0-0	0	1	- 1	1	0	1	1	0	0	13	2
23	KENNEY, Matt		1-5	1-2	0-0	0	6	6	0	3	3	3	0	1	25	۱.
	Team					4	2	6								ı
	Totals		16-47	2-15	14-21	8	28	36	15	48	7	11	0	3	200	
;	FG % 1st Half: 8-23 34.8% 3FG % 1st Half: 1-6 16.7%			-24 33.: I-9 11.		me:	16-47 2-15	1	4.0% 3.3%						Deadball lebounds	

Nebraska 50 • 2-0

22	Player		FG-FGA	FG-FGA	FT-FTA	Off	Def	Tot	PF	TP	Α	TO	Blk	Sti	Min
13	Ubel, Brandon	f	6-12	0-1	5-6	0	5	5	4	17	0	5	0	0	33
32	Almeida, Andre	С	2-8	0-0	0-1	2	3	5	4	4	-1	1	3	0	18
03	Parker, Benny	g	3-5	1-2	0-0	0	3	3	2	7	3	1	0	0	27
15	Gallegos, Ray	g	5-11	4-6	0-0	0	3	3	1	14	0	1	0	1	33
24	Talley, Dylan	g	0-5	0-0	1-2	-1	5	6	3	- 1	4	2	0	0	35
02	Rivers, David		3-8	0-2	1-2	1	3	4	4	7	-1	0	2	0	27
10	Menke, Trevor		0-1	0-1	0-0	-1	1	2	0	0	0	0	0	0	7
11	Tyrance, Jordan		0-1	0-0	0-0	0	0	0	0	0	0	2	0	0	4
12	Peltz, Mike		0-0	0-0	0-0	0	1	- 1	2	0	3	0	0	0	16
14	Vucetic, Sergej		0-0	0-0	0-0	0	0	0	0	0	0	0	0	0	0+
	Team					2	1	3							
	Totals		19-51	5-12	7-11	7	25	32	20	50	12	12	5	1	200
3	FG % 1st Half: 11-23 FG % 1st Half: 3-5 FT % 1st Half: 3-6	60.0% 2r	nd half: 2	-28 28.6 1-7 28.6 1-5 80.6	5% Gar	me:	19-51 5-12 7-11	4	7.3% 1.7% 3.6%						Deadball Sebounds 1

endance: 8526 tual Attendance: 6,324

Score by periods

1
Last FG - VALPO 2nd-03:42, NEB 2nd-07:21.
Lorenzet local MALDO by E feet 11:07 NED by 14 2nd 14:59

Game #4

Valpo 88, Kent State 83 (ot)

Official Basketball Box Score -- Game Totals -- Final Statistics Valparaiso vs Kent State 11/18/12 2:00 pm at Kent, Ohio - M.A.C. Center

au	Player		FG-FGA	FG-FGA	FT-FTA	Off	Def	Tot	PF	TP	Α	TO	Blk	Stl	Min
45	BROEKHOFF, Ryan	f	5-10	1-3	4-5	1	4	5	1	15	2	3	2	0	39
55	VAN WIJK, Kevin	f	6-8	0-0	13-14	3	2	5	4	25	0	5	0	0	32
03	BOGAN, Will	g	2-4	1-2	0-0	1	1	2	2	5	2	3	0	2	33
12	BOGGS, Ben	g	0-4	0-2	4-4	0	0	0	4	4	-1	1	0	1	27
15	BUGGS, Erik	g	4-4	0-0	7-9	0	2	2	3	15	2	2	1	1	28
02	COLEMAN, Jordan		2-4	0-1	4-6	1	1	2	5	8	0	1	0	1	23
14	FERNANDEZ, Vashil		0-0	0-0	0-0	0	0	0	4	0	0	0	2	1	10
23	KENNEY, Matt		6-9	2-4	2-3	0	6	6	4	16	5	5	1	0	33
	Team					1	3	4							
	Totals		25-43	4-12	34-41	7	19	26	27	88	12	20	6	6	225
	FG % 1st Half: 12-19 63.2% FG % 1st Half: 3-7 42.9%			-19 52.6 -4 25.0		3-5 0-1		60.09		Game: Game:			58.1% 33.3%		Deadball Rebound:
	FT % 1st Half: 9-13 69.2%	21	nd half: 18	-20 90.0	0% OT:	7-8	1	87.59	6	Game:	34-	41	82.9%		4

Kent State 83 • 2-2

aa	Player		FG-FGA	FG-FGA	FT-FTA	Off	Def	Tot	PF	TP	Α	TO	Blk	Stl	Min
05	EVANS, Chris	f	4-7	1-1	9-11	2	1	3	4	18	1	4	1	4	33
13	HENNIGER, Mark	f	2-5	0-0	4-4	0	2	2	5	8	0	2	0	0	20
42	GOODSON, Darren	f	0-3	0-1	0-0	0	1	1	3	0	2	2	1	0	16
01	BREWER, Kris	g	3-6	0-0	5-7	0	3	3	4	11	- 1	4	1	0	41
03	HOLT, Randal	g	6-14	3-5	5-6	3	1	4	3	20	1	3	0	5	39
00	POPE, Bryson		5-12	1-2	2-4	3	0	3	4	13	-1	2	0	0	34
02	THOMAS, Kellon		0-1	0-0	1-2	0	0	0	-1	- 1	0	0	0	1	9
84	ORTIZ, Chris		1-2	0-0	1-2	3	1	4	1	3	0	1	0	0	8
11	MANLEY, Devareaux		0-1	0-1	0-0	0	0	0	2	0	0	0	0	0	3
21	SPICER, Khaliq		0-0	0-0	0-0	0	0	0	0	0	0	0	0	0	2
23	MORRIS, Jr. Earvin		0-0	0-0	0-0	0	2	2	0	0	0	0	0	0	7
32	TABB, Melvin		3-4	0-0	3-4	2	1	3	5	9	0	0	0	0	13
	Team					2	- 1	3							
ΙΤ	Totals		24-55	5-10	30-40	15	13	28	32	83	6	18	3	10	225
	FG % 1st Half: 8-22 36.4%	2r	nd half: 13	3-26 50.	0% OT:	3-7	,	42.99	6	Game:	24-	55	43.69	6	Deadba

Total 3-Ptr

3FG % 1st Half: 9-10 90.0% 2nd half: 19-28 67.9% OT: 2-2 100.0% Game: 5-10 50.0% Reboun

Officials: Bill Covington, Keith Fogleman, Sean Casady Fechnical fouls: Valparaiso-TEAM. Kent State-None.

Score by periods 36 39 13 **88** 28 47 8 **83**

Off 2nd Fast T/O Chance Break 21 10 8 22 21 3 Points Paint VALPO 36 KENTST 30



Contact: AARON LEAVITT Aaron.Leavitt@valpo.edu

Office: 219.464.6953 Cell: 219.476.6680 www.valpoathletics.com Valpo Sports Media Relations Athletics-Recreation Center 1009 Union Street Valparaiso IN 46383

Game #7

Saint Louis 62, Valpo 49

FG-FGA FG-FGA FT-FTA Off Def Tot PF

15-46 5-21 14-20 10 16 26 24 49 6 18

Total 3-Ptr Rebounds
| Foff-Gal Field Fi

2nd half: 7-25 28.0% Game: 15-46 32.6% 2nd half: 3-11 27.3% Game: 5-21 23.8% 2nd half: 8-12 66.7% Game: 14-20 70.0%

Official Basketball Box Score -- Game Totals -- Final Statistics

0-0 1-1 3-6

Valparaiso vs Saint Louis 12/02/12 3:30 p.m. at St. Louis, MO (Chaifetz Arena)

Valparaiso 49 • 5-2

Player

45 BROEKHOFF, Ryan

55 VAN WIJK, Kevin

03 BOGAN, Will

12 BOGGS, Ben 15 BUGGS, Erik 02 COLEMAN, Jordan os CAPOBIANCO, Bobb 10 ROSSI, Alex 14 FERNANDEZ, Vashil 23 KENNEY, Matt CAPOBIANCO, Bobby

FG % 1st Half: 8-21 38.1% 3FG % 1st Half: 2-10 20.0% FT % 1st Half: 6-8 75.0%

Saint Louis 62 • 4-3

21 EVANS, Dwayne 32 REMEKUN, Cory

32 REMEKUN, Cory 51 LOE, Rob 05 JETT, Jordair 11 MCCALL JR, Mike 24 ELLIS, Cody 30 BARNETT, Jake 54 MANNING, John Team

Game #5 Valpo 67, Chicago State 46

Official Basketball Box Score -- Game Totals -- Final Statistics Chicago State vs Valparaiso 11/23/12 7:05 p.m. at Valparaiso, Ind. (ARC)

Chicago State 46 • 1-4

			Total	3-Ptr		Re	boun	ds							
au	Player		FG-FGA	FG-FGA	FT-FTA	Off	Def	Tot	PF	TP	Α	TO	Blk	Sti	Min
10	CHAMBERLAIN, Mashawn	f	0-1	0-1	0-0	1	5	6	3	0	0	1	0	2	30
31	ROBINSON, Jeremy	f	4-13	0-0	2-2	1	3	4	4	10	3	1	1	0	27
42	ROSS, Matt	f	2-5	1-2	0-0	1	3	4	2	5	0	3	1	1	25
00	GRAY, Corey	g l	4-8	1-3	0-0	0	2	2	2	9	0	2	0	3	23
35	ROSENBERG, Clarke	g	3-5	1-2	2-6	1	2	3	2	9	2	1	1	0	29
01	TUCKER, Greg		2-8	1-5	0-0	1	1	2	2	5	3	4	0	0	23
32	DUHON, Nate		3-8	0-0	2-4	0	2	2	1	8	1	1	0	2	25
54	STARKS, Markus		0-2	0-0	0-0	0	4	4	2	0	0	0	0	0	18
	Team					2	1	3							
	Totals	٦	18-50	4-13	6-12	7	23	30	18	46	9	13	3	8	200
	3FG % 1st Half: 2-4 50.0%	2n	d half: 2	1-26 38.1 1-9 22.1 1-6 33.1	2% Gar	ne:	18-50 4-13 6-12	3	6.0% 0.8% 0.0%						Deadball lebounds 4

Valparaiso 67 • 4-1

		Total	3-Ptr		Re	boun	ds							
au	Player	FG-FGA	FG-FGA	FT-FTA	Off	Def	Tot	PF	TP	Α	TO	Blk	Stl	Min
45	BROEKHOFF, Ryan f	5-12	3-8	2-2	0	5	5	1	15	1	2	0	2	26
55	VAN WIJK, Kevin f	5-13	0-0	2-2	4	4	8	0	12	0	0	0	0	16
03	BOGAN, Will g	1-6	1-3	0-0	0	2	2	0	3	0	0	0	0	23
12	BOGGS, Ben g	3-9	1-3	2-2	4	4	8	1	9	0	2	0	1	26
15	BUGGS, Erik g	1-1	0-0	2-2	2	2	4	3	4	6	2	0	0	26
02	COLEMAN, Jordan	4-6	0-2	0-0	0	1	1	1	8	0	1	1	1	23
05	CAPOBIANCO, Bobby	4-8	0-1	2-3	6	5	11	3	10	0	1	1	1	17
10	ROSSI, Alex	0-1	0-1	0-0	0	0	0	1	0	0	1	0	0	7
14	FERNANDEZ, Vashil	1-3	0-0	0-1	0	2	2	2	2	0	2	0	0	14
23	KENNEY, Matt	1-4	1-3	1-2	0	2	2	1	4	7	0	0	0	22
	Team				1	0	1				1			
	Totals	25-63	6-21	11-14	17	27	44	13	67	14	12	2	5	200

FG % 1st Half: 12-34 35.3% 2nd half: 13-29 44.8% Game: 25-83 39.7% 3FG % 1st Half: 4-12 33.3% 2nd half: 2-9 22.2% Game: 6-21 28.6% FT % 1st Half: 6-7 85.7% 2nd half: 5-7 71.4% Game: 11-14 78.6% Officials: Tim Ebersole, Douglas Hopper, Scott Arbogast

Lechnical touls: Chicago State-None, Valparaiso-None,	
Attendance: 2477	
Ino Cinriano Mohraeka Classic	

Score by periods	1st	2nd	Total
Chicago State	22	24	46
Valparaiso	34	33	67

Last FG	- CHIST	2nd-01:00,	VALPO	2nd-01:13.
Largest	lead - Ch	HST None.	VALPO	by 25 2nd-04:54.

Game #6 Valpo 77, Bethune-Cookman 64

Official Basketball Box Score - Game Totals -- Final Statistics Bethune-Cookman vs Valparaiso 11/24/12 7:05 p.m. at Valparaiso, Ind. (ARC)

Bethune-Cookman 64 • 2-4

- 1				Total	3-Ptr		Rel	boun	ds							
	88	Player		FG-FGA	FG-FGA	FT-FTA	Off	Def	Tot	PF	TP	Α	TO	Blk	Stl	Min
1	01	COLEMAN, Adrien	f	7-13	0-0	5-12	0	1	- 1	3	19	4	0	0	3	38
	02	SMITH,Alex	f	8-11	0-0	1-1	2	3	5	4	17	0	1	3	1	33
	15	MACK,Marc	f	1-3	0-1	0-1	1	3	4	3	2	2	0	0	1	28
	12	TRAPP,Mikel	g	1-5	0-3	0-0	1	2	3	1	2	3	2	0	0	28
	21	DUKES,Kevin	g	5-8	4-6	2-2	0	2	2	2	16	2	5	0	2	40
	03	SCOTLAND,Paul		0-3	0-0	4-6	0	0	0	2	4	1	2	0	1	12
	05	RESPRESS, Myron		0-1	0-0	0-0	0	1	- 1	4	0	0	0	0	0	7
	10	JACKSON, Malik		2-4	0-1	0-0	0	2	2	3	4	0	1	0	0	14
		Team					1	0	- 1	1						
1		Totals		24-48	4-11	12-22	5	14	19	23	64	12	11	3	8	200
s	3	FG % 1st Half: 2-4 5	i0.0% 2r	nd half: 2	i-23 60. i-7 28. i-8 75.	6% Gar	me:	24-48 4-11 12-22	3	0.0% 6.4% 4.5%						Deadball debounds 4,1

/alparaiso 77 • 5-1

nn	Player		FG-FGA	FG-FGA	FT-FTA	Off	Def	Tot	PF	TP	Α	TO	Blk	Stl	Min
45	BROEKHOFF, Ryan	f	8-11	3-5	11-11	1	6	7	1	30	1	3	0	1	33
55	VAN WIJK, Kevin	f	5-8	0-0	9-12	3	5	8	2	19	1	- 1	- 1	0	24
03	BOGAN, Will	9	3-5	3-4	2-2	1	0	- 1	2	11	1	2	0	1	29
12	BOGGS, Ben	9	3-6	2-4	0-0	1	2	3	4	8	1	1	0	0	25
15	BUGGS, Erik	9	2-7	0-1	0-0	0	0	0	2	4	3	5	0	2	35
02	COLEMAN, Jordan		0-1	0-0	1-2	0	3	3	2	- 1	1	0	0	1	13
05	CAPOBIANCO, Bobby	1	2-3	0-0	0-2	1	0	- 1	2	4	1	- 1	0	1	11
10	ROSSI, Alex		0-0	0-0	0-0	0	0	0	0	0	0	0	0	0	1
14	FERNANDEZ, Vashil	1	0-0	0-0	0-0	0	- 1	- 1	0	0	1	0	0	0	6
23	KENNEY, Matt		0-1	0-1	0-2	0	6	6	2	0	3	3	0	0	23
	Team	1				1	2	3				2			
	Totals		23-42	8-15	23-31	8	25	33	17	77	13	18	1	6	200
	FG % 1st Half: 13-21 61.9%	2п	d half: 10	1-21 47.	6% Gar	me:	23-42	. 5	4.8%						Deadball

3FG % 1st Half: 6-9 66.7% 2nd half: 2-6 33.3% Game: 8-15 53.3% FT % 1st Half: 12-17 70.6% 2nd half: 11-14 78.6% Game: 23-31 74.2%

Officials: Dwayne Gladden, Douglas Hopper, Tim Ebersole Technical fouls: Bethune-Cookman-JACKSON Malik: COLEMAN Adrien: TEAM araiso-None. ndance: 2088 -----nionshin Game - Valparaiso Round of the Joe Cipriano Nebraska Classi

Score by periods	1st	2nd	Total
Bethune-Cookman	28	36	64

Last FG - BCU 2nd-00:05, VALPO 2nd-04:25.
Largest lead - BCU by 1 1st-18:38, VALPO by 22 2nd-18:57.

Score by periods	1st	2nd	Total
Valparaiso	24	25	49
Saint Louis	31	31	62

| In Off 2nd Fast | Paint T/O Chance Break Bend 36 26 7 6 8 8 26 17 11 10 5

Score tied - 2 times. Lead changed - 2 times.

Points	Paint	T/O	Chance	Break	Bench	
VALPO	18	13	10	5	16	
SLU	30	20	0	8	17	
			4 times.			

6 200

Game #8 Valpo 63, IPFW 52

Score tied - 0 times. Lead changed - 0 times.

Official Basketball Box Score -- Game Totals -- Final Statistics

IPFW vs Valparaiso 12/5/12 7:05 p.m. at Valparaiso, Ind. ARC)

IPFW 52 • 5-5

		Total	3-Ptr		Re	boun	ds							
au	Player	FG-FGA	FG-FGA	FT-FTA	Off	Def	Tot	PF	TP	Α	TO	Blk	Stl	Min
13	JACOBO, Luis f	4-7	0-1	0-0	0	3	3	5	8	1	6	0	1	23
15	HINES, Mario f	0-8	0-0	4-4	-1	2	3	3	4	1	- 1	0	0	18
04	GAINES, Frank g	5-14	4-5	5-6	1	4	5	2	19	0	2	0	4	34
11	McCRAY, Isaiah g	0-1	0-1	4-4	0	- 1	- 1	5	4	-1	- 1	0	0	14
23	HARDEN, Kevin g	2-6	0-0	0-1	3	3	6	2	4	2	- 1	0	- 1	32
02	BLAND, Pierre	1-1	0-0	1-3	0	6	6	1	3	-1	3	0	-1	27
20	KIBILOSKI, Michael	1-6	0-2	0-0	3	0	3	-1	2	2	0	0	0	16
44	REED, Joe	2-6	0-2	1-2	2	3	5	3	5	0	- 1	0	0	19
53	EDWARDS, Joe	1-2	1-1	0-0	-1	- 1	2	2	3	1	- 1	0	0	17
	Team				-1	2	3							
	Totals	16-51	5-12	15-20	12	25	37	24	52	9	16	0	7	200

FG % 1st Half: 12-31 38.7% 2nd half: 4-20 20.0% Game: 16-51 31.4% 3FG % 1st Half: 5-9 55.6% 2nd half: 0-3 0.0% Game: 5-12 41.7% FT% 1st Half: 3-5 80.0% 2nd half: 12-15 80.0% Game: 15-20 75.0% 2nd half: 12-15 80.0% 2nd half: 12

Valparaiso 63 • 6-2

		. I Otal	. 0-1 11		1/01	Journ	uo .							
au	Player	FG-FGA	FG-FGA	FT-FTA	Off	Def	Tot	PF	TP	Α	TO	Blk	Stl	Min
45	BROEKHOFF, Ryan f	7-13	4-8	3-4	3	6	9	0	21	4	3	0	2	31
55	VAN WIJK, Kevin f	4-7	0-0	4-6	1	5	6	5	12	1	- 1	1	-1	22
03	BOGAN, Will g	0-3	0-2	2-2	0	0	0	2	2	1	2	0	-1	29
12	BOGGS, Ben g	2-5	0-1	2-2	1	2	3	0	6	0	- 1	0	-1	28
15	BUGGS, Erik g	2-3	1-1	2-3	1	0	- 1	3	7	3	0	0	0	32
02	COLEMAN, Jordan	2-5	0-1	0-2	2	1	3	4	4	0	- 1	2	-1	17
05	CAPOBIANCO, Bobby	3-7	0-1	3-4	0	4	4	1	9	1	3	0	0	17
14	FERNANDEZ, Vashil	0-1	0-0	2-2	1	2	3	1	2	1	- 1	1	0	6
23	KENNEY, Matt	0-5	0-3	0-0	0	3	3	0	0	3	- 1	0	0	18
	Team				0	3	3							
	Totals	20-49	5-17	18-25	9	26	35	16	63	14	13	4	6	200
			-24 37.			0-49		0.8%						Deadball
			2-9 22.			5-17		9.4%					F	lebounds
	FT % 1st Half: 10-15 66.7% 2	nd half: 8	-10 80.	0% Gar	me: 1	8-25	7.	2.0%						4

Officials: Todd Williams, Kevin Mathis, Alfred Smith Technical fouls: IPFW-JACOBO, Luis. Valparaiso-None Altendance: 2179

Score by periods	1st	2nd	Total
IPFW	32	20	52
Valparaiso	35	28	63

Points	In Paint	Off T/O	2nd Chance	Fast Break	Bench
IPFW	18	7	10	4	13
VALPO	28	14	9	4	15

Game #9

#18/20 New Mexico 65, Valpo 52

Official Basketball Box Score -- Game Totals -- Final Statistics Valparaiso vs #18/20 New Mexico 12-08-12 7:05 p.m. at The Pit/Bob King Court

Valparaiso 52 • 6-3

			IOtal	J-1 ti		110	DOUII	uo							
**	Player		FG-FGA	FG-FGA	FT-FTA	Off	Def	Tot	PF	TP	Α	TO	Blk	Stl	Min
45	BROEKHOFF, Ryan	f	8-14	5-10	3-3	0	7	7	1	24	2	1	0	2	35
55	VAN WIJK, Kevin	f	3-5	0-0	1-2	0	2	2	5	7	0	3	0	0	22
03	BOGAN, Will	9	2-5	2-4	0-0	0	2	2	1	6	2	-1	0	0	26
12	BOGGS, Ben	3	0-3	0-1	0-0	0	1	- 1	3	0	0	2	0	0	17
15	BUGGS, Erik	9	1-3	0-0	1-2	0	3	3	3	3	6	6	1	1	35
02	COLEMAN, Jordan		1-1	0-0	2-4	0	2	2	1	4	0	0	0	0	21
05	CAPOBIANCO, Bobby		2-2	0-0	0-0	1	3	4	5	4	1	3	0	1	14
10	ROSSI, Alex		0-0	0-0	0-0	0	0	0	0	0	0	0	0	0	0+
14	FERNANDEZ, Vashil		0-0	0-0	0-0	0	0	0	2	0	0	2	0	0	
23	KENNEY, Matt		1-4	1-3	1-2	0	1	- 1	2	4	1	4	0	0	21
	Team					0	0	0				1			
	Totals	T	18-37	8-18	8-13	1	21	22	23	52	12	23	1	4	200

#18/20 New Mexico 65 • 10-0

##	Player		FG-FGA	FG-FGA	FT-FTA	Off	Def	Tot	PF	TP	Α	TO	Blk	Stl	Min
04	ADAMS, Chad	f	4-8	1-1	3-3	1	0	1	4	12	1	0	0	0	26
53	KIRK, Alex	С	4-7	0-1	4-7	2	1	3	1	12	0	0	0	1	24
03	GREENWOOD, Hugh	g	2-4	0-1	2-2	1	5	6	4	6	3	-1	0	2	28
10	WILLIAMS, Kendall	g	0-5	0-3	5-6	0	4	4	1	5	6	2	0	3	36
21	SNELL, Tony	g	3-7	1-2	0-1	1	0	- 1	2	7	3	4	1	1	2
01	THOMAS, Cleveland		0-0	0-0	1-2	0	0	0	0	1	0	0	0	0	1
13	FENTON, Jamal		0-2	0-1	0-0	0	1	- 1	2	0	1	-1	0	1	10
23	BANYARD, Nick		1-2	1-1	0-0	0	1	- 1	0	3	0	0	0	0	8
40	WALKER, Demetrius		4-8	2-3	2-4	0	1	- 1	0	12	1	0	0	0	21
41	BAIRSTOW, Cameron		2-4	0-0	3-6	1	4	5	1	7	1	2	1	1	17
	Team					0	2	2							
	Totals		20-47	5-13	20-31	6	1	25	15	65	16	10	2		200
	FG % 1st Half: 8-25 32.0%	21	nd half: 12	-22 54.		ne:	20-47	4	2.6%						Deadball

FT % 1st Half: 11-16 68.8% 2nd half: 3-5 60.0% Game: 5-13 38.5% FT % 1st Half: 11-16 68.8% 2nd half: -15 60.0% Game: 20-31 64.5% Officials: Scott Thornley, Bob Staffen, Darron George Technical fouls: Valparaiso-None. #18/20 New Mexico-None Attendance: 15244

Score by periods

Last FG - VALPO 2nd-00:24, UNM 2nd-00:41.

Game #10 Valpo 62, Missouri State 54

Official Basketball Box Score -- Game Totals -- Final Statistics Valparaiso vs Missouri State 12/15/12 7:05 p.m. at JQH Arena, Springfield, Mo.

FG % 1st Half: 10-19 52.6% 2nd half: 10-17 58.8% Game: 20-36 3FG % 1st Half: 3-5 60.0% 2nd half: 1-4 25.0% Game: 4-9 FT % 1st Half: 8-11 72.7% 2nd half: 10-16 62.5% Game: 18-27

			Total	3-Ptr		Re	boun	ds							
Y#	Player		FG-FGA	FG-FGA	FT-FTA	Off	Def	Tot	PF	TP	A	TO	Blk	Sti	Min
45	BROEKHOFF, Ryan	f	3-7	3-5	6-6	1	8	9	2	15	3	2	3	1	37
55	VAN WIJK, Kevin	f	2-4	0-0	5-6	3	6	9	4	9	1	2	1	0	25
33	BOGAN, Will	g	0-4	0-3	1-2	0	0	0	0	1	0	1	0	0	10
12	BOGGS, Ben	g	1-3	1-3	0-1	1	3	4	0	3	1	0	0	1	24
15	BUGGS, Erik	g	0-3	0-2	2-6	1	3	4	3	2	3	5	0	-1	29
12	COLEMAN, Jordan		1-2	0-1	0-0	1	0	1	0	2	0	0	0	0	13
94	DORITY, LaVonte		4-7	3-6	9-10	1	1	2	4	20	2	3	0	2	24
35	CAPOBIANCO, Bobby		4-7	0-1	2-5	1	2	3	3	10	2	2	0	0	27
14	FERNANDEZ, Vashil		0-0	0-0	0-0	0	0	0	0	0	0	1	0	0	1
23	KENNEY, Matt		0-0	0-0	0-0	0	0	0	0	0	1	0	0	1	10
	Team					2	3	5							
	Totals		15-37	7-21	25-36	11	26	37	16	62	13	16	4	6	200
,	FG % 1st Half: 8-20 40.0%	2п	d half: 7-	-17 41.3		ne:	15-37	4	0.5%						Deadball

3FG % 1st Half: 3-11 27.3% 2nd half: 4-10 40.0% Game: 7-21 33.3% FT % 1st Half: 5-6 83.3% 2nd half: 20-30 66.7% Game: 25-36 69.4%

ssouri State 54 • 2-8

			Total	3-Ptr		Re	boun	ds							
m	Player		FG-FGA	FG-FGA	FT-FTA	Off	Def	Tot	PF	TP	Α	TO	Blk	Sti	Min
1	Keith Pickens	f	0-1	0-0	2-2	1	2	3	4	2	2	5	0	0	22
12	Christian Kirk	f	6-16	0-0	1-3	2	3	5	5	13	0	0	0	-1	30
00	Anthony Downing	g	6-13	1-1	0-1	0	3	3	2	13	1	3	0	0	38
11	Marcus Marshall	g	6-10	2-2	0-0	1	1	2	3	14	4	0	0	-1	34
80	Nathan Scheer	ġ	3-3	1-1	1-2	0	2	2	5	8	1	1	0	0	23
10	Tomie Aromona		1-2	0-1	2-4	0	0	0	3	4	2	0	0	-1	14
15	Drew Wilson		0-1	0-0	0-0	0	0	0	1	0	0	0	0	0	2
23	Dorrian Williams		0-3	0-1	0-0	0	3	3	3	0	3	-1	0	3	26
35	Bruce Marshall		0-1	0-0	0-0	0	0	0	2	0	0	1	0	0	11
	Team					1	0	1	1						
	Totals		22-50	4-6	6-12	5	14	19	29	54	13	11	0	6	200
	FG % 1st Half: 11-23 47.8%	2п	d half: 11	-27 40.7	7% Gar	ne:	22-50	4	4.0%					-	Deadball

3FG % 1st Half: 1-3 33.3% 2nd half: 3-3 100.0% Game: 4-6 66.7% FT % 1st Half: 3-6 50.0% 2nd half: 3-6 50.0% Game: 6-12 50.0% ficials: Jeff Spedoske, Gene Grimshaw, Toby Martinez chnical fouls: Valparaiso-None. Missouri State-TEAM. tendance: 5465 theer (MSU) fouls out at 0:51.

Score by periods	1st	2nd	Total
Valparaiso	24	38	62
Missouri State	26	28	54

Last FG - VALPO 2nd-03:21, MSU 2nd-00:30. Largest lead - VALPO by 12 2nd-06:34, MSU by 2 1st-02:39.



Game #12

Valpo 89, IUPUI 69

Paint 22 52

6 200

Off 2nd Fast T/O Chance Break Bench 2 12 4 12 16 23 18 23

IUPUI vs Valparaiso 12/20/12 7:05 p.m. at Valparaiso, Ind. ARC)

3-6 2-5 8-12 3-4 2-5 0-0 0-2 2-2 1-3 3-3 2-2 0-0 0-0 0-0 0-0 0-0

2-4 0-0 2-3 0-0 0-2

24-53 7-14 14-14 FG % 1st Half: 13-26 50.0% 2nd half: 11-27 40.7% Game: 24-53 45.3% 3FG % 1st Half: 6-9 66.7% 2nd half: 1-5 20.0% Game: 7-14 50.0% FT % 1st Half: 6-6 100.0% 2nd half: 8-8 100.0% Game: 14-14 100.0%

IIIPIII 69 • 4-10

B Player

30 Donovan GIBBS

41 Ian CHILES

52 Greg RICE

52 Sean ESPOSITO

54 John HART

15 Lyonell GAINES

16 Jordan SHANKLIN

17 Cameron LOEPKER

28 P.J. HUBERT

Team

Team Totals

Valparaiso 89 • 8-4

Player
BROEKHOFF, Ryan
VAN WIJK, Kevin
DORITY, LaVonte
BOGGS, Ben
KENNEY, Matt
COLEMAN, Jordan
BOGAN, Will
CAPOBIANCO, Bobby
ROSSI, Alex
FERNANDEZ, Vashil
BUGGS, Erik

BUGGS, Erik

Score by periods

Contact: AARON LEAVITT Aaron.Leavitt@valpo.edu

Office: 219.464.6953 Cell: 219.476.6680 www.valpoathletics.com

Valpo Sports Media Relations Athletics-Recreation Center 1009 Union Street Valparaiso IN 46383

Game #11 Oakland 70, Valpo 68

Official Basketball Box Score — Game Totals — Final Statistics Valparaiso vs Oakland 12/17/12 7:00 p.m. at Rochester, Mich. (O'rena

Valparaiso 68 • 7-4

		Total	3-Ptr		Rebounds									
£	Player	FG-FGA	FG-FGA	FT-FTA	Off	Def	Tot	PF	TP	Α	TO	Blk	Stl	Min
4	BROEKHOFF, Ryan f	4-10	2-8	0-0	1	9	10	1	10	1	1	0	2	32
5	5 VAN WIJK, Kevin f	4-6	0-0	3-3	0	3	3	5	11	0	3	1	0	23
0	BOGAN, Will g	0-0	0-0	0-0	0	1	1	0	0	0	- 1	0	0	7
1	2 BOGGS, Ben g	5-5	1-1	0-0	0	-1	1	2	11	0	-1	0	0	22
1	s BUGGS, Erik g	2-2	0-0	0-0	1	3	4	4	4	3	4	0	2	26
0.	2 COLEMAN, Jordan	3-7	0-3	0-2	3	-1	4	0	6	2	2	0	1	16
0	DORITY, LaVonte	5-14	1-6	3-4	0	1	1	2	14	3	4	1	0	30
0	s CAPOBIANCO, Bobby	3-6	2-2	1-1	0	9	9	3	9	0	-1	1	0	23
1	FERNANDEZ, Vashil	0-0	0-0	0-0	0	0	0	0	0	0	0	0	0	0+
2	3 KENNEY, Matt	1-3	1-3	0-0	0	-1	1	2	3	3	2	0	0	21
	Team				1	3	4							
_	Totals	27-53	7-23	7-10	6	32	38	19	68	12	19	3	5	200
			-30 50.0			27-53		0.9%						Deadball
	3FG % 1st Half: 4-10 40.0% 2nd		13 23.			7-23		0.4%					F	bebounds
	FT % 1st Half: 4-5 80.0% 2r	nd half: 3	-5 60.0	0% Gar	ne:	7-10	7	0.0%						0

Oakland 70 • 4-7

		Total	3-Ptr		Re	boun	ds .							
au	Player	FG-FGA	FG-FGA	FT-FTA	Off	Def	Tot	PF	TP	Α	TO	Blk	Stl	Min
15	Drew Valentine f	1-4	0-1	2-3	2	4	6	2	4	1	2	1	2	37
42	Corey Petros f	4-12	0-0	4-6	1	5	6	1	12	0	0	-1	0	33
03	Travis Bader g	3-12	2-8	8-9	1	2	3	3	16	1	- 1	0	0	38
10	Duke Mondy g	6-15	1-3	3-5	2	3	5	2	16	4	3	-1	3	36
33	Ryan Bass g	7-13	2-3	0-0	0	3	3	5	16	2	2	0	2	27
02	Dante Williams	1-1	0-0	0-0	0	- 1	1	0	2	0	0	0	0	7
21	Raphael Carter	0-0	0-0	0-0	0	0	0	2	0	0	0	2	0	7
22	Mitch Baenziger	0-0	0-0	0-0	0	0	0	0	0	0	0	0	0	0+
24	Matt Poches	1-3	0-0	2-2	0	3	3	0	4	0	0	0	2	15
	Team				3	2	5				_1			
	Totals	23-60	5-15	19-25	9	23	32	15	70	8	9	5	9	200

Game #14

Valpo 66, Murray State 64

Official Basketball Box Score – Game Totals – Final Statistics Valparaiso vs Murray State 12/29/12 2 p.m. at Murray, Ky.

Score by periods	1st	2nd	Total
Valparaiso	32	36	68
Ookland	3.4	36	70

Last FG - VALPO 2nd-04:51, OU 2nd-00:20.	

Points VALPO OU	In Paint 38 28	Off T/O 8 14	2nd Chance 9 7	Fast Break 4 3	Bench 32 6
			6 times. jed - 9 time	s.	

Last FG - VALPO 2nd-04:51, OU 2nd-00:20. Largest lead - VALPO by 9 2nd-04:51, OU by 10 2nd-17:15.

Player
DARTY LaVonte
DORTRY Matt
SERVICE MAN Jordan
DORTRY MATT
DORTR

Murray State 64 • 9-3

Player WILSON, Stacy DANIEL, Ed CANAAN, Isaiah GARRETT, Brandon

FIELDS, Dexte FIELDS, Dexter FORD, CJ RAMBO, Tyler MCCREE, Erik MOSS, Jeffery GILMORE, Terron

Score by periods

est FG - IUPUI 2nd-01:10, VALPO 2nd-00:21. orgest lead - IUPUI by 7 1st-16:03, VALPO by 21 2nd-11:08 Score tied - 8 times. Lead changed - 4 times. **Game #15**

Total 3-Ptr

Total 3-Ptr

Loyola 63, Valpo 54

32-64 4-21 21-26 17 24 41 16

Official Basketball Box Score -- Game Totals -- Final Statistics

FG % 1st Half: 15-28 53.6% 2nd half: 17-36 47.2% Game: 32-64 3FG % 1st Half: 3-11 27.3% 2nd half: 1-10 10.0% Game: 4-21 FT % 1st Half: 7-11 63.6% 2nd half: 14-15 93.3% Game: 21-26

Loyola vs Valparaiso 01/02/13 7:05 p.m. at Valparaiso, Ind. (ARC)

fficials: Jamie Luckie, Rob Kruger, Paul Szelc achnical fouls: IUPUI-TEAM. Valparaiso-None. tendance: 1644

Lovola 63 • 10-3 (1-0)

aσ	Player		FG-FGA	FG-FGA	FT-FTA	Off	Def	Tot	PF	TP	Α	TO	Blk	Stl	Min
02	HICKS, Jordan	f	2-3	0-0	0-0	1	5	6	1	4	3	2	0	4	32
24	AVERKAMP, Ben	f	4-10	0-1	8-9	0	5	5	2	16	5	3	4	1	36
01	PAYNE, Cully	g	4-9	3-6	2-3	1	- 1	2	2	13	7	5	0	2	33
05	CRISMAN, Joe	g	2-4	1-2	0-0	1	3	4	0	5	0	0	0	0	27
32	THOMAS, Christian	g	6-10	0-0	2-4	2	4	6	4	14	0	2	1	1	28
04	TURK, Devon		3-6	2-5	1-2	0	- 1	- 1	1	9	0	0	0	0	22
22	O'LEARY, Matt		0-2	0-1	0-0	1	- 1	2	1	0	-1	- 1	0	0	5
23	WHITE, Jeff		1-3	0-0	0-0	1	3	4	1	2	-1	- 1	0	0	11
25	OSBORNE, Nick		0-0	0-0	0-0	1	0	1	2	0	0	0	0	0	6
	Team					0	3	3							
I	Totals		22-47	6-15	13-18	8	26	34	14	63	17	14	5	8	200
FG % 1st Half: 10-24 41.7% 2nd half: 12-23 52.2% Game: 22-47 46.6% Deadball 3FG % 1st Half: 5-10 50.0% 2nd half: 1-5 20.0% Game: 6-15 40.0% Rebounds FT % 1st Half: 1-3 33.3% 2nd half: 12-15 80.0% Game: 13-18 72.2% 1.1															

aa	Player		FG-FGA	FG-FGA	FT-FTA	Off	Def	Tot	PF	TP	Α	то	Blk	Stl	Min
45	BROEKHOFF, Ryan	f	6-12	3-5	0-0	0	7	7	2	15	4	2	0	0	36
55	VAN WIJK, Kevin	f	4-8	0-0	2-4	4	3	7	3	10	0	2	1	2	25
04	DORITY, LaVonte	g	1-7	0-2	8-8	1	1	2	1	10	0	3	1	1	23
12	BOGGS, Ben	g	2-6	0-3	0-0	1	2	3	2	4	1	- 1	0	2	25
23	KENNEY, Matt	g	1-3	0-0	0-0	0	2	2	0	2	2	0	0	0	21
02	COLEMAN, Jordan		1-4	0-0	0-0	3	0	3	2	2	0	0	1	1	18
03	BOGAN, Will		0-3	0-3	0-0	0	1	- 1	0	0	0	3	0	1	13
05	CAPOBIANCO, Bobby		1-5	0-0	0-0	0	3	3	3	2	0	- 1	1	0	15
14	FERNANDEZ, Vashil		0-0	0-0	0-0	0	0	0	0	0	0	0	0	0	0+
15	BUGGS, Erik		4-8	1-2	0-0	0	2	2	4	9	1	- 1	0	2	24
	Team					1	1	2							
	Totals		20-56	4-15	10-12	10	22	32	17	54	8	13	4	9	200
3	FO % 1st Half: 10-34 29.4% 2nd half: 10-22 45.5% Game: 20-56 35.7% Deadball 3FO % 1st Half: 1-8 12.5% 2nd half: 37 42.9% Game: 415 26.7% Rebounds FT % 1st Half: 3-5 60.0% 2nd half: 7-100.0% Game: 10-12 83.3% 1														

ficials: Jeb Hartness, Kevin Mathis, Charles Russell schnical fouls: Loyola-None. Valparaiso-None.

core by periods

5 200

	In	Off	2nd	Fast		S
Points	Paint	T/O	Chance	Break	Bench	Lo
VALPO	36	13	16	14	21	
MURRAY	20	16	6	4	6	V

22-53 9-23 11-16 7 19 26 18

Off T/O 13 13 Break Bench 7 11 8 13

Game #13 Valpo 79, Purdue Calumet 51

Official Basketball Box Score -- Game Totals -- Final Statistics
Purdue Calumet vs Valparaiso
12/22/12 1:35 p.m. at Valparaiso, Ind. ARC)

Purdue Calumet 51

			I otal	3-Ptr		Re	boun	ds							
	øø	Player	FG-FGA	FG-FGA	FT-FTA	Off	Def	Tot	PF	TP	A	то	Blk	Sti	Mir
ı	30	Tucker, Trent f	0-0	0-0	0-0	0	1	1	3	0	2	0	0	0	10
١ ا	03	Gordon, Warren g	6-9	1-1	3-3	0	2	2	0	16	2	2	0	- 1	24
.	05	Jackson, Martel g	2-8	1-2	0-1	1	5	6	4	5	1	4	0	- 1	2
)	10	Allen, Noah g	0-1	0-0	1-2	- 1	0	- 1	2	- 1	1	- 1	0	4	16
	24	Richardson, Roddy g	1-5	0-2	0-0	- 1	0	1	3	2	1	1	0	0	20
П	00	Hensen, Ryan	0-0	0-0	0-0	0	0	0	0	0	0	- 1	0	0	4
	02	McGee, Daniel	1-3	1-2	0-0	2	0	2	0	3	0	- 1	0	0	8
)	11	Williams, Kedric	3-7	1-2	0-0	2	3	5	2	7	0	3	0	0	23
	12	Ridlen, Drew	2-6	1-4	0-0	0	1	- 1	3	5	1	0	0	0	12
П	22	Davis, Aaron	2-3	0-0	1-2	0	0	0	1	5	0	- 1	0	0	- 11
	23	Anderson, Andrew	0-2	0-0	0-2	0	1	1	2	0	2	1	0	0	8
1	25	Tolliver, Antonio	0-3	0-0	1-2	3	0	3	2	- 1	0	2	- 1	- 1	- 6
	34	Cooper, Leroy	0-3	0-1	0-0	0	1	1	0	0	2	2	0	0	13
	40	Burkhard, Jaime	3-8	0-1	0-0	3	4	7	5	6	0	3	0	- 1	24
s		Team				2	1	3							
		Totals	20-58	5-15	6-12	15	19	34	27	51	12	22	1	8	200
	Ι.														

FG % 1st Half: 10-26 38.5% 2nd half: 10-32 31.3% Game: 20-58 34.5% 3FG % 1st Half: 1-7 14.5% 2nd half: 4-8 50.0% Game: 5-15 33.3% FT % 1st Half: 4-7 57.1% 2nd half: 2-5 40.0% Game: 6-12 50.0%

		Total 3-Ptr Rebounds													
oo.	Player		FG-FGA	FG-FGA	FT-FTA	Off	Def	Tot	PF	TP	Α	то	Blk	Sti	Min
05	CAPOBIANCO, Bobby	f	2-3	0-1	0-0	1	6	7	1	4	- 1	4	2	- 1	23
55	VAN WIJK, Kevin	f	5-7	0-0	0-2	3	4	7	2	10	- 1	3	- 1	2	17
04	DORITY, LaVonte	g	4-8	1-3	10-12	0	3	3	2	19	4	4	0	2	29
12	BOGGS, Ben	g	4-6	1-2	3-3	1	3	4	0	12	0	- 1	0	0	20
23	KENNEY, Matt	g	2-7	0-3	0-0	0	0	0	1	4	3	0	0	2	20
02	COLEMAN, Jordan		3-8	1-3	1-2	1	2	3	4	8	- 1	2	0	4	20
03	BOGAN, Will		5-7	4-6	0-0	0	1	1	2	14	0	0	0	2	21
10	ROSSI, Alex		2-3	1-2	0-0	0	2	2	0	5	0	0	0	- 1	14
14	FERNANDEZ, Vashil		1-2	0-0	1-6	2	4	6	1	3	0	3	2	0	17
15	BUGGS, Erik		0-0	0-0	0-0	1	0	- 1	1	0	3	- 1	0	2	19
l	Team					0	- 1	- 1							
Ι	Totals		28-51	8-20	15-25	9	26	35	14	79	13	18	5	16	200
	FG % 1st Half: 18-32 56.3%			-19 52		me: :	28-51		4.9%						Deadbal

3FG % 1st Half: 4-12 33.3% 2nd half: 4-8 50.0% Game: 8-20 40.0% FT % 1st Half: 9-12 75.0% 2nd half: 6-13 46.2% Game: 15-25 60.0% cials: Steven Skiles, Tyler Kumpf, Nathan Bemis hnical fouls: Purdue Calumet-None. Valparaiso-None

1st 2nd Total 25 26 51 49 30 79

st FG - PUC 2nd-03:47, VALPO 2nd-04:10. rgest lead - PUC by 2 1st-19:38, VALPO by 28 2nd-05:49. Score tied - 1 time. Lead changed - 1 time.

Valpo 74, Cleveland State 50

Game #16

Official Basketball Box Score -- Game Totals -- Final Statistics
Cleveland State vs Valparaiso
01/04/13 6:00 p.m. at Valparaiso, Ind. (ARC)

leveland State 50 • 8-7 (0-1)

1			Total	3-Ptr		Re	boun	ds							
a	Player		FG-FGA	FG-FGA	FT-FTA	Off	Def	Tot	PF	TP	Α	TO	Blk	Stl	Min
3	3 KAMCZYC, Tim	f	0-7	0-4	0-0	1	3	4	1	0	2	0	0	0	23
0	4 LONG, Devon	С	0-2	0-0	0-0	0	0	0	5	0	0	1	0	0	10
0		g	1-3	0-1	1-2	0	2	2	2	3	0	1	0	-1	20
1	 LOMOMBA, Junior 	g	1-3	0-0	5-6	0	0	0	5	7	0	2	0	2	18
3	 LEE, Charlie 	g	2-8	1-4	0-0	1	3	4	2	5	3	4	0	-1	35
0			0-2	0-1	0-0	0	0	0	1	0	0	0	0	0	6
0	2 FORBES, Bryn		3-9	0-5	6-6	0	1	1	0	12	0	1	0	0	27
2	 VEIRA, Raphael 		0-1	0-0	0-0	0	0	0	0	0	0	0	0	0	2
2			0-2	0-2	6-6	0	8	8	3	6	1	3	1	-1	29
2			7-12	0-1	1-3	2	4	6	2	15	0	0	- 1	3	26
3	2 SCALES, Aaron		1-1	0-0	0-0	0	0	0	0	2	0	1	1	0	4
L	Team					1	_ 1	2							
Γ	Totals		15-50	1-18	19-23	5	22	27	21	50	6	13	3	8	200
l	FG % 1st Half: 6-26 23.1% 3FG % 1st Half: 1-10 10.0% FT % 1st Half: 5-7 71.4%	21	nd half: 0	-24 37.5 I-8 0.6 I-16 87.5	0% Gar	ne:	15-50 1-18 19-23		0.0% 5.6% 2.6%						Deadbal Rebound 3,1

ı			, To						Re	boun	ds							
ı	aa	Player				FG-FGA	FG-FGA	FT-FTA	Off	Def	Tot	PF	TP	Α	TO	Blk	Stl	Min
ı	45	BROEKHO	FF, Ry	an	f	3-7	1-3	3-3	2	10	12	2	10	2	0	0	0	30
ı	55	VAN WIJK,	Kevin		f	2-4	0-0	2-2	2	4	6	3	6	2	- 1	0	0	20
ı	03	BOGAN, W	ill		g	5-6	3-4	0-0	0	2	2	1	13	3	3	0	- 1	33
ı	15	BUGGS, Er	ik		g	2-2	0-0	1-3	0	2	2	4	5	3	5	1	4	25
ı	23	KENNEY, N	∕latt		g	5-14	3-10	1-4	2	1	3	1	14	3	- 1	1	0	25
ı	02	COLEMAN	, Jordai	n		3-9	1-5	2-2	2	6	8	3	9	-1	4	0	2	23
ı	04	DORITY, La	aVonte			3-7	1-3	2-3	1	1	2	4	9	-1	2	0	0	22
ı	05	CAPOBIAN	CO, Bo	obby		2-5	1-1	1-2	0	0	0	1	6	0	2	1	0	12
ı	14	FERNANDI	EZ, Vas	shil		1-2	0-0	0-0	0	2	2	1	2	0	0	0	0	10
ı		Team							4	2	6							
ı		Totals				26-56	10-26	12-19	13	30	43	20	74	15	18	3	7	200
	31	3FG % 1st Half: 5-13 38.5% 2		21	nd half: 5	1-30 46.1 13 38.1 1-9 66.1	5% Gar	me:	26-56 10-26 12-19	3	6.4% 8.5% 3.2%						Deadbal Rebound	
		F1 % 1st Half: 6-10 60.0% 2																

Score by periods

2nd Chance 2 17 Last FG - CSU 2nd-00:26, VALPO 2nd-00:43. Largest lead - CSU None, VALPO by 26 2nd-00:43



Men's Basketball Game Notes

Contact: AARON LEAVITT
Aaron.Leavitt@valpo.edu

Office: 219.464.6953 **Cell:** 219.476.6680 www.valpoathletics.com

Valpo Sports Media Relations Athletics-Recreation Center 1009 Union Street Valparaiso IN 46383

	Game #17
**	
Va	lpo 75, UIC 70
Official Basketball Box Score - 0	-
Valparaiso vs UIC Flames	
1-9-13 7:10 p.m. at Chicago, III.	UIC Pavilion)
Valparaiso 75 • 12-5 2-1 HL)	
■ Player	Total 3-Ptr Rebounds FG-FGA FG-FGA FT-FTA Off Def Tot PF TP A TO Blk Sti Min
45 BROEKHOFF, Ryan f	7-13 3-6 4-5 2 8 10 0 21 1 4 0 0 31
55 VAN WIJK, Kevin f 03 BOGAN, Will g	4-5 0-0 8-8 0 3 3 5 16 0 4 0 0 23 0-5 0-5 2-2 1 0 1 1 2 0 0 0 0 29
15 BUGGS, Erik g	2-3 0-0 0-1 1 2 3 3 4 2 2 0 1 25
23 KENNEY, Matt g 02 COLEMAN, Jordan	0-2
04 DORITY, LaVonte	6-11 3-5 3-4 0 1 1 0 18 4 2 0 1 25
05 CAPOBIANCO, Bobby 12 BOGGS, Ben	2-3 0-0 2-4 1 5 6 5 6 0 1 0 1 16 1-1 0-0 0-0 0 0 0 0 2 1 0 0 0 7
Team	1 0 1
Totals	22-44 6-18 25-30 6 25 31 16 75 11 15 1 3 200
3FG % 1st Half: 2-11 18.2% 2r	ld half: 13-23 56.5% Game: 22-44 50.0% Deadball nd half: 4-7 57.1% Game: 6-18 33.3% Rebounds
FT % 1st Half: 13-14 92.9% 2r	d half: 12-16 75.0% Game: 25-30 83.3% 2
UIC Flames 70 • 10-6 1-2 HL)	
au Player	Total 3-Ptr Rebounds FG-FGA FG-FGA FT-FTA Off Def Tot PF TP A TO Blk Sti Min
10 Brown,Marc f	0-3 0-0 0-0 1 1 2 0 0 1 2 0 1 30
 Humes, Hayden f Crittle, Josh c 	5-10 2-3 0-0 1 0 1 5 12 1 1 0 1 29 6-14 0-0 4-4 2 5 7 4 16 2 0 1 0 30
o1 Barnes, Daniel g	3-9 0-4 0-0 1 7 8 2 6 2 2 0 8 36
04 Talton,Gary g 03 Miller,Joey	6-8 2-2 11-11 0 3 3 4 25 4 2 0 1 32 1-2 0-0 1-1 0 0 0 1 3 0 1 1 0 14
23 Parker, Jay	2-5 0-0 2-2 0 1 1 0 6 1 0 0 0 12
33 Fells,Ahman 40 Wiegand,Jake	0-1 0-0 0-0 0 0 0 2 0 0 0 0 1 8 1-1 0-0 0-0 1 0 1 1 2 0 0 0 0 3
44 Simonton,Will	0-3 0-0 0-0 1 2 3 3 0 0 0 0 0 6
Team Totals	24-56 4-9 18-18 7 19 26 22 70 11 9 2 12 200
	24-50 4-9 18-18 7 19 20 22 70 11 9 2 12 200 nd half: 13-28 46.4% Game: 24-56 42.9% Deadball
3FG % 1st Half: 0-1 0.0% 2r	d half: 4-8 50.0% Game: 4-9 44.4% Rebounds
	unian. 10-10 100.0/6 Gaine. 10-10 100.0/6
Officials: Brad Gaston, Jerry Heater, Rob K Technical fouls: Valparaiso-None. UIC Flan	
Attendance: 3040	
	2nd Total In Off 2nd Fast 42 75 Points Paint T/D Chance Break Bench
	42 75 40 70 VALPO 30 11 7 0 28 UIC 26 23 4 4 11
Last FG - VALPO 2nd-00:24, UIC 2nd-00:01.	Score tied - 13 times.
Largest lead - VALPO by 7 1st-11:22, UIC by 9 2	nd-15:20. Lead changed - 5 times.

2012-13 Valparaiso Basketball Valparaiso Combined Team Statistics (as of Jan 10, 2013) All games

RECORD:	OVERALL	HOME	AWAY	NEUTRAL
ALL GAMES	12-5	8-1	4-4	0-0
CONFERENCE	2-1	1-1	1-0	0-0
NON-CONFERENCE	10-4	7-0	3-4	0-0

					Total		3-Poir	nt	F-Thro	W		Rebou	ınds									
##	Player	gp-gs	min	avg	fg-fga	fg%	3fg-fga	3fg%	ft-fta	ft%	off	def	tot	avg	pf	dq	а	to	blk	stl	pts	avg
45	BROEKHOFF, Ryan	16-16	511	31.9	84-172	.488	40-91	.440	55-60	.917	21	110	131	8.2	23	0	30	29	7	17	263	16.4
04	DORITY, LaVonte	8-4	207	25.9	27-76	.355	10-33	.303	41-48	.854	5	10	15	1.9	17	0	19	21	2	10	105	13.1
55	VAN WIJK, Kevin	17-17	383	22.5	68-117	.581	0-1	.000	74-94	.787	35	56	91	5.4	57	6	10	36	7	13	210	12.4
12	BOGGS, Ben	16-15	357	22.3	37-84	.440	12-39	.308	20-22	.909	16	28	44	2.8	28	1	8	17	0	8	106	6.6
23	KENNEY, Matt	17-6	390	22.9	37-90	.411	16-49	.327	16-27	.593	5	39	44	2.6	25	1	51	34	4	9	106	6.2
05	CAPOBIANCO, Bobby	13-1	223	17.2	32-63	.508	3-9	.333	14-25	.560	20	42	62	4.8	31	2	6	23	8	5	81	6.2
02	COLEMAN, Jordan	17-0	316	18.6	33-80	.413	8-27	.296	21-35	.600	19	37	56	3.3	28	1	8	19	6	17	95	5.6
15	BUGGS, Erik	17-13	452	26.6	33-66	.500	2-13	.154	19-37	.514	10	31	41	2.4	50	1	58	44	3	24	87	5.1
03	BOGAN, Will	17-13	399	23.5	24-71	.338	20-57	.351	9-10	.900	4	16	20	1.2	19	0	18	25	0	13	77	4.5
10	ROSSI, Alex	9-0	46	5.1	7-10	.700	5-8	.625	0-0	.000	0	4	4	0.4	2	0	1	4	0	1	19	2.1
14	FERNANDEZ, Vashil	15-0	141	9.4	6-12	.500	0-0	.000	4-13	.308	7	20	27	1.8	18	0	4	12	9	2	16	1.1
	Team										23	29	52					6				
	Total	17	3425		388-841	.461	116-327	.355	273-371	.736	165	422	587	34.5	298	12	213	270	46	119	1165	68.5
	Opponents	17	3425		348-869	.400	81-226	.358	236-333	.709	142	334	476	28.0	349	-	177	236	49	125	1013	59.6

TEAM STATISTICS	VALPO	OPP
SCORING	1165	1013
Points per game	68.5	59.6
Scoring margin	+8.9	-
FIELD GOALS-ATT	388-841	348-869
Field goal pct	.461	.400
3 POINT FG-ATT	116-327	81-226
3-point FG pct	.355	.358
3-pt FG made per game	6.8	4.8
FREE THROWS-ATT	273-371	236-333
Free throw pct	.736	.709
F-Throws made per game	16.1	13.9
REBOUNDS	587	476
Rebounds per game	34.5	28.0
Rebounding margin	+6.5	-
ASSISTS	213	177
Assists per game	12.5	10.4
TURNOVERS	270	236
Turnovers per game	15.9	13.9
Turnover margin	-2.0	-
Assist/turnover ratio	0.8	0.8
STEALS	119	125
Steals per game	7.0	7.4
BLOCKS	46	49
Blocks per game	2.7	2.9
ATTENDANCE	23173	46898
Home games-Avg/Game	9-2575	8-5862
Neutral site-Avg/Game	-	0-0

Score by Periods	1st	2nd	OT	Totals
Valparaiso	548	604	13	1165
Opponents	464	541	8	1013

	Date	Opponent		Score	Att.
	11/09/12	GEORGIA SOUTHERN	W	85-54	3864
	11/13/12	NORTHERN ILLINOIS	W	69-46	2445
	11/15/12	at Nebraska	L	48-50	8526
	11/18/12	at Kent State	Wot	88-83	1858
	11/23/12	CHICAGO STATE	W	67-46	2477
	11/24/12	BETHUNE-COOKMAN	W	77-64	2088
	12/02/12	at Saint Louis	L	49-62	6357
	12/5/12	IPFW	W	63-52	2179
	12-08-12	at #18/20 New Mexico	L	52-65	15244
	12/15/12	at Missouri State	W	62-54	5465
	12/17/12	at Oakland	L	68-70	2065
	12/20/12	IUPUI	W	89-69	1644
	12/22/12	PURDUE CALUMET	W	79-51	1681
	12/29/12	at Murray State	W	66-64	4343
*	01/02/13	LOYOLA	L	54-63	3119
*	01/04/13	CLEVELAND STATE	W	74-50	3676
*	1-9-13	at UIC Flames	W	75-70	3040

^{* -} Conference game

2012-13 Valparaiso Basketball Valparaiso Combined Team Statistics (as of Jan 10, 2013) Conference games

RECORD:	OVERALL	HOME	AWAY	NEUTRAL
ALL GAMES	2-1	1-1	1-0	0-0
CONFERENCE	2-1	1-1	1-0	0-0
NON-CONFERENCE	0-0	0-0	0-0	0-0

					Total		3-Point		F-Throw Rebounds													
##	Player	gp-gs	min	avg	fg-fga	fg%	3fg-fga	3fg%	ft-fta	ft%	off	def	tot	avg	pf	dq	а	to	blk	stl	pts	avg
45	BROEKHOFF, Ryan	3-3	97	32.3	16-32	.500	7-14	.500	7-8	.875	4	25	29	9.7	4	0	7	6	0	0	46	15.3
04	DORITY, LaVonte	3-1	70	23.3	10-25	.400	4-10	.400	13-15	.867	2	3	5	1.7	5	0	5	7	1	2	37	12.3
55	VAN WIJK, Kevin	3-3	68	22.7	10-17	.588	0-0	.000	12-14	.857	6	10	16	5.3	11	1	2	7	1	2	32	10.7
23	KENNEY, Matt	3-3	74	24.7	6-19	.316	3-11	.273	5-8	.625	2	6	8	2.7	2	0	8	3	2	0	20	6.7
15	BUGGS, Erik	3-2	74	24.7	8-13	.615	1-2	.500	1-4	.250	1	6	7	2.3	11	0	6	8	1	7	18	6.0
03	BOGAN, Will	3-2	75	25.0	5-14	.357	3-12	.250	2-2	1.000	1	3	4	1.3	2	0	3	6	0	2	15	5.0
05	CAPOBIANCO, Bobby	3-0	43	14.3	5-13	.385	1-1	1.000	3-6	.500	1	8	9	3.0	9	1	0	4	2	1	14	4.7
02	COLEMAN, Jordan	3-0	57	19.0	4-14	.286	1-6	.167	4-4	1.000	5	9	14	4.7	6	0	1	4	1	3	13	4.3
12	BOGGS, Ben	2-1	32	16.0	3-7	.429	0-3	.000	0-0	.000	1	2	3	1.5	2	0	2	1	0	2	6	3.0
14	FERNANDEZ, Vashil	2-0	10	5.0	1-2	.500	0-0	.000	0-0	.000	0	2	2	1.0	1	0	0	0	0	0	2	1.0
	Team										6	3	9									
	Total	3	600		68-156	.436	20-59	.339	47-61	.770	29	77	106	35.3	53	2	34	46	8	19	203	67.7
	Opponents	3	600		61-153	.399	11-42	.262	50-59	.847	20	67	87	29.0	57	-	34	36	10	28	183	61.0

TEAM STATISTICS	VALPO	OPP
SCORING	203	183
Points per game	67.7	61.0
Scoring margin	+6.7	-
FIELD GOALS-ATT	68-156	61-153
Field goal pct	.436	.399
3 POINT FG-ATT	20-59	11-42
3-point FG pct	.339	.262
3-pt FG made per game	6.7	3.7
FREE THROWS-ATT	47-61	50-59
Free throw pct	.770	.847
F-Throws made per game	15.7	16.7
REBOUNDS	106	87
Rebounds per game	35.3	29.0
Rebounding margin	+6.3	-
ASSISTS	34	34
Assists per game	11.3	11.3
TURNOVERS	46	36
Turnovers per game	15.3	12.0
Turnover margin	-3.3	-
Assist/turnover ratio	0.7	0.9
STEALS	19	28
Steals per game	6.3	9.3
BLOCKS	8	10
Blocks per game	2.7	3.3
ATTENDANCE	6795	3040
Home games-Avg/Game	2-3398	1-3040
Neutral site-Avg/Game	-	0-0

Score by Periods	1st	2nd	Totals
Valparaiso	92	111	203
Opponents	74	109	183

	Date	Opponent		Score	Att.
*	01/02/13	LOYOLA	L	54-63	3119
*	01/04/13	CLEVELAND STATE	W	74-50	3676
*	1-9-13	at UIC Flames	W	75-70	3040

^{* -} Conference game

2012-13 Valparaiso Basketball Valparaiso Team Game-by-Game (as of Jan 11, 2013) All games

TEAM STATISTICS

				Total		3-Pointers Free thr		ree throws Rebounds												
Opponent	Date	Score		fg-fga	pct	3fg-fga	pct	ft-fta	pct	off	def	tot	avg	pf	а	t/o	blk	stl	pts	avg
GEORGIA SOUTHERN	11/09/12	85-54	W	27-51	.529	13-24	.542	18-21	.857	14	17	31	31.0	17	19	14	1	14	85	85.0
NORTHERN ILLINOIS	11/13/12	69-46	W	25-48	.521	13-24	.542	6-9	.667	4	31	35	33.0	9	16	17	7	8	69	77.0
at Nebraska	11/15/12	48-50	L	16-47	.340	2-15	.133	14-21	.667	8	28	36	34.0	15	7	11	0	3	48	67.3
at Kent State	11/18/12	88-83	Wot	25-43	.581	4-12	.333	34-41	.829	7	19	26	32.0	27	12	20	6	6	88	72.5
CHICAGO STATE	11/23/12	67-46	W	25-63	.397	6-21	.286	11-14	.786	17	27	44	34.4	13	14	12	2	5	67	71.4
BETHUNE-COOKMAN	11/24/12	77-64	W	23-42	.548	8-15	.533	23-31	.742	8	25	33	34.2	17	13	18	1	6	77	72.3
at Saint Louis	12/02/12	49-62	L	15-46	.326	5-21	.238	14-20	.700	10	16	26	33.0	24	6	18	0	6	49	69.0
IPFW	12/5/12	63-52	W	20-49	.408	5-17	.294	18-25	.720	9	26	35	33.2	16	14	13	4	6	63	68.2
at #18/20 New Mexico	12-08-12	52-65	L	18-37	.486	8-18	.444	8-13	.615	1	21	22	32.0	23	12	23	1	4	52	66.4
at Missouri State	12/15/12	62-54	W	15-37	.405	7-21	.333	25-36	.694	11	26	37	32.5	16	13	16	4	6	62	66.0
at Oakland	12/17/12	68-70	L	27-53	.509	7-23	.304	7-10	.700	6	32	38	33.0	19	12	19	3	5	68	66.2
IUPUI	12/20/12	89-69	W	32-64	.500	4-21	.190	21-26	.808	17	24	41	33.7	16	18	8	2	6	89	68.1
PURDUE CALUMET	12/22/12	79-51	W	28-51	.549	8-20	.400	15-25	.600	9	26	35	33.8	14	13	18	5	16	79	68.9
at Murray State	12/29/12	66-64	W	24-54	.444	6-16	.375	12-18	.667	15	27	42	34.4	19	10	17	2	9	66	68.7
LOYOLA	01/02/13	54-63	L	20-56	.357	4-15	.267	10-12	.833	10	22	32	34.2	17	8	13	4	9	54	67.7
CLEVELAND STATE	01/04/13	74-50	W	26-56	.464	10-26	.385	12-19	.632	13	30	43	34.8	20	15	18	3	7	74	68.1
at UIC Flames	1-9-13	75-70	W	22-44	.500	6-18	.333	25-30	.833	6	25	31	34.5	16	11	15	1	3	75	68.5
Valparaiso		1165		388-841	.461	116-327	.355	273-371	.736	165	422	587	34.5	298	213	270	46	119	1165	68.5
Opponents		1013		348-869	.400	81-226	.358	236-333	.709	142	334	476	28.0	349	177	236	49	125	1013	59.6

Games played: 17 Points/game: 68.5 FG Pct: 46.1 3FG Pct: 35.5 FT Pct: 73.6 Rebounds/game: 34.5 Assists/game: 12.5 Turnovers/game: 15.9 Assist/turnover ratio: 0.8 Steals/game: 7.0 Blocks/game: 2.7

2012-13 Valparaiso Basketball Valparaiso Points-Rebounds-Assists (as of Jan 11, 2013) All games

				02	03	04	05	10	12	14
Opponent	Date	Score		COLEMAN,JO	BOGAN,WILL	DORITY,LAV	CAPOBIANCO	ROSSI,ALEX	BOGGS,BEN	FERNANDEZ,
GEORGIA SOUTHERN	11/09/12	85-54	W	15-5-1	6-0-4	DNP	DNP	9-1-0	7-7-0	5-3-0
NORTHERN ILLINOIS	11/13/12	69-46	W	6-1-2	3-4-0	DNP	DNP	5-1-1	11-3-0	0-3-1
at Nebraska	11/15/12	48-50	L	6-6-0	3-0-1	DNP	DNP	0-0-0	5-0-1	0-1-1
at Kent State	11/18/12	88-83	W	8-2-0	5-2-2	DNP	DNP	DNP	4-0-1	0-0-0
CHICAGO STATE	11/23/12	67-46	W	8-1-0	3-2-0	DNP	10-11-0	0-0-0	9-8-0	2-2-0
BETHUNE-COOKMAN	11/24/12	77-64	W	1-3-1	11-1-1	DNP	4-1-1	0-0-0	8-3-1	0-1-1
at Saint Louis	12/02/12	49-62	L	4-4-0	3-0-1	DNP	0-1-0	0-0-0	5-1-0	2-5-0
IPFW	12/5/12	63-52	W	4-3-0	2-0-1	DNP	9-4-1	DNP	6-3-0	2-3-1
at #18/20 New Mexico	12-08-12	52-65	L	4-2-0	6-2-2	DNP	4-4-1	0-0-0	0-1-0	0-0-0
at Missouri State	12/15/12	62-54	W	2-1-0	1-0-0	20-2-2	10-3-2	DNP	3-4-1	0-0-0
at Oakland	12/17/12	68-70	L	6-4-2	0-1-0	14-1-3	9-9-0	DNP	11-1-0	0-0-0
IUPUI	12/20/12	89-69	W	0-3-0	5-2-1	7-2-4	10-7-0	0-0-0	12-4-2	0-1-0
PURDUE CALUMET	12/22/12	79-51	W	8-3-1	14-1-0	19-3-4	4-7-1	5-2-0	12-4-0	3-6-0
at Murray State	12/29/12	66-64	W	10-4-0	0-1-2	8-2-1	7-6-0	DNP	7-2-0	DNP
LOYOLA	01/02/13	54-63	L	2-3-0	0-1-0	10-2-0	2-3-0	DNP	4-3-1	0-0-0
CLEVELAND STATE	01/04/13	74-50	W	9-8-1	13-2-3	9-2-1	6-0-0	DNP	DNP	2-2-0
at UIC Flames	1-9-13	75-70	W	2-3-0	2-1-0	18-1-4	6-6-0	DNP	2-0-1	DNP

				15	23	45	55
Opponent	Date	Score		BUGGS,ERIK	KENNEY,MAT	BROEKHOFF,	VAN WIJK,K
GEORGIA SOUTHERN	11/09/12	85-54	W	6-3-9	7-2-2	14-3-2	16-4-1
NORTHERN ILLINOIS	11/13/12	69-46	W	4-3-7	16-1-2	20-13-1	4-2-2
at Nebraska	11/15/12	48-50	L	3-1-0	3-6-3	8-10-1	20-6-0
at Kent State	11/18/12	88-83	W	15-2-2	16-6-5	15-5-2	25-5-0
CHICAGO STATE	11/23/12	67-46	W	4-4-6	4-2-7	15-5-1	12-8-0
BETHUNE-COOKMAN	11/24/12	77-64	W	4-0-3	0-6-3	30-7-1	19-8-1
at Saint Louis	12/02/12	49-62	L	5-2-4	10-1-0	10-7-1	10-3-0
IPFW	12/5/12	63-52	W	7-1-3	0-3-3	21-9-4	12-6-1
at #18/20 New Mexico	12-08-12	52-65	L	3-3-6	4-1-1	24-7-2	7-2-0
at Missouri State	12/15/12	62-54	W	2-4-3	0-0-1	15-9-3	9-9-1
at Oakland	12/17/12	68-70	L	4-4-3	3-1-3	10-10-1	11-3-0
IUPUI	12/20/12	89-69	W	8-3-1	15-4-6	17-9-4	15-3-0
PURDUE CALUMET	12/22/12	79-51	W	0-1-3	4-0-3	DNP	10-7-1
at Murray State	12/29/12	66-64	W	4-3-2	4-3-4	18-8-0	8-9-1
LOYOLA	01/02/13	54-63	L	9-2-1	2-2-2	15-7-4	10-7-0
CLEVELAND STATE	01/04/13	74-50	W	5-2-3	14-3-3	10-12-2	6-6-2
at UIC Flames	1-9-13	75-70	W	4-3-2	4-3-3	21-10-1	16-3-0

2012-13 Valparaiso Basketball Valparaiso Game-by-Game Highs (as of Jan 11, 2013) All games

Opponent	Date	Score	Points	Rebounds	Assists	Steals	Blocked shots
GEORGIA SOUTHERN	11/09/12	85-54	16-VAN WIJK, Kevin	7-BOGGS, Ben	9-BUGGS, Erik	3-VAN WIJK, Kevin	1-COLEMAN, Jordan
NORTHERN ILLINOIS	11/13/12	69-46	20-BROEKHOFF, Rya	13-BROEKHOFF, Rya	7-BUGGS, Erik	2-BUGGS, Erik BROEKHOFF, Ryan	4-FERNANDEZ, Vas
at Nebraska	11/15/12	48-50	20-VAN WIJK, Kevin	10-BROEKHOFF, Rya	3-KENNEY, Matt	1-KENNEY, Matt BOGGS, Ben VAN WIJK, Kevin	None
at Kent State	11/18/12	88-83	25-VAN WIJK, Kevin	6-KENNEY, Matt	5-KENNEY, Matt	2-BOGAN, Will	2-FERNANDEZ, Vas BROEKHOFF, Ryan
CHICAGO STATE	11/23/12	67-46	15-BROEKHOFF, Rya	11-CAPOBIANCO, Bo	7-KENNEY, Matt	2-BROEKHOFF, Rya	1-CAPOBIANCO, Bo COLEMAN, Jordan
BETHUNE-COOKMAN	11/24/12	77-64	30-BROEKHOFF, Rya	8-VAN WIJK, Kevin	3-BUGGS, Erik KENNEY, Matt	2-BUGGS, Erik	1-VAN WIJK, Kevin
at Saint Louis	12/02/12	49-62	10-VAN WIJK, Kevin BROEKHOFF, Ryan KENNEY, Matt	7-BROEKHOFF, Rya	4-BUGGS, Erik	3-BROEKHOFF, Rya	None
IPFW	12/5/12	63-52	21-BROEKHOFF, Rya	9-BROEKHOFF, Rya	4-BROEKHOFF, Rya	2-BROEKHOFF, Rya	2-COLEMAN, Jordan
at #18/20 New Mexico	12-08-12	52-65	24-BROEKHOFF, Rya	7-BROEKHOFF, Rya	6-BUGGS, Erik	2-BROEKHOFF, Rya	1-BUGGS, Erik
at Missouri State	12/15/12	62-54	20-DORITY, LaVonte	9-BROEKHOFF, Rya VAN WIJK, Kevin	3-BUGGS, Erik BROEKHOFF, Ryan	2-DORITY, LaVonte	3-BROEKHOFF, Rya
at Oakland	12/17/12	68-70	14-DORITY, LaVonte	10-BROEKHOFF, Rya	3-BUGGS, Erik DORITY, LaVonte KENNEY, Matt	2-BUGGS, Erik BROEKHOFF, Ryan	1-CAPOBIANCO, Bo VAN WIJK, Kevin DORITY, LaVonte
IUPUI	12/20/12	89-69	17-BROEKHOFF, Rya	9-BROEKHOFF, Rya	6-KENNEY, Matt	2-BOGAN, Will DORITY, LaVonte	1-BROEKHOFF, Rya CAPOBIANCO, Bob
PURDUE CALUMET	12/22/12	79-51	19-DORITY, LaVonte	7-VAN WIJK, Kevin CAPOBIANCO, Bob	4-DORITY, LaVonte	4-COLEMAN, Jordan	
at Murray State	12/29/12	66-64	18-BROEKHOFF, Rya	9-VAN WIJK, Kevin	4-KENNEY, Matt	2-COLEMAN, Jordan BUGGS, Erik DORITY, LaVonte VAN WIJK, Kevin	1-KENNEY, Matt CAPOBIANCO, Bob
LOYOLA	01/02/13	54-63	15-BROEKHOFF, Rya	7-BROEKHOFF, Rya VAN WIJK, Kevin	4-BROEKHOFF, Rya	2-BOGGS, Ben BUGGS, Erik VAN WIJK, Kevin	1-CAPOBIANCO, Bo DORITY, LaVonte COLEMAN, Jordan VAN WIJK, Kevin
CLEVELAND STATE	01/04/13	74-50	14-KENNEY, Matt	12-BROEKHOFF, Rya	3-BUGGS, Erik BOGAN, Will KENNEY, Matt	4-BUGGS, Erik	1-KENNEY, Matt CAPOBIANCO, Bob BUGGS, Erik
at UIC Flames	1-9-13	75-70	21-BROEKHOFF, Rya	10-BROEKHOFF, Rya	4-DORITY, LaVonte	1-DORITY, LaVonte BUGGS, Erik CAPOBIANCO, Bob	1-KENNEY, Matt

Individual Career History

	BOGAN, Will																			
			Total		3-Point	3-Point F-Throws		Rebounds										Scorin	ng	
Season	gp-gs	min/avg	fg-fga	pct	fg-fga	pct	ft-fta	pct	off	def	tot	avg	pf	fo	ast	to	blk	stl	pts	avg
2011-12	34-32	944/27.8	82-188	.436	61-149	.409	21-28	.750	12	40	52	1.5	59	2	49	40	2	23	246	7.2
2012-13 TOTAL	17-13 51-45	399/23.5 1343/26.3	24-71 106-259	.338 .409	20-57 81-206	.351	9-10 30-38	.900 .789	4 16	16 56	20 72	1.2 1.4	19 78	0 2	18 67	25 65	0 2	13 36	77 323	4.5 6.3
TOTAL	1 31-43	1343/20.3	100-233	.403	01-200	.555			10			1.4	70	2	01	00	2	30	525	0.5
						BOGGS, Ben														
0			Total		3-Point			F-Throws		Rebounds				•					Scorin	•
Season 2011-12	gp-gs 24-20	min/avg 517/21.5	fg-fga 30-102	.294	fg-fga 16-54	.296	<u>ft-fta</u> 33-41	.805	<u>off</u> 17	<u>def</u> 59	<u>tot</u> 76	3.2	<u>pf</u> 46	<u>fo</u> 2	22	<u>to</u> 36	<u>blk</u> 2	stl 7	<u>pts</u> 109	<u>avg</u> 4.5
2011-12	16-15	357/22.3	37-84	.440	12-39	.308	20-22	.909	16	28	44	2.8	28	1	8	17	0	8	109	6.6
TOTAL	40-35	874/21.9	67-186	.360	28-93	.301	53-63	.841	33	87	120	3.0	74	3	30	53	2	15	215	5.4
	BROEKHOFF, Ryan																			
		1	Total		3-Point	1	F-Throw	s I		Rebo	unds							- 1	Scorir	na
Season	gp-gs	min/avg	fg-fga	pct	fg-fga	pct	ft-fta	pct	off	def	tot	avg	pf	fo	ast	to	blk	stl	pts	avg
2009-10	32-6	494/15.4	67-164	.409	39-107	.364	33-43	.767	45	84	129	4.0	45	0	29	24	13	15	206	6.4
2010-11	35-34	979/28.0	126-258	.488	64-143	.448	44-57	.772	42	140	182	5.2	78	1	63	41	39	35		10.3
2011-12	34-34	1107/32.6	161-328	.491	66-169	.391	120-151	.795	62	228	290	8.5	67	1	79	57	21	45	508	
2012-13 TOTAL	16-16 117-90	511/31.9 3091/26.4	84-172 438-922	.488 .475	40-91 209-510	.440 .410	55-60	.917 .810	21 170	110 562	131 732	8.2 6.3	23 213	0 2	30 201	29 151	7 80	17 112		16.4 11.4
TOTAL	117-90	3091/20.4	430-922	.475	209-310	.410	252-311	.010	170	302	132	0.3	213	2	201	131	00	112	1331	11.4
BUGGS, Erik																				
				otal 3-Point F-Throws																
			Total		3-Point		F-Throw	s		Rebo	unds								Scorin	ng
Season	gp-gs	min/avg	fg-fga	pct	fg-fga	pct	ft-fta	pct	off	def	tot	avg	pf	fo	ast	to	blk	stl	pts	avg
2009-10	6-1	80/13.3	fg-fga 3-5	.600	fg-fga 1-3	.333	ft-fta 3-4	pct .750	0	def 7	tot 7	1.2	15	2	13	10	0	4	pts 10	avg 1.7
2009-10 2010-11	6-1 35-34	80/13.3 816/23.3	fg-fga 3-5 40-95	.600 .421	fg-fga 1-3 5-27	.333 .185	ft-fta 3-4 14-43	.750 .326	0 14	def 7 71	7 85	1.2 2.4	15 117	2 6	13 109	10 58	0 4	4 31	pts 10 99	1.7 2.8
2009-10 2010-11 2011-12	6-1 35-34 34-34	80/13.3 816/23.3 897/26.4	fg-fga 3-5 40-95 56-130	.600 .421 .431	fg-fga 1-3 5-27 4-26	.333 .185 .154	14-43 32-62	.750 .326 .516	0 14 15	7 71 67	7 85 82	1.2 2.4 2.4	15 117 98	2	13 109 103	10 58 75	0 4 5	4 31 40	pts 10 99 148	1.7 2.8 4.4
2009-10 2010-11	6-1 35-34	80/13.3 816/23.3	fg-fga 3-5 40-95	.600 .421	fg-fga 1-3 5-27	.333 .185	ft-fta 3-4 14-43	.750 .326	0 14	def 7 71	7 85	1.2 2.4	15 117	2 6	13 109	10 58	0 4	4 31	pts 10 99	1.7 2.8
2009-10 2010-11 2011-12 2012-13	6-1 35-34 34-34 17-13	80/13.3 816/23.3 897/26.4 452/26.6	fg-fga 3-5 40-95 56-130 33-66	.600 .421 .431 .500	fg-fga 1-3 5-27 4-26 2-13	.333 .185 .154 .154 .229	3-4 14-43 32-62 19-37	.750 .326 .516 .514 .456	0 14 15 10 59	7 71 67 31	7 85 82 41	1.2 2.4 2.4 2.4	15 117 98 50	2 6 8 1	13 109 103 58	10 58 75 44	0 4 5 3	4 31 40 24	pts 10 99 148 87	1.7 2.8 4.4 5.1
2009-10 2010-11 2011-12 2012-13	6-1 35-34 34-34 17-13	80/13.3 816/23.3 897/26.4 452/26.6	fg-fga 3-5 40-95 56-130 33-66	.600 .421 .431 .500	fg-fga 1-3 5-27 4-26 2-13	.333 .185 .154 .154 .229	3-4 14-43 32-62 19-37 89-195	750 .326 .516 .514 .456	0 14 15 10 59	7 71 67 31	7 85 82 41 290	1.2 2.4 2.4 2.4	15 117 98 50	2 6 8 1	13 109 103 58	10 58 75 44	0 4 5 3	4 31 40 24	pts 10 99 148 87	1.7 2.8 4.4 5.1 4.0
2009-10 2010-11 2011-12 2012-13	6-1 35-34 34-34 17-13	80/13.3 816/23.3 897/26.4 452/26.6	fg-fga 3-5 40-95 56-130 33-66 186-431	.600 .421 .431 .500	fg-fga 1-3 5-27 4-26 2-13 25-109	.333 .185 .154 .154 .229	ft-fta 3-4 14-43 32-62 19-37 89-195	750 .326 .516 .514 .456	0 14 15 10 59	7 71 67 31 231	7 85 82 41 290	1.2 2.4 2.4 2.4	15 117 98 50	2 6 8 1	13 109 103 58	10 58 75 44	0 4 5 3	4 31 40 24	99 148 87 486	1.7 2.8 4.4 5.1 4.0
2009-10 2010-11 2011-12 2012-13 TOTAL	6-1 35-34 34-34 17-13 121-105 gp-gs 13-1	80/13.3 816/23.3 897/26.4 452/26.6 2922/24.1 min/avg 223/17.2	fg-fga 3-5 40-95 56-130 33-66 186-431 Total fg-fga 32-63	.600 .421 .431 .500 .432	fg-fga 1-3 5-27 4-26 2-13 25-109 3-Point fg-fga 3-9	.333 .185 .154 .154 .229 CA	ft-fta 3-4 14-43 32-62 19-37 89-195 POBIANC F-Throw ft-fta 14-25	pct .750 .326 .516 .514 .456 .456 .50, Bo pct .560	0 14 15 10 59 off 20	def 7 71 67 31 231 Rebo def 42	tot 7 85 82 41 290 unds tot 62	1.2 2.4 2.4 2.4 2.4 2.4 4.8	15 117 98 50 370	2 6 8 1 22 fo	13 109 103 58 358 ast 6	10 58 75 44 274 to 23	0 4 5 3 14 blk 8	4 31 40 24 126	99 148 87 486 Scoring pts 81	avg 1.7 2.8 4.4 5.1 4.0
2009-10 2010-11 2011-12 2012-13 TOTAL	6-1 35-34 34-34 17-13 121-105 gp-gs 13-1	80/13.3 816/23.3 897/26.4 452/26.6 2922/24.1	fg-fga 3-5 40-95 56-130 33-66 186-431 Total fg-fga 32-63	.600 .421 .431 .500 .432	fg-fga 1-3 5-27 4-26 2-13 25-109 3-Point fg-fga	.333 .185 .154 .154 .229	ft-fta 3-4 14-43 32-62 19-37 89-195 POBIANC F-Throw ft-fta 14-25	pct .750 .326 .516 .514 .456 O, Bo	0 14 15 10 59 off 20	7 71 67 31 231 Reboo	tot 7 85 82 41 290 unds tot	1.2 2.4 2.4 2.4 2.4 2.4 4.8	15 117 98 50 370	2 6 8 1 22	13 109 103 58 358	10 58 75 44 274	0 4 5 3 14	4 31 40 24 126	99 148 87 486 Scoring pts 81	1.7 2.8 4.4 5.1 4.0
2009-10 2010-11 2011-12 2012-13 TOTAL Season 2012-13	6-1 35-34 34-34 17-13 121-105 gp-gs 13-1	80/13.3 816/23.3 897/26.4 452/26.6 2922/24.1 min/avg 223/17.2	fg-fga 3-5 40-95 56-130 33-66 186-431 Total fg-fga 32-63	.600 .421 .431 .500 .432	fg-fga 1-3 5-27 4-26 2-13 25-109 3-Point fg-fga 3-9	.333 .185 .154 .154 .229 CA pct	ft-fta 3-4 14-43 32-62 19-37 89-195 POBIANC F-Throw ft-fta 14-25	pct .750 .326 .516 .514 .456 O, Bo pct .560 .560	0 14 15 10 59 oby off 20 20	def 7 71 67 31 231 Rebo def 42	tot 7 85 82 41 290 unds tot 62	1.2 2.4 2.4 2.4 2.4 2.4 4.8	15 117 98 50 370	2 6 8 1 22 fo	13 109 103 58 358 ast 6	10 58 75 44 274 to 23	0 4 5 3 14 blk 8	4 31 40 24 126	99 148 87 486 Scoring pts 81	avg 1.7 2.8 4.4 5.1 4.0
2009-10 2010-11 2011-12 2012-13 TOTAL Season 2012-13	6-1 35-34 34-34 17-13 121-105 gp-gs 13-1	80/13.3 816/23.3 897/26.4 452/26.6 2922/24.1 min/avg 223/17.2	fg-fga 3-5 40-95 56-130 33-66 186-431 Total fg-fga 32-63	.600 .421 .431 .500 .432	fg-fga 1-3 5-27 4-26 2-13 25-109 3-Point fg-fga 3-9	.333 .185 .154 .154 .229 CA pct	ft-fta 3-4 14-43 32-62 19-37 89-195 POBIANC F-Throw ft-fta 14-25 14-25	pct .750 .326 .516 .514 .456 O, Bo s pct .560 .560	0 14 15 10 59 oby off 20 20	def 7 71 67 31 231 Rebo def 42	tot 7 85 82 41 290 unds tot 62 62	1.2 2.4 2.4 2.4 2.4 2.4 4.8	15 117 98 50 370	2 6 8 1 22 fo	13 109 103 58 358 ast 6	10 58 75 44 274 to 23	0 4 5 3 14 blk 8	4 31 40 24 126	99 148 87 486 Scoring pts 81	avg 1.7 2.8 4.4 5.1 4.0 avg 6.2 6.2
2009-10 2010-11 2011-12 2012-13 TOTAL Season 2012-13	6-1 35-34 34-34 17-13 121-105 gp-gs 13-1	80/13.3 816/23.3 897/26.4 452/26.6 2922/24.1 min/avg 223/17.2	fg-fga 3-5 40-95 56-130 33-66 186-431 Total fg-fga 32-63 32-63	.600 .421 .431 .500 .432	fg-fga 1-3 5-27 4-26 2-13 25-109 3-Point fg-fga 3-9 3-9	.333 .185 .154 .154 .229 CA pct	ft-fta 3-4 14-43 32-62 19-37 89-195 POBIANC F-Throw ft-fta 14-25 14-25	pet	0 14 15 10 59 oby off 20 20	def 7 71 67 31 231 Rebo def 42 42	tot 7 85 82 41 290 unds tot 62 62 unds tot	1.2 2.4 2.4 2.4 2.4 2.4 4.8	15 117 98 50 370	2 6 8 1 22 fo	13 109 103 58 358 ast 6	10 58 75 44 274 to 23	0 4 5 3 14 blk 8	4 31 40 24 126	99 148 87 486 Scorin pts 81 81	avg 1.7 2.8 4.4 5.1 4.0 avg 6.2 6.2
2009-10 2010-11 2011-12 2012-13 TOTAL Season 2012-13 TOTAL	6-1 35-34 34-34 17-13 121-105 gp-gs 13-1 13-1 gp-gs 17-0	80/13.3 816/23.3 897/26.4 452/26.6 2922/24.1 min/avg 223/17.2 223/17.2 min/avg 316/18.6	fg-fga 3-5 40-95 56-130 33-66 186-431 Total fg-fga 32-63 32-63 Total fg-fga 33-80	.600 .421 .431 .500 .432 pct .508 .508	fg-fga 1-3 5-27 4-26 2-13 25-109 3-Point fg-fga 3-9 3-Point fg-fga 8-27	.333 .185 .154 .154 .229 CA pct .333 .333	ft-fta 3-4 14-43 32-62 19-37 89-195 POBIANC F-Throw ft-fta 14-25 14-25 COLEMAN, F-Throw ft-fta 21-35	pet .750 .326 .516 .514 .456 O, Bo pet .560 .560 Jorda pet .600	0 14 15 10 59 off 20 20 off 19	def 7 71 67 31 231 Rebo def 42 42	tot 7 85 82 41 290 unds tot 62 62 unds tot 56	1.2 2.4 2.4 2.4 2.4 2.4 4.8 4.8	15 117 98 50 370 pf 31 31 31	2 6 8 1 22 fo 2 2	13 109 103 58 358 ast 6 6	10 58 75 44 274 to 23 23 23	0 4 5 3 14 blk 8 8	4 31 40 24 126 stil 5 5	99 148 87 486 Scorin pts 81 81 Scorin pts 95	avg 1.7 2.8 4.4 5.1 4.0 mg avg 6.2 6.2 5.6
2009-10 2010-11 2011-12 2012-13 TOTAL Season 2012-13 TOTAL	6-1 35-34 34-34 17-13 121-105 gp-gs 13-1 13-1	80/13.3 816/23.3 897/26.4 452/26.6 2922/24.1 min/avg 223/17.2 223/17.2	fg-fga 3-5 40-95 56-130 33-66 186-431 Total fg-fga 32-63 32-63 Total fg-fga	.600 .421 .431 .500 .432 pct .508 .508	fg-fga 1-3 5-27 4-26 2-13 25-109 3-Point fg-fga 3-9 3-Point fg-fga	.333 .185 .154 .154 .229 CA pct .333 .333	ft-fta 3-4 14-43 32-62 19-37 89-195 POBIANC F-Throw ft-fta 14-25 14-25 COLEMAN, F-Throw ft-fta	pet	0 14 15 10 59 off 20 20	def 7 71 67 31 231 Rebo def 42 42	tot 7 85 82 41 290 unds tot 62 62 unds tot	1.2 2.4 2.4 2.4 2.4 2.4 4.8 4.8	15 117 98 50 370 pf 31 31	2 6 8 1 22 fo 2 2	13 109 103 58 358 ast 6 6	10 58 75 44 274 to	0 4 5 3 14 blk 8 8	4 31 40 24 126 stl	99 148 87 486 Scorin pts 81 81 Scorin pts 95	avg 1.7 2.8 4.4 5.1 4.0 mg avg 6.2 6.2
2009-10 2010-11 2011-12 2012-13 TOTAL Season 2012-13 TOTAL	6-1 35-34 34-34 17-13 121-105 gp-gs 13-1 13-1 gp-gs 17-0	80/13.3 816/23.3 897/26.4 452/26.6 2922/24.1 min/avg 223/17.2 223/17.2 min/avg 316/18.6	fg-fga 3-5 40-95 56-130 33-66 186-431 Total fg-fga 32-63 32-63 Total fg-fga 33-80	.600 .421 .431 .500 .432 pct .508 .508	fg-fga 1-3 5-27 4-26 2-13 25-109 3-Point fg-fga 3-9 3-Point fg-fga 8-27	.333 .185 .154 .154 .229 CA pet .333 .333 .333	ft-fta 3-4 14-43 32-62 19-37 89-195 POBIANC F-Throw ft-fta 14-25 14-25 COLEMAN, F-Throw ft-fta 21-35	pet .750 .326 .516 .514 .456 O, Bo s pet .560 .560 , Jorda s pet .600 .600	0 14 15 10 59 bby off 20 20 an	def 7 71 67 31 231 Rebo def 42 42 42 Rebo def	tot 7 85 82 41 290 unds tot 62 62 unds tot 56	1.2 2.4 2.4 2.4 2.4 2.4 4.8 4.8	15 117 98 50 370 pf 31 31 31	2 6 8 1 22 fo 2 2	13 109 103 58 358 ast 6 6	10 58 75 44 274 to 23 23 23	0 4 5 3 14 blk 8 8	4 31 40 24 126 stil 5 5	99 148 87 486 Scorin pts 81 81 Scorin pts 95	avg 1.7 2.8 4.4 5.1 4.0 mg avg 6.2 6.2 5.6
2009-10 2010-11 2011-12 2012-13 TOTAL Season 2012-13 TOTAL	6-1 35-34 34-34 17-13 121-105 gp-gs 13-1 13-1 gp-gs 17-0	80/13.3 816/23.3 897/26.4 452/26.6 2922/24.1 min/avg 223/17.2 223/17.2 min/avg 316/18.6	fg-fga 3-5 40-95 56-130 33-66 186-431 Total fg-fga 32-63 32-63 Total fg-fga 33-80	.600 .421 .431 .500 .432 pct .508 .508	fg-fga 1-3 5-27 4-26 2-13 25-109 3-Point fg-fga 3-9 3-Point fg-fga 8-27	.333 .185 .154 .154 .229 CA pet .333 .333 .333	ft-fta 3-4 14-43 32-62 19-37 89-195 POBIANC F-Throw ft-fta 14-25 14-25 COLEMAN, F-Throw ft-fta 21-35 21-35	pet .750 .326 .516 .514 .456 O, Bo s pct .560 .560 , Jorda s pct .600 .600 aVont	0 14 15 10 59 bby off 20 20 an	def 7 71 67 31 231 Rebo def 42 42 42 Rebo def	tot 7 85 82 41 290 unds tot 62 62 unds tot 56 56	1.2 2.4 2.4 2.4 2.4 2.4 4.8 4.8	15 117 98 50 370 pf 31 31 31	2 6 8 1 22 fo 2 2	13 109 103 58 358 ast 6 6	10 58 75 44 274 to 23 23 23	0 4 5 3 14 blk 8 8	4 31 40 24 126 stil 5 5	99 148 87 486 Scorin pts 81 81 Scorin pts 95	avg 1.7 2.8 4.4 5.1 4.0 mg avg 6.2 6.2 5.6 5.6
2009-10 2010-11 2011-12 2012-13 TOTAL Season 2012-13 TOTAL Season 2012-13 TOTAL	6-1 35-34 34-34 17-13 121-105 gp-gs 13-1 13-1 gp-gs 17-0	80/13.3 816/23.3 897/26.4 452/26.6 2922/24.1 min/avg 223/17.2 223/17.2 min/avg 316/18.6 316/18.6	fg-fga 3-5 40-95 56-130 33-66 186-431 Total fg-fga 32-63 32-63 Total fg-fga 33-80 33-80 Total fg-fga	.600 .421 .431 .500 .432 .508 .508 .508	fg-fga 1-3 5-27 4-26 2-13 25-109 3-Point fg-fga 3-9 3-Point fg-fga 8-27 8-27 3-Point fg-fga	.333 .185 .154 .154 .229 CA pct .333 .333 .333 CC pct .296 .296	ft-fta 3-4 14-43 32-62 19-37 89-195 POBIANC F-Throw ft-fta 14-25 14-25 COLEMAN, F-Throw ft-fta 21-35 21-35 DORITY, L F-Throw ft-fta	pct .750 .326 .516 .514 .456 .560 .560 .560 .560 .560 .600 .600 .8	0 14 15 10 59 off 20 20 an off 19 19	Rebo def 37 31 231 Rebo def 42 42 Rebo def 37 37	tot 7 85 82 41 290 unds tot 62 62 unds tot 56 56 unds tot	1.2 2.4 2.4 2.4 2.4 2.4 3.3 3.3 3.3	15 117 98 50 370 pf 31 31 31 28 28	2 6 8 1 22 fo 2 2	13 109 103 58 358 ast 6 6 6 8 8 8	10 58 75 44 274 to 23 23 23 to 19 19	0 4 5 3 14	4 31 40 24 126 stil 5 5	pts 10 99 148 87 486	1.7 2.8 4.4 5.1 4.0 mg avg 6.2 6.2 5.6 5.6
2009-10 2010-11 2011-12 2012-13 TOTAL Season 2012-13 TOTAL Season 2012-13 TOTAL	6-1 35-34 34-34 17-13 121-105 gp-gs 13-1 13-1 gp-gs 17-0 17-0	80/13.3 816/23.3 897/26.4 452/26.6 2922/24.1 min/avg 223/17.2 223/17.2 min/avg 316/18.6 316/18.6	fg-fga 3-5 40-95 56-130 33-66 186-431 Total fg-fga 32-63 32-63 Total fg-fga 33-80 33-80 Total	.600 .421 .431 .500 .432 .508 .508 .508	fg-fga 1-3 5-27 4-26 2-13 25-109 3-Point fg-fga 3-9 3-Point fg-fga 8-27 8-27	.333 .185 .154 .154 .229 CA pct .333 .333 .333	ft-fta 3-4 14-43 32-62 19-37 89-195 POBIANC F-Throw ft-fta 14-25 14-25 COLEMAN, F-Throw ft-fta 21-35 21-35 DORITY, L	pct .750 .326 .516 .514 .456 .560 .560 .560 .560 .560 .600 .600 .6	0 14 15 10 59 off 20 20 an off 19	Rebo def 37 31 231 Rebo def 42 42 Rebo def 37 37	tot 7 85 82 41 290 unds tot 62 62 unds tot 56 56	1.2 2.4 2.4 2.4 2.4 2.4 3.3 3.3 3.3	15 117 98 50 370 pf 31 31 31 28 28	2 6 8 1 22	13 109 103 58 358 ast 6 6 6	10 58 75 44 274 to 23 23 23 to 19	0 4 5 3 14 blk 8 8 blk 6 6 6	4 31 40 24 126	95 10 99 148 87 486 Scorin pts 81 81 Scorin pts 95 95 Scorin	1.7 2.8 4.4 5.1 4.0 mg avg 6.2 6.2 5.6 5.6

Individual Career History

					FERNANDEZ, Vashil															
			Total		3-Point F-Throws			Rebo									Scori	ng		
Season	gp-gs	min/avg	fg-fga	pct	fg-fga	pct	ft-fta	pct	off	def	tot	avg	pf	fo	ast	to	blk	stl	pts	avg
2012-13	15-0	141/9.4	6-12	.500	0-0	.000	4-13	.308	7	20	27	1.8	18	0	4	12	9	2	16	1.1
TOTAL	15-0	141/9.4	6-12	.500	0-0	.000	4-13	.308	7	20	27	1.8	18	0	4	12	9	2	16	1.1
							KENNEY	, Matt												
		1		1		1		1				1						1		
			Total		3-Point		F-Throws			Rebo									Scori	ng
Season	gp-gs	min/avg	fg-fga	pct	fg-fga	pct	ft-fta	pct	off	def	tot	avg	pf	fo	ast	to	blk	stl	pts	avg
2009-10	32-5	647/20.2	57-129	.442	23-66	.348	34-53	.642	16	58	74	2.3	63	0	73	34	15	30	171	5.3
2010-11	32-3	740/23.1	65-157	.414	8-50	.160	53-78	.679	20	104	124	3.9	60	1	77	51	5	35	191	6.0
2011-12	33-14	918/27.8	84-173	.486	21-67	.313	52-79	.658	21	128	149	4.5	69	1	81	67	27	35	241	7.3
2012-13	17-6	390/22.9	37-90	.411	16-49	.327	16-27	.593	5	39	44	2.6	25	1	51	34	4	9	106	6.2
TOTAL	114-28	2695/23.6	243-549	.443	68-232	.293	155-237	.654	62	329	391	3.4	217	3	282	186	51	109	709	6.2
							ROSSI,	Alex												
		1		1		1		1				1						1		
			Total		3-Point		F-Throws	S	Rebounds		ounds								Scori	ng
Season	gp-gs	min/avg	fg-fga	pct	fg-fga	pct	ft-fta	pct	off	def	tot	avg	pf	fo	ast	to	blk	stl	pts	avg
2012-13	9-0	46/5.1	7-10	.700	5-8	.625	0-0	.000	0	4	4	0.4	2	0	1	4	0	1	19	2.1
TOTAL	9-0	46/5.1	7-10	.700	5-8	.625	0-0	.000	0	4	4	0.4	2	0	1	4	0	1	19	2.1
						,	VΔN WI.IK	Kevii	<u> </u>											
	VAN WIJK, Kevin																			
			Total		3-Point		F-Throws	s		Rebo	unds								Scori	ng
Season	gp-gs	min/avg	fg-fga	pct	fg-fga	pct	ft-fta	pct	off	def	tot	avg	pf	fo	ast	to	blk	stl	pts	avg
2010-11	34-1	447/13.1	59-110	.536	0-5	.000	55-86	.640	36	42	78	2.3	68	1	15	42	13	22	173	5.1
2011-12	31-31	735/23.7	153-248	.617	0-1	.000	131-201	.652	54	107	161	5.2	95	5	19	73	22	18	437	14.1
2012-13	17-17	383/22.5	68-117	.581	0-1	.000	74-94	.787	35	56	91	5.4	57	6	10	36	7	13	210	12.4
TOTAL	82-49	1565/19.1	280-475	.589	0-7	.000	260-381	.682	125	205	330	4.0	220	12	44	151	42	53	820	10.0